#### RETAIL PRICE GUIDE

# THE WORLD BEHIND YOUR DRAPERIES





# THE WORLD BEHIND YOUR DRAPERIES



ON THE COVER AND ABOVE: The W Dubai Mina Seyahi is a luxury gateway for expats and locals seeking new discoveries and is always buzzing with energy, opportunity & great vibes. The hotel has iconic glass architecture towering over the city below, offering unobstructed views of the Arabian Gulf from each of the 318 elegantly designed guest rooms & suites. Featured in these rooms are Forest CS® and KS® tracks. Tracks have also been cleverly used as room dividers and to separate the closets. In the lobby and restaurants, you will find Forest motorized tracks paired with the Forest Shuttle® drapery motor. Guest rooms design by BLINK.



#### **TABLE OF CONTENTS**

| DRESDEN 1 1/8" Pole Sets  | TRACK SYSTEMS                                     | PORTO 1 3/16" Wrought Iron Pole Sets                    |
|---|---|---|
| CM Heavy Duty Ceiling Mount Track System         3-6         DRESDEN CORDED 1 1/8" Traversing         65-66           CCS Heavy Duty Corded Track System         7-8         DEVENTER DECO 1 1/8" Pole Sets         67-88           RTS Recessed Track System         9-10         DEVENTER DECO 1 1/8" Pole Sets         67-88           RTS Recessed Track System         11-12         FRANKFURT SQUARE RAIL Traversing         73-74           DSXL Design System XL         13-14         STUTTGART RECTANGLE RAIL Traversing         73-74           DSXL LED Design System XL with LED Lighting         13-14         DECORATIVE WOOD HARDWARE           BENDS/CURVES, BATONS<br>& WORKROOM         SEVILLE 1 3/8" Pole Sets         79-80           WORKROOM         SEVILLE 1 3/8" Pole Sets         81-82           BONDS/CURVES         17-18         CORDOBA 2" Traversing         85-86           WORKROOM Components         20         LONDON 1 3/8" & 13/4" Pole Sets         87-88           FES Forest Easyflex System         20         LONDON 1 3/8" & 13/4" Pole Sets         87-88           FES Forest Easyflex System System All Sys   |   |   |
| CCS Heavy Duty Corded Track System. 7-8 RTS Recessed Track System. 9-10 KS Light-Medium Duty Klick System. 9-10 KS Light-Medium Duty Klick System. 11-12 SD Eosign System. 11-12 DSXL Design System XL DSXL Design System XL DSXL Design System XL DSXL LED Design System XL DSXL LED Design System XL with LED Lighting. 13-14  DECORATIVE WOOD HARDWARE  BENDS/CURVES, BATONS & WORKROOM  SEVILLE 13/8" Pole Sets. 79-80 VALENCIA 13/4" Pole Sets. 83-84 BATONS. 19 CORDOBA 2" Pole Sets. 83-84 BATONS. 19 CORDOBA 2" Traversing. 89-96 WORKROOM Components. 20 LONDON 1 3/8" & 1 3/4" Pole Sets. 87-88 FES Forest Easyflex System. 20 LONDON 1 3/8" & 1 3/4" Pole Sets. 89-90  ROLLERS & ROMANS  DRAPERY MOTORIZATION  APOLLO Basic Roller Shades. 23-24 MERCURY Decorative Roller Shades. 20-00 System | CS Heavy Duty Track System                        |   |
| RTS Recessed Track System. 9-10 KS Light-Medium Duty Klick System. 11-12 DS Design System X. 11-12 DS Design System X. 11-12 DSL Design System XL 11-12 DSXL Design System XL with LED Lighting 13-14  DSXL LED Design System XL with LED Lighting 13-14  DSXL LED Design System XL with LED Lighting 13-14  DECORATIVE WOOD HARDWARE  BENDS/CURVES, BATONS & WORKROOM  SEVILLE 13/8" Pole Sets 7-9-80 VALENCIA 13/4" Pole Sets 81-82 CORDOBA 2" Pole Sets 81-82 CORDOBA 2" Traversing 8-5-86 PES Forest Easyflex System 20 LONDON 13/8" & 13/4" Pole Sets 8-8-88 ROMANS  PROLLERS & ROMANS  DRAPERY MOTORIZATION  APOLLO Basic Roller Shades. 23-24 MERCURY Decorative Roller Shades. 25-30 ATLANTIS Motorized Heavy Duty Roller Shades 31-32 FABRIC for Roller Shades - Quick Ship 33-34 RES Roman Blind System - Cord Control 55-36 RES Roman Blind System - Cord Control 55-36 RES Roman Blind System - Motorized. 37-38 RES ROMAN SHAPPENDIX  TAVIRA OUTDOOR Pole Sets. 47 TAVIRA OUTDOOR Pole Sets. 49-50 Ordering Instructions 118 RESON 13/16" Pole Sets. 53-54 Ripplefold Carrier Counts. 119-120 AVEIRO 13/16" Pole Sets. 55-56 Child Safety. 121   | CM Heavy Duty Ceiling Mount Track System          |   |
| RS Light-Medium Duty Klick System.  | CCS Heavy Duty Corded Track System                |   |
| DS Design System  | RTS Recessed Track System                         | DEVENTER CRS 1 1/8" Traversing 69-70                    |
| DSXL Design System XL   | KS Light-Medium Duty Klick System                 | FRANKFURT SQUARE RAIL Traversing                        |
| DECORATIVE WOOD HARDWARE  BENDS/CURVES, BATONS & WORKROOM  SEVILLE 1 3/8" Pole Sets   | DS Design System                                  | STUTTGART RECTANGLE RAIL Traversing                     |
| BENDS/CURVES, BATONS & WORKROOM  SEVILLE 1 3/8" Pole Sets   | DSXL Design System XL                             | HANOVER CONTEMPORARY Traversing                         |
| ### BENDS/CURVES, BATONS & WORKROOM  SEVILLE 1 3/8" Pole Sets   | DSXL LED Design System XL with LED Lighting 13-14 | DECORATIVE WOOD HARDWARE                                |
| \$ WORKROOM    SEVILLE 1 3/8" Pole Sets   | - DENIDO/CLIDVEC DATONIC                          | DECONVITVE WOOD IT MOVING                               |
| VALENCIA 1 3/4" Pole Sets   |   | CENTILE 4.2 (OIL D. L. C. L                             |
| ## BEND/CURVES  | & WORKROOM  |   |
| ### BATONS  |   |   |
| WORKROOM Components         20         LONDON 1 3/8" & 1 3/4" Pole Sets         87-88           FES Forest Easyflex System         20         LONDON 1 3/8" & 1 3/4" Traversing         89-90           ROLLERS & ROMANS           DRAPERY MOTORIZATION           DRAPERY MOTORIZATION           APOLLO Basic Roller Shades         23-24         SHUTTLE Motor Specifications         93-94           MERCURY Decorative Roller Shades         25-30         CONTROLS Roadmap         95-96           ATLANTIS Motorized Heavy Duty Roller Shades         31-32         FMS TRACK Motorized         97-98           FABRIC for Roller Shades - Quick Ship         33-34         RMS RECESSED Motorized         99-100           RBS Roman Blind System - Cord Control         35-36         DSXL LED Motorized Design System + LED Lighting         101-102           RBS Roman Blind System - Motorized         37-38         HANOVER CONTEMPORARY Motorized         103-104           RBS XL Roman Blind System XL         39-40         DRESDEN 1 1/8" Motorized         105-108           BCS Motorized Blind Contract System         41-42         DEVENTER MRS 1 1/8" Motorized         109-110           ENDEAVOR Make Your Own Romans         43-44         CORDOBA WOOD Motorized         111-112   |   |   |
| ### ROLLERS & ROMANS  ### ROLLERS & ROMANS  ### DRAPERY MOTORIZATION    DRAPERY MOTORIZATION  |   | _   |
| ## ROLLERS & ROMANS    DRAPERY MOTORIZATION   | WORKROOM Components                               |   |
| APOLLO Basic Roller Shades. 23-24  MERCURY Decorative Roller Shades. 25-30  ATLANTIS Motorized Heavy Duty Roller Shades 31-32  FABRIC for Roller Shades - Quick Ship 33-34  RMS RECESSED Motorized. 99-90  RBS Roman Blind System - Cord Control. 35-36  BCS Motorized Design System + LED Lighting 101-102  RBS Roman Blind System - Motorized. 37-38  HANOVER CONTEMPORARY Motorized 103-104  RBS XL Roman Blind System XL 39-40  BCS Motorized Blind Contract System 41-42  ENDEAVOR Make Your Own Romans. 43-44  DEVENTER MRS 1 1/8" Motorized. 111-112  LONDON WOOD Motorized. 111-114  DECORATIVE METAL HARDWARE  APPENDIX  TAVIRA OUTDOOR Pole Sets. 47  TAVIRA OUTDOOR Traversing Sets 48  Terms and Conditions 117  FARO SQUARE Pole Sets. 49-50  Ordering Instructions 118  GLASGOW ACRYLIC Pole Sets. 51-52  Returns, Warranty & Care. 118  LISBON 1 3/16" Pole Sets. 55-56  Child Safety. 121   | FES Forest Easyflex System                        | LONDON 1 3/8" & 1 3/4" Traversing                       |
| MERCURY Decorative Roller Shades         25-30         CONTROLS Roadmap         95-96           ATLANTIS Motorized Heavy Duty Roller Shades         31-32         FMS TRACK Motorized         97-98           FABRIC for Roller Shades - Quick Ship         33-34         RMS RECESSED Motorized         99-100           RBS Roman Blind System - Cord Control         35-36         DSXL LED Motorized Design System + LED Lighting         101-102           RBS Roman Blind System - Motorized         37-38         HANOVER CONTEMPORARY Motorized         103-104           RBS XL Roman Blind System XL         39-40         DRESDEN 1 1/8" Motorized         105-108           BCS Motorized Blind Contract System         41-42         DEVENTER MRS 1 1/8" Motorized         109-110           ENDEAVOR Make Your Own Romans         43-44         CORDOBA WOOD Motorized         111-112           LONDON WOOD Motorized         111-112         LONDON WOOD Motorized         113-114           APPENDIX           TAVIRA OUTDOOR Pole Sets         48         Terms and Conditions         117           FARO SQUARE Pole Sets         49-50         Ordering Instructions         118           GLASGOW ACRYLIC Pole Sets         51-52         Returns, Warranty & Care         118           LISBON 1 3/16" Pole Sets         53-54         Ripplefold   | ROLLERS & ROMANS                                  | DRAPERY MOTORIZATION                                    |
| ATLANTIS Motorized Heavy Duty Roller Shades 31-32 FMS TRACK Motorized 97-98 FABRIC for Roller Shades - Quick Ship 33-34 RMS RECESSED Motorized 99-100 RBS Roman Blind System - Cord Control 35-36 DSXL LED Motorized Design System + LED Lighting 101-102 RBS Roman Blind System - Motorized 37-38 HANOVER CONTEMPORARY Motorized 103-104 RBS XL Roman Blind System XL 39-40 DRESDEN 1 1/8" Motorized 105-108 BCS Motorized Blind Contract System 41-42 DEVENTER MRS 1 1/8" Motorized 109-110 ENDEAVOR Make Your Own Romans 43-44 CORDOBA WOOD Motorized 111-112 LONDON WOOD Motorized 1113-114  DECORATIVE METAL HARDWARE  TAVIRA OUTDOOR Pole Sets 48 Terms and Conditions 117 FARO SQUARE Pole Sets 49-50 Ordering Instructions 118 GLASGOW ACRYLIC Pole Sets 51-52 Returns, Warranty & Care 118 LISBON 1 3/16" Pole Sets 53-54 Ripplefold Carrier Counts 119-120 AVEIRO 1 3/16" Pole Sets 55-56 Child Safety. 121   | APOLLO Basic Roller Shades                        | SHUTTLE Motor Specifications                            |
| FABRIC for Roller Shades - Quick Ship       33-34       RMS RECESSED Motorized       99-100         RBS Roman Blind System - Cord Control       35-36       DSXL LED Motorized Design System + LED Lighting       101-102         RBS Roman Blind System - Motorized       37-38       HANOVER CONTEMPORARY Motorized       103-104         RBS XL Roman Blind System XL       39-40       DRESDEN 1 1/8" Motorized       105-108         BCS Motorized Blind Contract System       41-42       DEVENTER MRS 1 1/8" Motorized       109-110         ENDEAVOR Make Your Own Romans       43-44       CORDOBA WOOD Motorized       111-112         LONDON WOOD Motorized       1113-114         APPENDIX         TAVIRA OUTDOOR Pole Sets       48       Terms and Conditions       117         FARO SQUARE Pole Sets       49-50       Ordering Instructions       118         GLASGOW ACRYLIC Pole Sets       51-52       Returns, Warranty & Care       118         LISBON 1 3/16" Pole Sets       53-54       Ripplefold Carrier Counts       119-120         AVEIRO 1 3/16" Pole Sets       55-56       Child Safety       121   | MERCURY Decorative Roller Shades                  | CONTROLS Roadmap95-96                                   |
| RBS Roman Blind System - Cord Control.       35-36       DSXL LED Motorized Design System + LED Lighting       101-102         RBS Roman Blind System - Motorized.       37-38       HANOVER CONTEMPORARY Motorized       103-104         RBS XL Roman Blind System XL       39-40       DRESDEN 1 1/8" Motorized       105-108         BCS Motorized Blind Contract System       41-42       DEVENTER MRS 1 1/8" Motorized.       109-110         ENDEAVOR Make Your Own Romans       43-44       CORDOBA WOOD Motorized.       111-112         LONDON WOOD Motorized       113-114         APPENDIX         TAVIRA OUTDOOR Pole Sets.       48       Terms and Conditions       117         FARO SQUARE Pole Sets.       49-50       Ordering Instructions       118         GLASGOW ACRYLIC Pole Sets.       51-52       Returns, Warranty & Care.       118         LISBON 1 3/16" Pole Sets.       53-54       Ripplefold Carrier Counts       119-120         AVEIRO 1 3/16" Pole Sets.       55-56       Child Safety.       121   | ATLANTIS Motorized Heavy Duty Roller Shades 31-32 | FMS TRACK Motorized                                     |
| RBS Roman Blind System - Cord Control.       35-36       DSXL LED Motorized Design System + LED Lighting       101-102         RBS Roman Blind System - Motorized.       37-38       HANOVER CONTEMPORARY Motorized       103-104         RBS XL Roman Blind System XL       39-40       DRESDEN 1 1/8" Motorized       105-108         BCS Motorized Blind Contract System       41-42       DEVENTER MRS 1 1/8" Motorized       109-110         ENDEAVOR Make Your Own Romans       43-44       CORDOBA WOOD Motorized       111-112         LONDON WOOD Motorized       113-114         APPENDIX         TAVIRA OUTDOOR Pole Sets       48       Terms and Conditions       117         FARO SQUARE Pole Sets       49-50       Ordering Instructions       118         GLASGOW ACRYLIC Pole Sets       51-52       Returns, Warranty & Care       118         LISBON 1 3/16" Pole Sets       53-54       Ripplefold Carrier Counts       119-120         AVEIRO 1 3/16" Pole Sets       55-56       Child Safety       121  | FABRIC for Roller Shades - Quick Ship             | RMS RECESSED Motorized                                  |
| RBS XL Roman Blind System XL 39-40 DRESDEN 1 1/8" Motorized 105-108 BCS Motorized Blind Contract System 41-42 DEVENTER MRS 1 1/8" Motorized 109-110 ENDEAVOR Make Your Own Romans 43-44 CORDOBA WOOD Motorized 1111-112 LONDON WOOD Motorized 1113-114  DECORATIVE METAL HARDWARE  TAVIRA OUTDOOR Pole Sets 47  TAVIRA OUTDOOR Traversing Sets 48 Terms and Conditions 117 FARO SQUARE Pole Sets 49-50 Ordering Instructions 118 GLASGOW ACRYLIC Pole Sets 51-52 Returns, Warranty & Care 118 LISBON 1 3/16" Pole Sets 53-54 Ripplefold Carrier Counts 119-120 AVEIRO 1 3/16" Pole Sets 55-56 Child Safety 121  | RBS Roman Blind System - Cord Control             | DSXL LED Motorized Design System + LED Lighting 101-102 |
| RBS XL Roman Blind System XL       39-40       DRESDEN 1 1/8" Motorized       105-108         BCS Motorized Blind Contract System       41-42       DEVENTER MRS 1 1/8" Motorized       109-110         ENDEAVOR Make Your Own Romans       43-44       CORDOBA WOOD Motorized       111-112         LONDON WOOD Motorized       113-114         APPENDIX         TAVIRA OUTDOOR Pole Sets       47         TAVIRA OUTDOOR Traversing Sets       48       Terms and Conditions       117         FARO SQUARE Pole Sets       49-50       Ordering Instructions       118         GLASGOW ACRYLIC Pole Sets       51-52       Returns, Warranty & Care       118         LISBON 1 3/16" Pole Sets       53-54       Ripplefold Carrier Counts       119-120         AVEIRO 1 3/16" Pole Sets       55-56       Child Safety       121  | RBS Roman Blind System - Motorized                | HANOVER CONTEMPORARY Motorized 103-104                  |
| BCS Motorized Blind Contract System       41-42       DEVENTER MRS 1 1/8" Motorized.       109-110         ENDEAVOR Make Your Own Romans       43-44       CORDOBA WOOD Motorized       111-112         LONDON WOOD Motorized       113-114         APPENDIX         TAVIRA OUTDOOR Pole Sets       47         TAVIRA OUTDOOR Traversing Sets       48       Terms and Conditions       117         FARO SQUARE Pole Sets       49-50       Ordering Instructions       118         GLASGOW ACRYLIC Pole Sets       51-52       Returns, Warranty & Care       118         LISBON 1 3/16" Pole Sets       53-54       Ripplefold Carrier Counts       119-120         AVEIRO 1 3/16" Pole Sets       55-56       Child Safety       121   | •   | DRESDEN 1 1/8" Motorized                                |
| ENDEAVOR Make Your Own Romans       43-44       CORDOBA WOOD Motorized       .111-112         LONDON WOOD Motorized       .113-114         APPENDIX         TAVIRA OUTDOOR Pole Sets       .47         TAVIRA OUTDOOR Traversing Sets       .48       Terms and Conditions       .117         FARO SQUARE Pole Sets       .49-50       Ordering Instructions       .118         GLASGOW ACRYLIC Pole Sets       .51-52       Returns, Warranty & Care       .118         LISBON 1 3/16" Pole Sets       .53-54       Ripplefold Carrier Counts       .119-120         AVEIRO 1 3/16" Pole Sets       .55-56       Child Safety       .121   |   | DEVENTER MRS 1 1/8" Motorized 109-110                   |
| DECORATIVE METAL HARDWARE  APPENDIX  TAVIRA OUTDOOR Pole Sets. 47  TAVIRA OUTDOOR Traversing Sets 48  FARO SQUARE Pole Sets. 49-50  GLASGOW ACRYLIC Pole Sets. 51-52  LISBON 1 3/16" Pole Sets. 53-54  AVEIRO 1 3/16" Pole Sets. 55-56  Child Safety. 113-114  LISBON 1 3/16" Pole Sets. 51-52  Child Safety. 121   |   | CORDOBA WOOD Motorized                                  |
| APPENDIX         TAVIRA OUTDOOR Pole Sets.       .47         TAVIRA OUTDOOR Traversing Sets       .48       Terms and Conditions.       .117         FARO SQUARE Pole Sets.       .49-50       Ordering Instructions.       .118         GLASGOW ACRYLIC Pole Sets.       .51-52       Returns, Warranty & Care.       .118         LISBON 1 3/16" Pole Sets.       .53-54       Ripplefold Carrier Counts.       .119-120         AVEIRO 1 3/16" Pole Sets.       .55-56       Child Safety.       .121  |   | LONDON WOOD Motorized                                   |
| APPENDIX         TAVIRA OUTDOOR Pole Sets.       .47         TAVIRA OUTDOOR Traversing Sets       .48       Terms and Conditions.       .117         FARO SQUARE Pole Sets.       .49-50       Ordering Instructions.       .118         GLASGOW ACRYLIC Pole Sets.       .51-52       Returns, Warranty & Care.       .118         LISBON 1 3/16" Pole Sets.       .53-54       Ripplefold Carrier Counts.       .119-120         AVEIRO 1 3/16" Pole Sets.       .55-56       Child Safety.       .121  | DECORATIVE METAL HARDWARE                         |   |
| TAVIRA OUTDOOR Traversing Sets       .48       Terms and Conditions       .117         FARO SQUARE Pole Sets       .49-50       Ordering Instructions       .118         GLASGOW ACRYLIC Pole Sets       .51-52       Returns, Warranty & Care       .118         LISBON 1 3/16" Pole Sets       .53-54       Ripplefold Carrier Counts       .119-120         AVEIRO 1 3/16" Pole Sets       .55-56       Child Safety       .121  |   | APPENDIX  |
| FARO SQUARE Pole Sets.       49-50       Ordering Instructions       118         GLASGOW ACRYLIC Pole Sets       51-52       Returns, Warranty & Care.       118         LISBON 1 3/16" Pole Sets       53-54       Ripplefold Carrier Counts       119-120         AVEIRO 1 3/16" Pole Sets       55-56       Child Safety.       121  | TAVIRA OUTDOOR Pole Sets47                        |   |
| GLASGOW ACRYLIC Pole Sets       51-52       Returns, Warranty & Care.       118         LISBON 1 3/16" Pole Sets       53-54       Ripplefold Carrier Counts       119-120         AVEIRO 1 3/16" Pole Sets       55-56       Child Safety       121  | TAVIRA OUTDOOR Traversing Sets                    | Terms and Conditions                                    |
| LISBON 1 3/16" Pole Sets       .53-54       Ripplefold Carrier Counts       .119-120         AVEIRO 1 3/16" Pole Sets       .55-56       Child Safety       .121  | FARO SQUARE Pole Sets                             | Ordering Instructions                                   |
| AVEIRO 1 3/16" Pole Sets  | GLASGOW ACRYLIC Pole Sets                         | Returns, Warranty & Care118                             |
|   | LISBON 1 3/16" Pole Sets                          | Ripplefold Carrier Counts                               |
| PORTO 3/4" Wrought Iron Pole Sets   | AVEIDO 1 2/16" Polo Coto                          |   |
|   | AVEINO 1 3/10 POIE SELS                           | Child Safety121   |





Forest track systems are installed in more than 100 countries worldwide, in both residential and commercial projects. Features include a 10-year warranty, powder coated finish, easy installation, and ultra-quiet operation with our patented lubrication process.

THE
WORLD
BEHIND
YOUR
DRAPERIES











#### **CS®** CONTRACT SYSTEM **CM** CEILING MOUNT TRACK

- Heavy duty aluminum extrusion, powder coated, and lubricated with a patented process.
- Maximum weight is 6 lbs/ft.
- CS track can be bent and curved. An exact size template is required. See pages 17-18 for more information.
- Hand or baton draw, one or two way.
- Stackback: Ripplefold 6" per width, pinchpleat 7" per width, cubicle - 5" per width.

#### ASSEMBLED PRICING

Includes track, masters, pinchpleat or ripplefold carriers, brackets, and 36" white fiberglass baton (See all batons page 19). Freight is additional.

|                       | first 4 feet | ea. add'l foot |
|-----------------------|--------------|----------------|
| CS White              | \$159.27     | \$15.67        |
| CS Black, Brown, Grey | \$175.19     | \$17.23        |
| CM White Only         | \$138.53     | \$11.49        |

#### **BATON OPTIONS**

White fiberglass batons are available in 36", 48", 60", and 72" lengths. See all baton options, including the finishes below, on page 19.









Bronze



Grey

FOREST\*

| ۷۵ < |         |  |  | اح امر |            |  |  |
|------|---------|--|--|--------|------------|--|--|
| CM   |         | COMPONENT  | PRICE                                      | CS     |            | COMPONENT  | PRICE                                      |
| •    | 2/4"    | CS Contract System Track<br>51012-25 white 12'<br>51014-25 white 14'<br>51016-25 white 16'<br>51020-25 white 20'   | \$4.68/ft.<br>20 tracks<br>/bundle         | •      |            | 3901-25<br>59 black, 65 brown,<br>90 grey +10%<br>Ceiling Splice/Bracket   | \$2.65 ea. 16<br>\$2.20 ea.<br>/box of 50  |
|      | <3/4"→> | 51016-59 black 16'<br>51020-59 black 20'<br>51016-65 brown 16'<br>51016-90 grey 16'                                | \$5.15/ft.<br>20 tracks<br>/bundle         | •      |            | 3003-25<br>59 black, 65 brown,<br>90 grey +10%<br>Heavy Duty Ceiling Bracket<br>w/ Smart Klick                                     | \$2.65 ea. 15<br>\$2.19 ea.<br>/box of 100 |
| •    | 1 3/8"  | CM Ceiling Mount Track<br>51212-25 white 12'   | \$5.78/ft.<br>20 tracks/                   |        |            | W/ SHALL KIICK   |  |
|      | 3/4"    | 51214-25 white 14'<br>51216-25 white 16'<br>Holes every 16"  | bundle                                     | •      | Qa         | 30031-25<br>59 black, 65 brown,<br>90 grey +10%<br>Ceiling Bracket Cover   | \$1.10 ea. 16<br>\$0.92 ea.<br>/box of 100 |
| •    |         | <b>3906-25 59</b> black, <b>65</b> brown,  | \$20.37 ea.<br>10/box                      |        |            | use with 3003-XX   |  |
|      |         | 90 grey +10%<br>Track Connector  |  | •      |            | 53202-25   | \$6.34 ea. 🎢                               |
| •    |         | <b>55090-25</b><br>90° Pre-Bent CS Corners<br>24" x 24"  | \$267.38/box<br>12/box                     |        | 1 1/2 "    | 59 black, 65 brown,<br>90 grey +10%<br>3" Smart Klick Wall Bracket<br>w/ wide base, adjusts 3-4.5"                                 | \$5.28 ea.<br>/box of 100                  |
| • •  |         | 52304-25<br>59 black, 65 brown,<br>90 grey +10%<br>End Cap - Short<br>reduces light gap                            | \$3.92 ea. 🎬<br>\$3.26 ea.<br>/box of 400  | •      | 7<br>2"    | 53206-25<br>59 black, 65 brown,<br>90 grey +10%<br>6" Smart Klick Double Wall<br>Bracket w/ wide base<br>adjusts 2.5"-4" & 6"-7.5" | \$11.16 ea. 19 \$9.30 ea. /box of 50       |
| • •  |         | 52301-25<br>59 black, 65 brown,<br>90 grey +10%<br>End Cap w/ Economy Slide<br>Add 2004-25 w/ Ripplefold           | \$1.57 ea. 😭<br>\$1.30 ea.<br>/box of 400  | •      | 7<br>2 ½ " | 3280-25<br>59 black, 65 brown,<br>90 grey +10%<br>3" Wall Bracket, heavy duty<br>projection 2 1/2"                                 | \$14.58 ea. 19 \$12.15 ea. /box of 20      |
| • •  |         | 52302-25 Right Return<br>52303-25 Left Return<br>End Cap w/ Return Plate,<br>Snap for pinch pleat or<br>Ripplefold | \$2.72 ea. 16<br>\$2.27 ea.<br>/box of 100 | •      | 2 1/2 "    | 3281-25<br>59 black, 65 brown,<br>90 grey +10%<br>6" Double Wall Bracket,<br>heavy duty<br>projection 1 1/2", 5 1/2"               | \$20.90 ea. 🍟<br>\$17.41 ea.<br>/box of 15 |
| •    |         | 9100-00<br>Channel Protector   | \$17.72 ea.                                |        |            |  |  |
| •    |         | 3001-25<br>59 black 90 grey +10%<br>Regular Duty Ceiling Bracket   | \$1.56 ea. 16 \$1.28 ea. 16 /box of 100    | •      |            | 32801-25<br>59 black, 90 grey +10%<br>Wall Bracket Cover<br>use with 3280 & 3281   | \$3.76 ea. 16                              |

👸 BREAK PACK PRICING 👸 - Prices with this designation indicate a 20% up charge for broken pack quantities.

<sup>•</sup> Standard item in assembled sets.

CS | CM | CCS | RTS | KS | DS | DSXL | DSXL LED

| CS  |   | COMPONENT  | PRICE   | S | CM                                   |   | COMPONENT   | PRICE                                 |
|-----|---|--|---|---|--------------------------------------|---|---|---------------------------------------|
| • • |   | Wheeled Connected Snap Carrier with pendant, in plastic sleeve <b>2107-25, 59</b> black 60% fullness, 2 5/8" OC    | \$1.83 ea. 152 ea. /roll of 500                                   | • | •                                    |   | <b>52108-25</b><br>Stop Carrier<br>prevents slide back  | \$2.65 ea. 16 \$2.20 ea. /box of 100  |
|     | 7/ <sub>8</sub> "   | 2106-25, 59 black<br>65 brown, 90 grey<br>80% fullness, 2 3/8" OC<br>2105-25, 59 black<br>100% fullness, 2 1/8" OC | Colors other<br>than white<br>+10%                                |   |                                      |   | <b>52003-25 59</b> black, <b>65</b> brown + 10% Economy Slide   | \$0.35 ea. 16 \$0.29 ea. /box of 2000 |
|     |   | <b>2108-25, 59</b> black<br>120% fullness, 1 7/8" OC   |   | • | •                                    | 8   | <b>52100-25 59</b> black, <b>65</b> brown, <b>90</b> grey + 10%   | \$2.24 ea. 16                         |
| • • |   | Wheeled Connected Snap Carrier with pendant, on plastic strip 2207-25 60% fullness, 2 5/8" OC 2206-25, 59, 65, 90  | \$2.37 ea. \$\frac{1}{2}\$\$1.98 ea. \$\frac{1}{2}\$\$/box of 500 |   |                                      | 1 3/e"<br>                                  | Ball Bearing Carrier w/ Stainless Hook slim line - use w/ grommets  | Colors other<br>than white<br>+10%    |
|     | 80% fullness, 2 3/8" OC than white +10%   | •  | •   |   | <b>52005-25</b> Button Slide Carrier | \$0.28 ea. **<br>\$0.24 ea.<br>/box of 1000 |   |                                       |
|     |   | 120% fullness, 1 7/8" OC 2007-25   | to 25   | • | •                                    |   | <b>52105-25</b> Button Slide Carrier w/ Hook  | \$0.87 ea. 16                         |
|     | 7/8"<br>1   | 59 black + 10%<br>Pendant for Snap Tape Carrier  | \$0.26 ea. 16<br>\$0.22 ea.<br>/bag of 500                        | • | •                                    |   | 52502-25 Overlap R<br>52504-25 Underlap L   | \$8.80 ea. 🗡<br>\$7.34 ea.            |
| • • | 3/4"<br>1   | 2008-25<br>59 black, 65 brown,<br>90 grey + 10%<br>Short Pendant for Snap Tape<br>Carrier                          | \$0.24 ea. 16 \$0.21 ea. /bag of 500                              |   |                                      |   | 59 black + 10%<br>Standard Multi-Functional<br>Master<br>Use stiffener w/ exposed baton<br>or hooks w/ hidden baton                 | /box of 100                           |
| • • | 350   | 2004-25<br>59 black, 65 brown,<br>90 grey + 10%<br>Snap Carrier for accordiafold                                   | \$0.67 ea. 16 \$0.57 ea. /bag of 500                              | • | •                                    | H11/2 <sup>21</sup>                         | 52502-25A Overlap R<br>52504-25A Underlap L<br>59A black + 10%<br>Standard Multi-Functional<br>Master w/ snaps and baton<br>adaptor | \$10.66 ea. 16 \$8.89 ea. /box of 100 |
| • • | (Corporation of the corporation | 52002-25<br>59 black, 65 brown,<br>90 grey + 10%<br>Slim Line Ball Bearing Carrier                                 | \$0.82 ea. 16<br>\$0.67 ea.<br>/box of 1000                       | • | •                                    |   | 52502-25B Overlap R   | \$8.80 ea. 🎁                          |
| • • |   | 52008-25<br>59 black, 65 brown + 10%<br>Slim Line Klick Carrier<br>draperies hang to conceal track                 | \$1.31 ea. 19 \$1.08 ea. /box of 250                              |   |                                      |   | <b>52504-25B</b> Underlap L<br>Standard Multi-Functional<br>w/ baton adaptor for stiffener.<br>Stainless steel for outdoor use.     | \$7.34 ea.<br>/box of 50              |

🔭 BREAK PACK PRICING 😁 - Prices with this designation indicate a 20% up charge for broken pack quantities.

<sup>•</sup> Standard item in assembled sets.



| CM  |   | COMPONENT   | PRICE   | S | CM |                | COMPONENT  | PRICE  |
|-----|---|---|---|---|----|----------------|--|--|
| • • | Doc   Doc | 52508-25 Overlap R<br>52509-25 Underlap L<br>59 black, 65 brown + 10%<br>Swivel Foot Multi-Functional<br>Master for bends and curves                  | \$15.51 ea. 16<br>\$12.95 ea.<br>/box of 100  | • | •  | 23/8"<br>23/8" | <b>52601-25A</b> Overlap R<br><b>52603-25A</b> Underlap L<br>Extended Spacing Master<br>w/ snaps and adaptor | \$7.31 ea. 😭<br>\$5.94 ea.<br>/box of 100                    |
| • • |   | 52508-25A Overlap R<br>52509-25A Underlap L<br>59 black, 65 brown + 10%<br>Swivel Foot Multi-Functional<br>Master w/ snaps                            | \$18.39 ea. 🈭<br>\$15.33 ea.<br>/box of 100   | • | •  | 60 · 0 4.0     | 2552-25<br>6" Extension Arm for master<br>Use w/ two one-way draws   | \$14.42 ea. 1 12.03 ea. /box of 50                           |
| • • | нияч  | <b>52501-25</b> Overlap R<br><b>52503-25</b> Underlap L<br>Stiffener Master   | \$8.80 ea. \(\frac{1}{2}\) \$7.34 ea. \(\frac{1}{2}\) \(\frac{1}2\) \(\frac{1}2\) \(\frac{1}2\) | • | •  |                | 2551-25<br>Small Extension Arm   | \$5.24 ea. 16<br>\$4.35 ea.<br>/box of 50                    |
| • • | entra :   | <b>52401-25</b> Overlap R<br><b>52403-25</b> Underlap L<br>Stiffener Master   | \$10.79 ea. <table-cell></table-cell>   | • | •  | 6              | 2305-25<br>59 black, 65 brown,<br>90 grey + 10%<br>Twist On End Stop   | \$2.65 ea. 16<br>\$2.20 ea.<br>/box of 100                   |
| • • |   | w/ snaps and adaptor  52410-25 Butt R   | /box of 50  | • | •  |                | 2308-25<br>Return Plate<br>reversible, 2 1/2" return   | \$9.98 ea. 16<br>\$8.33 ea.<br>/box of 100                   |
|     |   | 52409-25 Butt K 52409-25 Butt L 59 black + 10% Standard Butt Master w/ snaps and for baton use  | \$21.38 ea. 😭<br>\$17.80 ea.<br>/box of 50  | • | •  |                | <b>52307-90</b><br>End Lock  | \$1.18 ea. \$0.98 ea. /box of 100                            |
| • • |   | 52411-25A Butt R<br>52412-25A Butt L<br>59A black, 65A brown,<br>90A grey + 10%<br>Wheeled Butt Master<br>w/snap adaptor<br>Designed for hidden baton | \$37.74 ea. 19<br>\$31.44 ea.<br>/box of 50   | • | •  |                | 54110-25<br>36" Fiberglass Baton<br>w/ snap  | \$9.26 ea. *** \$7.72 ea. /box of 100 See all batons page 19 |

📸 BREAK PACK PRICING 📸 - Prices with this designation indicate a 20% up charge for broken pack quantities.

• Standard item in assembled sets.





Scan for more information on the FOREST CCS Contract Cord System



#### **CCS®** CONTRACT CORD SYSTEM

- Aluminum extrusion, powder coated and lubricated with a patented process.
- Maximum weight is 50 lbs per system.
- Bendable CCS Track can be bent and curved. An exact size template is required. See pages 17-18 for more information.
- Cord draw, one or two way.
- Stackback: Ripplefold 6" per width, pinchpleat 7" per width, accordiafold 5" per width.
- All Forest corded products include a child safety tension device and warning label.

#### ASSEMBLED PRICING

Includes track, masters, pinchpleat or ripplefold carriers, brackets, cord, tension pulley, child safety device. Freight is additional.

| CCS CONTRACT SYSTEM | first 4 feet | ea. add'l foot |
|---------------------|--------------|----------------|
| White               | \$245.41     | \$20.93        |
| Brown, Grey         | \$269.95     | \$23.02        |

| SOO | COMPONENT  | PRICE                                  | SOO |   | COMPONENT   | PRICE                                   |
|-----|--|--|-----|---|---|---|
| •   | CCS Contract Cord Track<br>20 tracks/bundle<br>51116-25 white 16'<br>51116-65 brown 16'<br>51116-90 grey 16' | \$6.08/ft.<br>\$6.69/ft.<br>\$6.69/ft. | •   |   | <b>52801-25A</b> Right<br><b>52801-25B</b> Left<br>End Pulley w/ Snap<br>2 1/4 Reversible, for Ripplefold                 | \$14.70 ea. \$12.24 ea. /box 25         |
| •   | 3906-25<br>59 black, 65 brown,<br>90 grey +10%<br>Track Connector  | \$20.37 ea.<br>10/box                  | •   |   | 52803-25<br>65 brown, 90 grey +10%<br>Small End Pulley<br>1 1/2" Reversible,<br>use with Butt Masters<br>and one-way draw | \$13.51 ea. 🏋<br>\$11.26 ea.<br>/box 25 |
| •   | 52801-25<br>65 brown, 90 grey +10%<br>End Pulley, 2 1/4" Reversible<br>Use on right or left                  | \$13.51 ea. 16 \$11.26 ea. /box 25     | •   | 8 | 3001-25<br>59 black, 65 brown,<br>90 grey +10%<br>Regular Duty Ceiling Bracket  | \$1.56 ea. \$1.28 ea. /box of 100       |

FOREST\*

#### TRACKS SYSTEMS

CS | CM | CCS | RTS | KS | DS | DSXI | DSXI IED

| SOO |           | COMPONENT  | PRICE  | CCS |                   | COMPONENT  | PRICE  |
|-----|-----------|--|--|-----|-------------------|--|--|
| •   |           | 3003-25<br>59 black, 65 brown,<br>90 grey +10%<br>Heavy Duty Ceiling Bracket<br>w/ Smart Klick   | \$2.65 ea. 19 \$2.19 ea. /box of 100               | •   |                   | 52008-25<br>59 black, 65 brown +10%<br>Slim Line Klick Carrier<br>draperies hang to conceal track      | \$1.31 ea. 19 \$1.08 ea. /box of 250         |
| •   |           | 30031-25<br>59 black, 65 brown,<br>90 grey +10%<br>Ceiling Bracket Cover<br>use with 3003-XX   | \$1.10 ea. \$6.92 ea. /box of 100                  | •   |                   | <b>52004-25</b><br>Low Profile Ball Bearing  | \$1.84 ea. 169<br>\$1.51 ea.<br>/box of 1000 |
| •   | 1 1/2 " L | 53202-25<br>59 black, 65 brown,<br>90 grey +10%<br>3" Smart Klick Wall Bracket<br>w/ wide base, adjusts 3-4.5"   | \$6.34 ea. 🌱<br>\$5.28 ea.<br>/box of 100          | •   |                   | 52508-25 Overlap R<br>52509-25 Underlap L<br>59 black, 65 brown +10%                                   | \$15.51 ea. 🌱<br>\$12.95 ea.<br>/box of 100  |
| •   | T 22"     | 53206-25<br>59 black, 65 brown,<br>90 grey +10%<br>6" Smart Klick Double Wall  | \$11.16 ea. 🎦<br>\$9.30 ea.<br>/box of 50          | •   | F-11/2"4          | Swivel Foot Multi-Functional<br>Master for bends and curves<br>52508-25A Overlap R                     |  |
| •   | T 216     | Bracket w/ wide base<br>adjusts 2.5"-4" & 6"-7.5"<br>3280-25<br>59 black, 65 brown,<br>90 grey +10%  | \$14.58 ea. 19 \$12.15 ea. /box of 20              |     | 0 0 005<br>11/2 4 | 52509-25A Underlap L<br>59 black, 65 brown +10%<br>Swivel Foot Multi-Functional<br>Master w/ snaps     | \$18.39 ea. 16 \$15.33 ea. 16 // 100 // 100  |
| •   |           | 3" Wall Bracket, heavy duty projection 2 1/2"  3281-25 59 black, 65 brown, 90 grey +10%  | \$20.90 ea. 16 \$17.41 ea. /box of 15              | •   |                   | 52410-25 Butt R<br>52409-25 Butt L<br>59 black + 10%<br>Standard Butt Master<br>w/ snaps for baton use | \$21.38 ea. 169<br>\$17.80 ea.<br>/box of 50 |
| •   | 2 1/2 "   | 6" Double Wall Bracket,<br>heavy duty<br>projection 1 1/2", 5 1/2"   | \$3.76 ea. 🎮                                       | •   |                   | 52510-25<br>59 black, 65 brown,<br>90 grey +10%  | \$2.86 ea. 19 \$2.38 ea. /box of 100         |
|     |           | <b>32801-25 59</b> black, <b>90</b> grey +10% Wall Bracket Cover use with 3280 & 3281  | \$3.13 ea.<br>/box of 50                           | •   |                   | Cord Connector   | \$2.45 hd \$4                                |
| •   |           | Two Piece Connected Snap<br>Carrier w/ Square Base, in plastic<br>sleeve. Use 1 1/4" snap tape<br>2114-25, 59 black<br>60% fullness, 2 5/8" OC                       | \$1.47 ea. 19 \$1.23 ea. /roll of 500 Colors other |     | Ī                 | 3.2mm Cord<br>333.34 yds./roll   | \$2.46/yd. 😭<br>\$820.28/roll                |
|     |           | 2111-25, 59 black, 65 brown,<br>90 grey<br>80% fullness, 2 3/8" OC<br>2112-25, 59 black<br>100% fullness, 2 1/8" OC<br>2115-25, 59 black<br>120% fullness, 1 7/8" OC | than white<br>+10%                                 | •   |                   | <b>49501-00</b> Tension Device For child safety  | \$10.32 ea. 16<br>\$8.59 ea.<br>/box of 250  |

👸 BREAK PACK PRICING 👸 - Prices with this designation indicate a 20% up charge for broken pack quantities.

• Standard item in assembled sets.







#### **RTS** RECESSED TRACK SYSTEM

- Heavy duty aluminum extrusion, white, powder coated and lubricated with a patented process.
- Maximum weight is 8 lbs/ft.
- Splicing available. Please call sales for more information.



- Hand or baton draw, one or two way.
- Stackback: Ripplefold 6" per width, pinchpleat 7" per width, cubicle - 5" per width.

#### ASSEMBLED PRICING

Includes track, masters, pinchpleat or ripplefold carriers, recess profile, fixing strip, wedge, and 36" white fiberglass baton (See all batons page 19). Freight is additional.

| RTS RECESSED TRACK | first 4 feet | ea. add'l foot |
|--------------------|--------------|----------------|
| White              | \$261.96     | \$34.33        |

#### **BATON OPTIONS**

White fiberglass batons are available in 36", 48", 60", and 72" lengths. See all baton options, including the finishes below, on page 19.



25 White







Bronze

90 Grey

FOREST°

| RTS |                      | COMPONENT   | PRICE  | RTS |                                       | COMPONENT   | PRICE                                       |
|-----|----------------------|---|--|-----|---------------------------------------|---|---|
| •   | 1 3/16"              | 51623-25<br>RTS Track<br>white<br>19' x 10 tracks/bundle<br>bundle = 190'   | \$14.86/ft.  | •   |                                       | <b>52008-25</b> Slim Line Klick Carrier Allows drapery to hang and conceal track                  | \$1.31 ea. 😭<br>\$1.08 ea.<br>/box of 250   |
| •   | 1 9/16 "<br>T 5/16 " | 51723-25<br>Recess Profile, 23'<br>Order same length as track   | \$19.66/ft.  | •   |                                       | <b>52009-25</b> Ball Bearing Carrier  | \$1.84 ea. (*)<br>\$1.51 ea.<br>/box of 250 |
| •   |                      | 51724-25<br>Recess Profile Fixing Strip,<br>23'<br>Order 6" shorter than<br>track   | \$4.13/ft.   | •   |                                       | <b>52508-25</b> Overlap R<br><b>52509-25</b> Underlap L<br>Swivel Foot<br>Multi-Functional Master | \$15.51 ea. 🍟<br>\$12.95 ea.<br>/box of 100 |
| •   |                      | <b>53914-25</b> Recess Profile Wedge Order 1 per track  | \$5.80 ea. 😭<br>\$4.81 ea.<br>/box of 10   | •   | H1/2"4                                | <b>52508-25A</b> Overlap R<br><b>52509-25A</b> Underlap L   | \$18.39 ea. 🏲                               |
| •   |                      | <b>3801-25</b><br>RTS End Cap   | \$7.67 ea. 16<br>\$6.39 ea.<br>/box of 200   |     | 0 0 0 0 0 0 0 0 0 0 0 0 0 0 0 0 0 0 0 | Swivel Foot<br>Multi-Functional Master<br>w/ snaps  | \$15.33 ea.<br>/box of 100                  |
| •   |                      | Two Piece Connected Snap Carrier w/ Square Base, in plastic sleeve. Use 1 1/4" snap tape 2114-25, 59 black 60% fullness, 2 5/8" OC 2111-25, 65 brown, 90 grey | \$1.47 ea. 11.23 | •   |                                       | 52410-25 Butt R<br>52409-25 Butt L<br>Standard Butt Master<br>w/ 3 snaps<br>for baton use         | \$21.38 ea. 16<br>\$17.80 ea.<br>/box of 50 |
|     | <b>(5)</b>           | 80% fullness, 2 3/8" OC<br>2112-25, 59 black<br>100% fullness, 2 1/8" OC<br>2115-25, 59 black<br>120% fullness, 1 7/8" OC                                     |  | •   |                                       | <b>54110-25</b><br>36" Fiberglass Baton<br>w/ snap  | \$9.26 ea. 19                               |

🗡 BREAK PACK PRICING 👸 - Prices with this designation indicate a 20% up charge for broken pack quantities.

• Standard item in assembled sets.





Scan for more information on the FOREST Track Systems





# KS® KLICK SYSTEM DS® DESIGN SYSTEM

- Aluminum extrusion, powder coated and lubricated with a patented process.
- Maximum weight is 3 lbs/ft.
- Bendable KS & DS tracks can be bent and curved. An exact size template is required.
   See pages 17-18 for more information.
- Hand or baton draw, one or two way.
- Stackback per width: ripplefold 6", pinchpleat 7", cubicle 5", accordiafold 5".

#### ASSEMBLED PRICING

Includes track, masters, pinchpleat or ripplefold carriers, brackets, and 36" white fiberglass baton (See all batons page 19). Freight is additional.

|                             | first 4 feet | ea. add'l foot |
|-----------------------------|--------------|----------------|
| KS Track White              | \$137.31     | \$15.95        |
| KS Track Black, Brown, Grey | \$151.04     | \$17.55        |
| DS Track White              | \$191.12     | \$18.80        |
| DS Track Graphite           | \$210.23     | \$20.68        |

#### **BATON OPTIONS**

White fiberglass batons are available in 36", 48", 60", and 72" lengths. See all baton options, including the finishes below, on page 19.









| KS  |       | COMPONENT   | PRICE  | KS | DS | COMPONENT  | PRICE  |
|-----|-------|---|--|----|----|--|--|
| •   | 1/2"  | KS Klick System Track<br>1013-25 white 13' 1"<br>1016-25 white 16' 4"<br>1019-25 white 19' 8" | \$4.82/ft.<br>20 tracks<br>/bundle                                 | •  |    | 2309-25S<br>59S black, 90S grey<br>KS End Cap Short<br>reduces light gap | \$1.50 ea. 16<br>\$1.24 ea. /box 100<br>Colors + 10% |
|     | 3/4"— | 1016-59 black 16' 4"<br>1016-65 brown 16' 4"<br>1016-90 grey 16' 4"                           | \$5.22/ft.<br>20 tracks<br>/bundle                                 |    | •  | 2310-25<br>89 graphite<br>DS End Cap w/ screw                            | \$2.53 ea. 16<br>\$2.12 ea. /box 10<br>Colors + 10%  |
| •   | 7/16  | DS Design System Track<br>1116-25 white 16' 4"<br>89 graphite +10%                            | \$7.45/ft.<br>20 tracks<br>/bundle                                 | •  | •  | 9100-00<br>Channel Protector   | \$17.72 ea.  |
| • • | -     | 3905-25<br>59 black, 65 brown,<br>90 grey +10%<br>Track Connector, key 3904-00                | \$12.05 ea. 1995 \$10.05 ea. 1995 // 10.05 box 50                  | •  | •  | 3001-25<br>59 black, 65 brown, 90 grey<br>Regular Duty Ceiling Bracket   | \$1.56 ea. 16<br>\$1.28 ea. /box 100<br>Colors +10%  |
| •   |       | 2309-25<br>59 black, 65 brown,<br>90 grey +10%<br>KS End Cap Multifunctional                  | \$1.50 ea. 1997 \$1.24 ea. 1997 // 1997 1997 1997 1997 1997 1997 1 | •  | •  | 3901-25<br>59 black, 65 brown, 90 grey<br>Ceiling Splice/Bracket         | \$2.65 ea. 16<br>\$2.20 ea. /box 50<br>Colors +10%   |

FOREST\*

# TRACKS SYSTEMS CS | CM | CCS | RTS | KS | DS | DSXL | DSXL LED

| 00 | , , | CIVI 1 CC3 1 IVI3 |   |  |
|----|-----|-------------------|---|--|
| KS | DS  |                   | COMPONENT   | PRICE  |
| •  | •   |                   | 3003-25<br>59 black, 65 brown,<br>90 grey +10%<br>Heavy Duty Ceiling Bracket<br>w/ Smart Klick  | \$2.65 ea. 🈭<br>\$2.19 ea.<br>/box of 100                          |
| •  | •   | <b>€</b> ®        | 30031-25<br>59 black, 65 brown,<br>90 grey +10%<br>Ceiling Bracket Cover<br>use with 3003-XX  | \$1.10 ea. 16 \$0.92 ea. /box of 100                               |
| •  | •   | 11/2"             | 53202-25<br>59 black, 65 brown,<br>90 grey +10%<br>3" Smart Klick Wall Bracket<br>w/ wide base, adjusts 3-4.5"  | \$6.34 ea. 15 \$5.28 ea. /box of 100                               |
| •  | •   | 7<br>2"<br>1      | 53206-25<br>59 black, 65 brown,<br>90 grey +10%<br>6" Smart Klick Double Wall<br>Bracket w/ wide base<br>adjusts 2.5"-4" & 6"-7.5"  | \$11.16 ea. 199.30 ea. 199.30 ea. 199.30 // box of 50              |
| •  |     | 2 1/2 "           | 3280-25<br>59 black, 65 brown,<br>90 grey +10%<br>3" Wall Bracket, heavy duty<br>projection 2 1/2"  | \$14.58 ea. 16<br>\$12.51 ea.<br>/box of 20                        |
| •  |     | 2 1/2 "           | <b>3281-25 59</b> black, <b>65</b> brown, <b>90</b> grey +10% 6" Double Wall Bracket, heavy duty projection 1 1/2", 5 1/2"  | \$20.90 ea. 16 \$17.41 ea. /box of 15                              |
| •  | •   | Ē                 | <b>32801-25 59</b> black, <b>90</b> grey +10% Wall Bracket Cover use with 3280 & 3281   | \$3.76 ea. 16  |
| •  | •   |                   | 2001-25<br>59 black, 65 brown,<br>90 grey +10%<br>Klick Carrier, for pinch pleat  | \$0.67 ea. 16 \$0.57 ea. /box of 500                               |
| •  | •   | ð                 | <b>2002-25 59</b> black, <b>65</b> brown, <b>90</b> grey +10% Shirrtape Carrier   | \$0.65 ea. 16 \$0.54 ea. 16 /box of 500                            |
| •  | •   | Ī                 | 2004-25<br>59 black +10%<br>Snap Carrier, for accordiafold  | \$0.67 ea. 10 \$0.57 ea. 10 /box of 500                            |
| •  | •   |                   | Two Piece Connected Snap<br>Carrier w/ Square Base, in plastic<br>sleeve. Use 1 1/4" snap tape<br>2114-25, 59 black<br>60% fullness, 2 5/8" OC<br>2111-25, 65 brown, 90 grey<br>80% fullness, 2 3/8" OC<br>2112-25, 59 black<br>100% fullness, 2 1/8" OC<br>2115-25, 59 black | \$1.47 ea. 19 \$1.23 ea. /roll of 500 Colors other than white +10% |

120% fullness, 1 7/8" OC

| 3 |                   | COMPONENT                                       | PRICE                    |
|---|-------------------|---|--------------------------|
|   | 9                 | 52003-25  | \$0.35 ea. [             |
|   | 2                 | <b>65</b> brown +10%                            | \$0.29 ea.               |
|   |                   | Economy Slide                                   | /box of 20               |
| ľ |                   | 52004-25  | \$1.84 ea.               |
|   | 92Y               | Low Profile                                     | \$1.51 ea.               |
|   | 8                 | Ball Bearing Carrier                            | /box of 10               |
| , | 1 3/4" from       | 2201-25   | \$1.78 ea. [             |
|   | top of track      | 59 black +10%                                   | \$1.47 ea.               |
|   | 1 1/8 " to bottom | Klick Carrier w/ Stainless Hook                 | /box of 10               |
|   | of J hook.        | Use with grommets                               |                          |
|   |                   | 52005-25  | \$0.28 ea.               |
|   |                   | Button Slide Carrier                            | \$0.24 ea.               |
|   | 0 0               |   | /box of 10               |
|   |                   | 52105-25  | \$0.87 ea.               |
| 1 | <b>平</b> ,        | Button Slide Carrier w/ Hook                    | \$0.73 ea.               |
|   |                   |   | /bag of 50               |
|   |                   | <b>2525-25</b> Overlap R                        | \$15.46 ea.              |
|   |                   | <b>2526-25</b> Underlap L                       | \$12.86 ea.              |
|   | 9                 | 65 brown +10%                                   | /box of 25               |
|   | B111              | Pinchpleat Master<br>2527-25 Overlap L          |                          |
|   | 53.37             | <b>2528-25</b> Underlap R                       |                          |
| ľ |                   | <b>B8809-23-00</b> Overlap R                    | \$15.46 ea.              |
|   | ,                 | <b>B8809-24-00</b> Underlap L                   | \$12.86 ea.              |
|   |                   | <b>59</b> black +10%                            | /box of 25               |
|   |                   | Plastic Snap Master                             |                          |
|   | December 19       | <b>52410-25</b> Butt R                          | \$21.38 ea.              |
| 1 | - 12 - 3          | <b>52409-25</b> Butt L                          | \$17.80 ea.              |
|   | 70.00             | 59 black +10%                                   | /box of 50               |
|   | 200               | Standard Butt Master w/ snaps and for baton use |                          |
|   | 71                | 2205.25   |                          |
|   | BRN .             | 2305-25<br>59 black, 65 brown,                  | \$2.65 ea.               |
|   |                   | 90 grey +10%                                    | \$2.20 ea.<br>/box of 10 |
|   |                   | Twist On End Stop                               | / DUX UI 10              |
|   |                   | 52307-90  | \$1.18 ea.               |
|   |                   | End Lock  | \$0.98 ea.               |
|   | ₩.                |   | /box of 10               |
|   |                   | 2308-25   | \$9.98 ea.               |
|   |                   | Return Plate                                    | \$8.33 ea.               |
|   | 70 0              | reversible, 2 1/2" return                       | /box of 10               |
|   | 0                 | 54110-25  | \$9.26 ea. [             |
|   | M                 | 36" Fiberglass Baton                            | \$7.72 ea.               |
|   |                   | w/ snap<br>See all batons page 19               | /box of 10               |
|   |                   | Jee an Datons page 13                           |                          |

📅 BREAK PACK PRICING 📅 - Prices with this designation indicate a 20% up charge for broken pack quantities.

• Standard item in assembled sets.





Scan for more information on the FOREST DSXL Design System XL



#### **DSXL® DESIGN SYSTEM DSXL® LED DESIGN SYSTEM + LED LIGHTING**

- Elegantly shaped aluminum extrusion, white, powder coated and lubricated with a patented process. LED lighting lights up the backside of drapery or the track itself.
- LED strips have low energy consumption, are eco-friendly, dimmable. Lifespan is 30,000 hours.
- Maximum weight is 3 lbs/ft.
- Hand or baton draw, one or two way. Can be motorized.
- Stackback: Ripplefold 6" per width, pinchpleat 7" per width, cubicle 5" per width, accordiafold - 5" per width.

#### ASSEMBLED PRICING

Includes track, masters, pinchpleat or ripplefold carriers, wall or ceiling brackets, lighting components (if specified), and 36" white fiberglass baton (See all batons page 19). Freight is additional.

| DESIGN SYSTEM XL | first 4 feet | ea. add'l foot |
|------------------|--------------|----------------|
| DSXL             | \$299.72     | \$41.45        |
| DSXL LED         | \$2,227.26   | \$130.26       |

#### **BATON OPTIONS**

White fiberglass batons are available in 36", 48", 60", and 72" lengths. See all baton options, including the finishes below, on page 19.













# TRACKS SYSTEMS CS | CM | CCS | RTS | KS | DS | DSXL | DSXL LED



| DSXL LED | (                   | COMPONEN                           | IΤ  | PRICE  | DSXL | DSXL LED |  | COMPONENT   | PRICE                                  |
|----------|---------------------|------------------------------------|---|--|------|----------|--|---|--|
| •        | 2 3/8"              | 5/8"<br>1                          | 2119-25<br>DSXL Track<br>19' 8" x 20 tracks<br>per bundle<br>bundle = 393.7'<br>cannot be spliced | \$16.02/ft.  | •    | •        |  | B8809-23-00 Overlap R<br>B8809-24-00 Underlap L<br>Plastic Snap Master  | \$15.45 ea. \$12.86 ea. /box of 25     |
| •        |                     | 3/4"                               | 3119-25<br>DSXL LED Track<br>19' 8" x 20 tracks   | \$17.39/ft.  | •    | •        |  | 9040-25<br>FES Butt Master  | \$6.22 ea. 16 \$5.18 ea. 16 /box of 25 |
|          | 21/2"               |                                    | per bundle<br>bundle = 393.7'<br>cannot be spliced  | #2.00  | •    | •        |  | 2305-25<br>59 black, 65 brown,<br>90 grey +10%<br>Twist On End Stop   | \$2.65 ea. \$2.20 ea. /box of 100      |
| •        |                     | <b>2400-25</b><br>DSXL End Ca      | ıp  | \$2.89 ea.<br>\$2.42 ea.<br>/box of 20             | -    | •        |  | <b>3000-00</b><br>LED Strip, 3000k/24v  | \$70.26 ea.<br>/19' strip              |
| •        | MI                  | 3400-25<br>DSXL LED En             | nd Cap  | \$2.63 ea. 19 \$2.19 ea. /box of 20                | -    |          | ASSESSED FOR THE PARTY OF THE P | 30,000 hr lifespan<br>Dimmable  | \$3.70/ft.<br>\$72.04 ea.              |
| •        |                     | <b>3402-25</b><br>DSXL LED Fla     | at End Cap  | \$2.63 ea. 19 \$2.19 ea. /box of 20                |      | •        |  | LED Strip Cover   | /19' strip<br>\$3.79/ft.               |
| • •      |                     | 2302-25<br>DSXL Swivel             | Ceiling Bracket   | \$3.11 ea. 14                                      |      | •        |  | <b>3030-00</b> Mounting Device for LED Strip  | \$355.60 ea.                           |
| • •      |                     | <b>2301-25</b><br>DSXL Wall Br     | racket w/ Swivel  | \$51.32 ea. 16 \$42.79 ea. 16 /box of 5            |      | •        |  | 3103-25<br>LED Dimmer<br>Allows control of light strip  | \$287.39 ea.<br>1/box                  |
| • •      |                     | Two Piece Co<br>Carrier w/ Sq      | onnected Snap<br>quare Base,  | \$1.47 ea. 🎢<br>\$1.23 ea.                         |      |          | <del>J.</del>  | with Diamond remote.  |  |
|          |                     | 80% fullness<br><b>2112-25, 59</b> | nap tape<br>black<br>s, 2 5/8" OC<br>brown <b>, 90</b> grey<br>s, 2 3/8" OC                       | /roll of 500<br>Colors other<br>than white<br>+10% |      | •        |  | <b>3100-00</b> with 6' 6" cord<br><b>3105-25</b> with 13" cord<br>LED Cable<br>connects LED Strip 3000-00<br>to LED Dimmer 3102-25<br>24 volt | \$35.02 ea.<br>\$28.47 ea.<br>1/box    |
|          | 2                   | 2115-25, 59                        | •   |  |      | •        |  | 3106-25<br>LED Extension Cable<br>for LED Cables 3100-00  | \$31.63 ea.<br>1/box                   |
| • •      | 1111                | <b>2001-25</b><br>Klick Carrier    | for PP  | \$0.67 ea. 16                                      |      |          |  | and 3105-25<br>6' 6"  |  |
| • •      | /  /   1 3/4 110111 | <b>2201-25</b><br>Klick Carrier    | w/ Hook   | \$1.78 ea. 19 \$1.47 ea. /box of 100               |      | •        |  | <b>52931-25D</b> white<br><b>59D</b> black +10%<br>Diamond Sense Remote RF,<br>15 channel w/ holder, Range 98'                                | \$434.19 ea.<br>1/box                  |

📂 BREAK PACK PRICING 👸 - Prices with this designation indicate a 20% up charge for broken pack quantities.

<sup>•</sup> Standard item in assembled sets.







#### BENDS/CURVES, BATONS, WORKROOM and EASYFLEX

In this section find out more about bending and curving options at our facility or yours. Also consider our wide range of batons and other items for your workroom. Beyond traditional ripplefold tape, the Forest Easyflex System allows you to easily customize the fold depth of your ripplefold drapery.





THE
WORLD
BEHIND
YOUR
DRAPERIES





#### **CUSTOM BEND & CURVE TRACKS AND H-RAIL**

- Forest will custom bend and curve our hardware to your exact specifications. Or, bend and curve at your workroom with our equipment.
- All bend and curve orders require a template at actual size. Mail your template to Forest Drapery Hardware, 2500 Donn Drive, Cartersville GA 30120, Attn: Inside Sales.



p. 3-6



p. 7-8



KS TRACK p. 11-12



p. 11-12

FMS TRACK

p. 95-96

DRESDEN TRAVERSE

DRESDEN TRAVERSE & MOTORIZED TRAVERSE p. 63-64 MOTORIZED p. 105-108 Polished chrome and wood foil cannot be bent or curved



DEVENTER CRS & MRS CRS p. 69-70 MRS p. 109-110

KS LARGE GUIDE WEDGE 55102-00

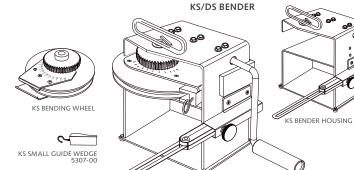
#### **PRICING**

Bends: \$25.00/bend Curves: \$20.00/ft. Minimum Charge: \$100.00 Crating Fee: \$55.00/rod

**KS/DS** BENDER



Scan for a video showing how to set up the KS/DS Bender



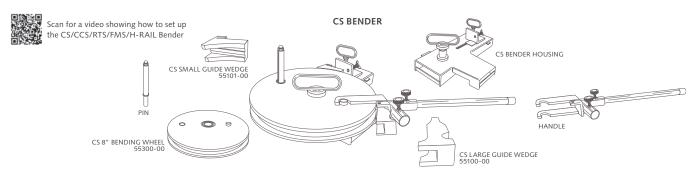
| KS & DS |     | COMPONENT  | PRICE                            | KS & DS |   | C                |
|---------|-----|--|----------------------------------|---------|---|------------------|
| •       |     | KS/DS Housing Unit 5001-00   | \$1,911.92 ea.                   | •       | ~ | 5<br>5<br>5<br>8 |
| •       |     | Bending Strips<br><b>5302-00</b> KS<br><b>5312-00</b> DS   | \$33.18 ea.<br>\$135.77 ea.      | •       |   | L                |
| •       | 000 | Bending Wheel Sets<br>Includes wheel, wedges,<br>and bending strips.<br>55401-00 KS<br>55402-00 DS | \$1,107.88/set<br>\$2,439.86/set |         |   | 5<br>5<br>5<br>B |

| KS & DS | COMPONENT   | PRICE  |
|---------|---|--|
| <br>•   | Small Guide Wedge<br>5307-00 KS (pictured)<br>5308-00 DS white<br>5309-00 DS grey<br>Both DS wedges are required. | \$152.93 ea.<br>\$155.47 ea.<br>\$155.47 ea. |
| <br>•   | Large Guide Wedge 55102-00 KS (pictured) 55103-00 DS white 55104-00 DS grey Both DS wedges are required.          | \$244.68 ea.<br>\$209.96 ea.<br>\$209.96 ea. |

**FOREST** 

# BENDING & CURVING BENDING & CURVING | BATONS | WORKROOM | EASYFLEX





| CS, CCS,<br>FMS, H-RAIL | COMPONENT  | PRICE          | CS, CCS,<br>FMS, H-RAIL | COMPONENT  | PRICE                            |
|-------------------------|--|----------------|-------------------------|--|----------------------------------|
| •                       | CS/CCS/FMS/H-RAIL<br>Housing Unit with handle<br>& pin<br>55002-00 | \$2,283.35 ea. | •                       | Bending Wheels w/ wedges<br>55300-00 CS/CCS/FMS<br>55310-00 H-Rail | \$3,168.81 ea.<br>\$3,168.83 ea. |
| •                       | CS Bending Strip<br>55302-00                                       | \$163.12 ea.   | •                       | Small Guide Wedge<br>55101-00 CS/CCS/FMS<br>55315-00 H-Rail        | \$1,410.81 ea.<br>\$1,410.81 ea. |
| •                       | CCS Bending Strip<br>55303-00                                      | \$163.13 ea.   | •                       | Large Guide Wedge<br>55100-00 CS/CCS/FMS<br>55316-00 H-Rail        | \$1,410.81 ea.<br>\$1,410.81 ea. |
| •                       | FMS Bending Strip<br><b>55306-00</b>                               | \$74.26 ea.    | •                       | Extension Arm<br>for handle<br><b>55317-00</b>                     | \$146.07 ea.                     |
| •                       | H-Rail Bending Strip<br><b>55314-00</b>                            | \$207.09 ea.   | •                       | Stand for CS Bender <b>55318-00</b>                                | \$1,329.53 ea.                   |

#### KS/DS/CS/CCS/FMS/H-RAIL CURVING

| CURVING |   | COMPONENT   | PRICE                            | CURVING | COMPONENT                                 | PRICE        |
|---------|---|---|----------------------------------|---------|---|--------------|
| •       |   | Electronic Continuous Curver<br>110 Volt curver for accurate<br>and high output curing. |                                  | •       | KS Curving Strip, 23' <b>55308-00</b>     | \$160.03 ea. |
|         |   | Wheels not included. 5004-00  | \$24,559.57 ea.                  | •       | DS/CCS Curving Strip, 23' <b>55304-00</b> | \$163.13 ea. |
| •       |   | Curving Wheels, set of 3 5304-00 KS 5306-00 DS  | \$2,284.48/set<br>\$1,733.14/set | •       | CS/FMS Curving Strip, 23' <b>55307-00</b> | \$284.11 ea. |
|         | 0 | 5305-00 DS<br>5305-00 CS/CCS/FMS<br>55311-00 H-Rail                                     | \$2,389.91/set<br>\$1,474.97/set | •       | H-Rail Curving Strip, 23' <b>55313-00</b> | \$144.54 ea. |

#### **BATONS** FIBERGLASS, ACRYLIC, ADA & COMPONENTS

| BATONS |                      | COMPONENT  | PRICE                                  | BATONS |         | COMPONENT   | PRICE                                 |
|--------|----------------------|--|--|--------|---------|---|---------------------------------------|
| •      | snap                 | 3/8" Fiberglass Baton<br>Must order screw separately               |  | •      | snap    | 1/2" Clear Acrylic Baton<br>Must order screw separately |                                       |
|        | adaptor              | <b>36" 54110-25</b> white w/ snap <b>54310-25</b> white w/ adaptor | \$9.26 ea. 🍟<br>\$7.72 ea./box 100     |        | adaptor | 36"<br>54510-00 w/ snap<br>54710-00 w/ adaptor          | \$13.25 ea. 🍟<br>\$11.03 ea./box 100  |
|        |                      | <b>54110-59, 81, 90</b> w/ snap                                    | \$16.18 ea. 100<br>\$13.49 ea./box 100 |        |         | <b>48" 54511-00</b> w/ snap <b>54711-00</b> w/ adaptor  | \$25.90 ea. 16<br>\$21.59 ea./box 100 |
|        |                      | <b>48" 54111-25</b> white w/ snap <b>54311-25</b> white w/ adaptor | \$12.31 ea. 🏲<br>\$10.25 ea./box 100   |        |         | 60" 54512-00 w/ snap 54712-00 w/ adaptor                | \$29.04 ea. 😭<br>\$24.20 ea./box 100  |
|        |                      | <b>54111-59, 81, 90</b> w/ snap                                    | \$19.28 ea. 16.07 ea./box 100          |        |         | 72"<br>54513-00 w/ snap                                 | \$38.76 ea. 🎬                         |
|        |                      | <b>60" 54112-25</b> white w/ snap <b>54312-25</b> white w/ adaptor | \$19.33 ea. 🍟<br>\$16.09 ea./box 100   |        |         | <b>54713-00</b> w/ adaptor                              | \$32.29 ea./box 100                   |
|        |                      | <b>54112-59, 81, 90</b> w/ snap                                    | \$25.29 ea. 🎢<br>\$21.06 ea./box 100   | •      | adaptor | ADA Clear Acrylic Baton 48"                             | \$68.90 ea. 🎬                         |
|        |                      | <b>72" 54113-25</b> white w/ snap <b>54313-25</b> white w/ adaptor | \$22.35 ea. 🎢<br>\$18.63 ea./box 100   |        |         | <b>54911-00</b> w/ adaptor                              | \$57.43 ea./box 20                    |
|        |                      | <b>54113-59, 81, 90</b> w/ snap                                    | \$29.34 ea. 100<br>\$24.47 ea./box 100 |        | 8       | 9013-00<br>Baton Holder, clear acrylic                  | \$2.46 ea.<br>1,000/pkg               |
|        |                      | <b>84" 54114-25</b> white w/ snap                                  | \$46.75 ea. 100<br>\$38.97 ea./box 100 | •      |         | <b>54001-16</b> Baton Snap                              | \$0.40 ea.<br>1,000/pkg               |
|        |                      | 96"<br>54115-25 white w/ snap                                      | \$46.75 ea. 100<br>\$38.97 ea./box 100 | •      | 0>      | 9015-00<br>Hex Head Shoulder Screw                      | \$0.57 ea.<br>200/bag                 |
| •      | Colors available fo  | or 3/8" Fiberglass Batons  |  |        |         | for baton w/ adaptor                                    |                                       |
|        | 25 59<br>White Black | 81 90<br>Bronze Grey   |  | •      | V       | <b>54000-16</b> D-Ring                                  | \$0.79 ea.<br>1,000/pkg               |

F BREAK PACK PRICING F - Prices with this designation indicate a 20% up charge for broken pack quantities.

#### **BATONS DECORATIVE METAL & WOOD**



#### **WORKROOM & EASYFLEX**

BENDS & CURVES | BATONS | WORKROOM | EASYFLEX



#### **WORKROOM** COMPONENTS

| WORKROOM | сом                     | PONENT   | PRICE                                    | WORKROOM | COMPONENT   | PRICE        |
|----------|-------------------------|--|--|----------|---|--------------|
| •        | W 1 W H                 | Stiffener w/ grommet table for ceiling or wall | \$1.41 ea. 🍟<br>\$1.17 ea.<br>/bag 500   | •        | <b>1502-00</b><br>Spray lubricant                       | \$47.11 ea.  |
| •        | 9011<br>Small<br>for sh | Stiffener w/ grommet                           | \$1.20 ea. 🍟<br>\$1.00 ea.               | •        | 9100-00<br>Channel Protector<br>fits CS, KS & DS Tracks | \$17.72 ea.  |
|          | 9003                    |  | /bag 1000                                | •        | <b>52500-00</b> Corded Assembly Tool                    | \$110.78 ea. |
| •        | 1" Sna                  | ap Tape for Ripplefold<br>" OC spacing         | \$7.01/yd. 🎬<br>\$583.16<br>/roll 100 yd | •        | <b>5000-00</b><br>Track Opener                          | \$63.93 ea.  |

F BREAK PACK PRICING F - Prices with this designation indicate a 20% up charge for broken pack quantities.



#### FES® FOREST EASYFLEX SYSTEM

- Fold depth is fully customizable with Easyflex tape and carriers.
- Use with any traversing system and your choice of ripplefold masters.
- Ceiling space required is equal to the spacing between the hook placement in the Easyflex tape.



Scan for more information on FES Forest Easyflex System

| FES |     | COMPONENT   | PRICE                                  | FES | COMPONENT   | PRICE                                     |
|-----|-----|---|--|-----|---|---|
| •   | T V | Wheeled Connected Snap<br>Carrier in plastic sleeve<br>2107-25 60%, 2 5/8" OC<br>2106-25 80%, 2 3/8" OC<br>2105-25 100%, 2 1/8" OC<br>2108-25 120%, 1 7/8" OC | \$1.83 ea. 🈭<br>\$1.52 ea.<br>/box 500 | •   | <b>2116-25</b> Easywave Square Carrier, 80% use with <b>9039-25</b> Easyflex End Hook | \$1.35 ea. 😭<br>\$1.12 ea.<br>/box 1000   |
| •   | - N | Two-Piece Connected Snap w/ Square Base in plastic sleeve 2114-25 60%, 2 5/8" OC 2111-25 80%, 2 3/8" OC 2112-25 100%, 2 1/8" OC 2115-25 120%, 1 7/8" OC       | \$1.47 ea. 19 \$1.23 ea. /roll of 500  | •   | 9039-25<br>Easyflex End Hook  | \$0.36 ea. 19<br>\$0.29 ea.<br>/box 1000  |
| •   | Ŵ   | 9037-25<br>Easyflex Hook<br>use with 210X-25<br>and 211X-25 carriers  | \$1.18 ea. 🗑<br>\$0.98 ea.<br>/box 500 | •   | 9036-00<br>Easyflex Tape<br>3" wide, 9/16" spacing                                    | \$5.24/yd. 🎬<br>\$524.39<br>/roll 100 yds |

📸 BREAK PACK PRICING 📸 - Prices with this designation indicate a 20% up charge for broken pack quantities.







APOLLO ROLLER SHADES



MERCURY ROLLER SHADES



ATLANTIS ROLLER SHADES







ENDEAVOR ROMAN BLINDS

# ROLLER SHADES AND ROMANS

Forest Roller Shades and Romans are high quality for residential or commercial use. Choose a fabric from our stock program and your roller shades ship in 10-14 business days. Control options include spring, chain and motorization.









THE
WORLD
BEHIND
YOUR
DRAPERIES





Scan for more information on FOREST Apollo Basic Roller Shades

#### **APOLLO CASSETTE & DIRECT MOUNT**

- Wall or ceiling mount for residential or contract use
- Maximum weight is 8 lbs. 13 oz.
- 1 1/2" / 38mm tube and a bi-directional clutch



#### CASSETTE MOUNT ASSEMBLED PRICING

Includes stock fabric (see pages 33-34 for all fabric options), 38mm tube, roller mechanisms, brackets, bracket covers, valance, bottom rail with end caps, and child safety device. Side channels are additional. Freight is additional.

| 24"         36"         48"         60"         72"         84"         96"         108"           24"         \$300.18         \$326.91         \$353.64         \$380.38         \$407.11         \$433.84         \$460.56         \$487.29           36"         \$365.65         \$392.38         \$419.11         \$445.84         \$472.57         \$499.30         \$526.03         \$552.76           48"         \$431.11         \$457.84         \$484.57         \$511.31         \$538.04         \$564.77         \$591.50         \$618.23           60"         \$496.59         \$523.32         \$550.05         \$576.79         \$603.52         \$630.25         \$656.98           72"         \$562.06         \$588.79         \$615.53         \$642.26         \$668.99         \$695.71         \$722.44 |
|--|
| 36" \$365.65 \$392.38 \$419.11 \$445.84 \$472.57 \$499.30 \$526.03 \$552.76<br>48" \$431.11 \$457.84 \$484.57 \$511.31 \$538.04 \$564.77 \$591.50 \$618.23   |
| 48" \$431.11 \$457.84 \$484.57 \$511.31 \$538.04 \$564.77 \$591.50 \$618.23  |
|  |
| 60"       \$496.59       \$523.32       \$550.05       \$576.79       \$603.52       \$630.25       \$656.98   |
|  |
| 급 72" \$562.06 \$588.79 \$615.53 \$642.26 \$668.99 \$695.71 \$722.44   |
| 84" \$627.53 \$654.26 \$680.98 \$707.72 \$734.45   |
| 96" \$693.00 \$719.73 \$746.47 \$773.20  |
| 108" \$758.47 \$785.20 \$811.94  |



## 25

#### DIRECT MOUNT ASSEMBLED PRICING

Includes stock fabric (see pages 33-34 for all fabric options), 38mm tube, roller mechanisms, brackets, bracket covers, bottom rail with end caps, and child safety device. Side channels are additional. Freight is additional.

|     |            |          |          |          | WIDTI    | Н        |          |          |          |
|-----|------------|----------|----------|----------|----------|----------|----------|----------|----------|
|     |            | 24"      | 36"      | 48"      | 60"      | 72"      | 84"      | 96"      | 108"     |
|     | 24"        | \$245.23 | \$257.63 | \$270.04 | \$282.47 | \$294.88 | \$307.29 | \$319.71 | \$332.12 |
|     | 36"        | \$310.69 | \$323.11 | \$335.52 | \$347.93 | \$360.35 | \$372.76 | \$385.19 | \$397.60 |
|     | 48"        | \$376.16 | \$388.57 | \$400.99 | \$413.41 | \$425.83 | \$438.23 | \$450.64 | \$463.07 |
| E   | 60"        | \$441.64 | \$454.04 | \$466.45 | \$478.88 | \$491.29 | \$503.71 | \$516.11 |          |
| ENG | 60"<br>72" | \$507.10 | \$519.52 | \$531.93 | \$544.35 | \$556.76 | \$569.17 | \$581.60 |          |
|     | 84"        | \$572.57 | \$584.99 | \$597.40 | \$609.82 | \$622.23 |          |          |          |
|     | 96"        | \$638.05 | \$650.45 | \$662.87 | \$675.29 |          |          |          |          |
|     | 108"       | \$703.52 | \$715.93 | \$728.33 |          |          |          |          |          |

#### MOTORIZED CASSETTE OR DIRECT MOUNT

Choose a cassette or direct mount shade above, add the motor, the charging cable and choice of control device from below. Freight is additional. Maxiumum recommended weight is 16 lbs. per shade.

|   |  | COMPONENT   | PRICE                 |   |              | COMPONENT  | PRICE                 |
|---|--|---|-----------------------|---|--------------|--|-----------------------|
| • | 22 3/4" 22 3/4" 22 3/4" 22 3/4" 22 3/4" 23 3/4" 24 3/4" 25 3/4 | 68002-25 1.8 Nm Tubular Lithium iOn Motor, 3-year warranty Use with Forest controls                             | \$208.32 ea.<br>1/box | • |              | 52933-25 white<br>59 black +10%<br>Diamond Sense Wall Switch<br>2 channel<br>Use with 68002-25 | \$213.73 ea.<br>1/box |
| • | <b>@</b>   | <b>78003-25</b> Micro USB Charging Cable for 68000-25 and 68002-25  | \$26.41 ea            | • | COMING SOON! | <b>52960-25</b> white <b>59</b> black +10%   | \$303.93 ea.          |
| • |  | <b>52931-25D</b> white<br><b>59D</b> black +10%<br>Diamond Sense Remote RF,<br>15 channel w/ holder, range 98'. | \$434.19 ea.<br>1/box |   |              | EasyTouch Remote RF,<br>6 channel<br>Use with 68002-25   | 17 500                |



#### **ROLLER SHADES & ROMANS**

APOLLO | MOTOR SPECIFICATIONS | MERCURY | ATLANTIS | ROLLER SHADE FABRIC | RBS | RBS XL | BCS | ENDEAVOR

| CASSETTE | DIRECT |      | COMPONENT  | PRICE                    | CASSETTE | FOLGIG | DIRECT |  | COMPONENT  | PRICE  |
|----------|--------|------|--|--------------------------|----------|--------|--------|--|--|--|
| •        | •      |      | <b>71119-90</b><br>1 1/2" / 38mm<br>19' Tube, aluminum                 | \$5.84/ft.               | •        | •      | •      | A CONTRACTOR OF THE PROPERTY O | Endless Chain<br>25 white plastic or 90 nickel<br><b>49020-25, 90,</b> 29"<br><b>49021-25, 90,</b> 39"   | \$2.69 ea.<br>\$3.13 ea.   |
| •        | •      |      | 72311-25<br>Hold Down Strip<br>with adhesive for tube<br>2,000 ft/roll | \$0.65/ft.               |          |        |        | Son and the second of the seco | <b>49022-25, 90,</b> 49"<br><b>49023-25, 90,</b> 59"<br><b>49024-25, 90,</b> 69"<br><b>49025-25, 90,</b> 79"<br><b>49026-25, 90,</b> 89"<br><b>49027-25, 90,</b> 99" | \$3.87 ea.<br>\$4.30 ea.<br>\$4.53 ea.<br>\$4.66 ea.<br>\$4.81 ea.<br>\$5.22 ea. |
| •        | •      | 50   | <b>72309HD-25</b><br>Heavy Duty Clutch<br>w/ end plug                  | \$15.14/set<br>1 set/box | •        | •      | •      | 3  | <b>79005-00</b><br>Clear Ball Stopper  | \$1.34 ea. 16 \$1.12 ea./box 500   |
| •        | •      | O TO | <b>72306-25</b> Multi-Purpose Bracket steel, 2 pcs                     | \$5.30/set<br>1 set/box  | •        | •      | •      |  | <b>49501-00</b> Tension Device, child safety   | \$10.32 ea. 🍎<br>\$8.59 ea./box 250  |
| •        | •      | di   | <b>72304-25</b><br>Bracket Cover                                       | \$2.58/set<br>1 set/box  | •        | •      | •      |  | <b>810219-25</b><br>Bottom Rail  | \$6.02/ft.   |
| •        |        |      | <b>72307-90</b> Wall Bracket   | \$12.43 ea.              | •        | •      | •      | 1  | <b>810001-25</b> Weight Insert for bottom rail   | \$9.19/ft.   |
|          |        |      | steel  |                          | •        | •      | •      |  | <b>810019-25</b> Adhesive Tape for bottom rail   | \$2.87/ft.   |
|          |        |      | <b>72308-90</b> Ceiling Bracket steel                                  | \$4.85 ea.               | • •      |        | •      |  | 830004-25<br>End Cap<br>for bottom rail  | \$1.40 ea.   |
| •        |        | 00   | <b>71312-25</b> Cassette Headrail, 13'                                 | \$7.06/ft.               | •        | •      | •      |  | 810000-00<br>Brush for bottom rail   | \$2.50/ft.   |
|          |        | - 4  | <b>79001-25</b> Screw, 2 needed per headrail                           | \$0.14 ea.               | •        | •      | •      |  | 2 Piece Outside Mount<br>Side Channel  |  |
| •        |        |      | <b>72314-25</b> Cassette Bracket Covers                                | \$10.60/set              |          |        |        |  | <b>71619-25</b> Bottom <b>71719-25</b> Top   | \$8.29/ft.<br>\$7.14/ft.   |
|          |        |      | <b>79001-25</b> Screw, 6 needed per set of 2 bracket covers            | \$0.14 ea.               | •        | •      | •      |  | <b>810119-25</b> One Piece Inside Mount Side Channel, 19'  | \$16.34/ft.  |
| •        |        |      | <b>71412-25</b> Cassette Valance, 13' aluminum, white                  | \$4.49/ft.               | •        | •      | •      |  | <b>79002-25</b> Brush for side channel   | \$0.86/ft.   |

SEE PAGE 33-34 FOR FABRIC OPTIONS.





Scan for more information on FOREST Mercury Double Fascia Roller Shades

#### **MERCURY** DOUBLE FASCIA

- Ideal for double treatment
- Complete blackout possible with side channels
- Heavy duty with quick and easy installation
- 38mm, 42mm and 50mm tube options and a bi-directional clutch









#### CHAIN DRAW ASSEMBLED PRICING

Includes stock fabric (see pages 33-34 for all fabric options), 38mm tube, roller mechanisms, brackets, bracket covers, counterweights or bottom rails with end caps, and child safety device. Side channels are additional. Add 10% for 42mm and 15% for 50mm. Freight is additional.

|       |      |            |            |            | WIDTH      |            |            |            |            |
|-------|------|------------|------------|------------|------------|------------|------------|------------|------------|
|       |      | 24"        | 36"        | 48"        | 60"        | 72"        | 84"        | 96"        | 108"       |
|       | 24"  | \$564.02   | \$604.64   | \$645.27   | \$685.90   | \$726.52   | \$767.16   | \$807.79   | \$848.41   |
|       | 36"  | \$793.80   | \$834.44   | \$875.06   | \$915.69   | \$956.33   | \$996.94   | \$1,037.57 | \$1,078.20 |
|       | 48"  | \$1,023.60 | \$1,064.22 | \$1,104.85 | \$1,145.48 | \$1,186.11 | \$1,226.73 | \$1,267.37 | \$1,307.99 |
| ENGTH | 60"  | \$1,253.39 | \$1,294.01 | \$1,334.65 | \$1,375.27 | \$1,415.90 | \$1,456.52 | \$1,497.15 |            |
| ENG   | 72"  | \$1,483.19 | \$1,523.80 | \$1,564.43 | \$1,605.06 | \$1,645.69 | \$1,686.32 |            |            |
| _     | 84"  | \$1,712.97 | \$1,753.60 | \$1,794.22 | \$1,834.86 | \$1,875.48 |            |            |            |
|       | 96"  | \$1,942.76 | \$1,983.40 | \$2,024.01 | \$2,064.64 |            |            |            |            |
|       | 108" | \$2,172.54 | \$2,213.18 | \$2,253.80 |            |            |            |            |            |

#### SPRING CONTROL ASSEMBLED PRICING

Includes stock fabric (see pages 33-34 for all fabric options), 38mm tube, roller mechanisms, brackets, bracket covers, and counterweights or bottom rails with end caps. Side channels are additional. Add 10% for 42mm and 15% for 50mm. Freight is additional.

|    |            |            |            |            | WIDTH      |            |            |            |            |
|----|------------|------------|------------|------------|------------|------------|------------|------------|------------|
|    |            | 24"        | 36"        | 48"        | 60"        | 72"        | 84"        | 96"        | 108"       |
|    | 24"        | \$676.82   | \$725.57   | \$774.32   | \$823.08   | \$871.83   | \$920.59   | \$969.35   | \$1,018.10 |
|    | 36"        | \$952.56   | \$1,001.33 | \$1,050.07 | \$1,098.83 | \$1,147.59 | \$1,196.33 | \$1,245.09 | \$1,293.84 |
|    | 48"        | \$1,228.32 | \$1,277.06 | \$1,325.83 | \$1,374.57 | \$1,423.33 | \$1,472.08 | \$1,520.84 | \$1,569.59 |
| E  | 60"        | \$1,504.07 | \$1,552.82 | \$1,601.58 | \$1,650.33 | \$1,699.09 | \$1,747.82 | \$1,796.58 |            |
| EN | 60"<br>72" | \$1,779.82 | \$1,828.56 | \$1,877.32 | \$1,926.08 | \$1,974.83 | \$2,023.59 |            |            |
| _  | 84"        | \$2,055.56 | \$2,104.32 | \$2,153.07 | \$2,201.83 | \$2,250.58 |            |            |            |
|    | 96"        | \$2,331.31 | \$2,380.07 | \$2,428.81 | \$2,477.57 |            |            |            |            |
|    | 108"       | \$2,607.05 | \$2,655.81 | \$2,704.56 |            |            |            |            |            |



**NEW!** OPERATE MERCURY SHADES WITH BOND BRIDGE PRO!

**52955-25**Bond Bridge Pro \$379.00
No discounts on this item

#### MOTORIZED ASSEMBLED PRICING

Includes stock fabric (see pages 33-34 for all fabric options), two 38mm tubes, motor, micro usb cable to charge battery, brackets, bracket covers, counterweight or bottom rail with end caps and remote. Side channels are additional. Add 10% for 42mm and 15% for 50mm. Freight is additional.

|     |      |            |            |            | WIDTH      |            |            |            |            |
|-----|------|------------|------------|------------|------------|------------|------------|------------|------------|
|     |      | 24"        | 36"        | 48"        | 60"        | 72"        | 84"        | 96"        | 108"       |
|     | 24"  | \$1,947.19 | \$1,987.85 | \$2,028.53 | \$2,069.19 | \$2,109.86 | \$2,150.53 | \$2,191.18 | \$2,231.86 |
|     | 36"  | \$2,068.28 | \$2,108.95 | \$2,149.63 | \$2,190.29 | \$2,230.96 | \$2,271.61 | \$2,312.28 | \$2,352.94 |
|     | 48"  | \$2,189.38 | \$2,230.05 | \$2,270.71 | \$2,311.39 | \$2,352.04 | \$2,392.71 | \$2,433.38 | \$2,474.04 |
| GTH | 60"  | \$2,310.48 | \$2,351.14 | \$2,391.81 | \$2,432.49 | \$2,473.14 | \$2,513.81 | \$2,554.47 |            |
| Ë   | 72"  | \$2,431.58 | \$2,472.24 | \$2,512.91 | \$2,553.56 | \$2,594.24 | \$2,634.91 |            |            |
|     | 84"  | \$2,552.67 | \$2,593.34 | \$2,634.00 | \$2,674.66 | \$2,715.33 |            |            |            |
|     | 96"  | \$2,673.77 | \$2,714.43 | \$2,755.09 | \$2,795.76 |            |            |            |            |
|     | 108" | \$2,794.87 | \$2,835.53 | \$2,876.19 |            |            |            |            |            |
|     |      |            |            |            |            |            |            |            |            |



#### **ROLLER SHADES & ROMANS**

APOLLO BASIC | MERCURY DECORATIVE | ATLANTIS HEAVY DUTY | ROLLER SHADE FABRIC | RBS | RBS XL | BCS | ENDEAVOR

|  | COMPONENT  | PRICE                                  | FASCIA | COMPONENT  | PRICE                    |
|--|--|--|--------|--|--------------------------|
|  | Aluminum Tube, 19' 77003-90 38mm 77002-90 42mm                                   | \$6.08/ft.<br>\$11.76/ft.              | •      | <b>76002-XX</b><br>Fill up Ring                                      | \$1.70 ea.               |
|  | <b>77001-90</b> 50mm   | \$16.49/ft.                            | •      | <b>76001-XX</b> Bearing Pin  | \$2.47 ea.               |
|  | <b>76013-XX</b> Clutch Mechanism Plastic, 38mm                                   | \$25.70 ea.                            |        |  | A 16:                    |
|  | 76003-25   | <br>\$1.94 ea.                         | •      | <b>810219-25</b> Bottom Rail   | \$6.02/ft.               |
|  | Tube Adaptor 42mm,<br>50mm   | \$1.54 Ca.                             |        | 810001-25  | \$9.19/ft.               |
|  | Easy Mount End Plug  | f2.04                                  | 1      | Weight Insert<br>for bottom rail                                     | ,, ,,                    |
|  | <b>76005-XX</b> 38mm<br><b>76004-XX</b> 42mm, 50mm                               | \$3.04 ea.<br>\$3.85 ea.               | • ,    | 810019-25  | \$2.87/ft.               |
|  | <b>77010-XX</b> Fascia Front, 19'  | \$22.66/ft.                            |        | Adhesive Tape<br>for bottom rail                                     |                          |
|  | rascia rioni, 19   |  | •      | <b>830004-25</b><br>End Cap  | \$1.40 ea.               |
|  | <b>76050-XX</b><br>Fascia Box Bracket  | \$34.03 ea.                            | 4      | for bottom rail  | \$2.50/ft.               |
|  | 76051-90   | \$6.29/set                             |        | Brush for bottom rail  | Ψ2.50/11.                |
| 8  | Box Bracket<br>Attachment Adaptor  | \$0.2273Ct                             | •      | <b>76073-25</b> Grip for bottom rail                                 | \$6.61 ea.               |
|  | <b>76052-XX</b><br>Box Bracket<br>End Caps                                       | \$12.13/set                            |        | 2 Piece Outside Mount<br>Side Channel<br><b>71619-25</b> Bottom      | \$8.29/ft.               |
| resten.  | Endless Chain<br>25 white plastic or 90 nickel                                   |  |        | <b>71719-25</b> Top  | \$7.14/ft.               |
|  | <b>49020-25, 90,</b> 29"<br><b>49021-25, 90,</b> 39"<br><b>49022-25, 90,</b> 49" | \$2.69 ea.<br>\$3.13 ea.<br>\$3.87 ea. |        | 810119-25 One Piece Inside Mount Side Channel, 19'                   | \$16.34/ft.              |
| A CONTRACTOR OF THE CONTRACTOR | <b>49023-25, 90,</b> 59"<br><b>49024-25, 90,</b> 69"<br><b>49025-25, 90,</b> 79" | \$4.30 ea.<br>\$4.53 ea.<br>\$4.66 ea. |        | <b>79002-25</b> Brush for side channel                               | \$0.86/ft.               |
|  | <b>49026-25, 90,</b> 89"<br><b>49027-25, 90,</b> 99"                             | \$4.81 ea.<br>\$5.22 ea.               |        | 78000-25   | \$606.50 ea              |
| R  | <b>79005-00</b> Clear Ball Stopper   | \$1.34 ea. 🗑                           | 4      | Motor & lithium battery  |                          |
| <i>≫</i>   | 49501-00   | \$1.12 ea./box 500                     | •      | Drive for Mercury Motor <b>78001-25</b> 38mm                         | \$20.69 ea.              |
| 550  | Tension Device, child safety   | \$10.32 ea. 🎬<br>\$8.59 ea./box 250    | 0      | <b>78020-25</b> 42mm, 50mm  Crown Adaptor                            | \$20.69 ea.              |
|  | <b>76053-25</b><br>Chain Guide Adaptor, long                                     | \$3.18 ea.                             | 9      | for Mercury Motor<br>78002-25 38mm<br>78010-25 42mm, 50mm            | \$6.25 ea.<br>\$6.04 ea. |
| de p   | <b>76054-25</b><br>Chain Guide Adaptor   | \$5.89 ea.                             |        | <b>78003-25</b> Micro USB Cable for motor for Mercury Motor, 9.8 ft. | \$26.41 ea.              |
| SEE F  | PAGE 33-34 FOR FABRIC OPTI   | ONS.                                   |        | <b>78004-59</b> Remote for Mercury                                   | \$130.63 ea.             |





Scan for more information on FOREST Mercury Semi Open Roller Shades







25 White







70 S Bronze Si

#### **MERCURY SEMI OPEN MOUNT**

- Luxury installation cassette
- As a double, closes perfectly when blind is pulled down
- Almost no light gap on the top due to installation clip
- 38mm, 42mm and 50mm tube options and a bi-directional clutch

#### CHAIN DRAW ASSEMBLED PRICING

Includes stock fabric (see pages 33-34 for all fabric options), 38mm tube, roller mechanisms, brackets, bracket covers, and counterweight or bottom rail with end caps. Side channels are additional. Add 10% for 42mm and 15% for 50mm. Freight is additional.

|   |      |          |          |          | WIDTH    | 4        |          |          |          |
|---|------|----------|----------|----------|----------|----------|----------|----------|----------|
|   |      | 24"      | 36"      | 48"      | 60"      | 72"      | 84"      | 96"      | 108"     |
|   | 24"  | \$322.04 | \$356.91 | \$391.78 | \$426.65 | \$461.53 | \$496.40 | \$531.27 | \$566.14 |
|   | 36"  | \$388.10 | \$422.97 | \$457.84 | \$492.71 | \$527.59 | \$562.46 | \$597.34 | \$632.21 |
|   | 48"  | \$443.55 | \$478.43 | \$513.30 | \$548.18 | \$583.05 | \$617.92 | \$652.80 | \$687.67 |
| E | 60"  | \$499.02 | \$533.89 | \$568.77 | \$603.64 | \$638.51 | \$673.38 | \$708.25 |          |
| Ë | 72"  | \$554.48 | \$589.35 | \$624.22 | \$659.09 | \$693.97 | \$728.84 |          |          |
| _ | 84"  | \$609.92 | \$644.80 | \$679.67 | \$714.54 | \$749.41 |          |          |          |
|   | 96"  | \$665.38 | \$700.25 | \$735.12 | \$770.00 |          |          |          |          |
|   | 108" | \$720.84 | \$755.71 | \$790.58 |          |          |          |          |          |

#### SPRING CONTROL ASSEMBLED PRICING

Includes stock fabric (see pages 33-34 for all fabric options), 38mm tube, roller mechanisms, brackets, bracket covers, and counterweight or bottom rail with end caps. Side channels are additional. Add 10% for 42mm and 15% for 50mm. Freight is additional.

|     |            |          |          |          | WIDTH    |          |          |          |          |
|-----|------------|----------|----------|----------|----------|----------|----------|----------|----------|
|     |            | 24"      | 36"      | 48"      | 60"      | 72"      | 84"      | 96"      | 108"     |
|     | 24"        | \$386.45 | \$428.29 | \$470.14 | \$511.99 | \$553.83 | \$595.68 | \$637.52 | \$679.37 |
|     | 36"        | \$465.72 | \$507.56 | \$549.41 | \$591.26 | \$633.10 | \$674.95 | \$716.81 | \$758.65 |
|     | 48"        | \$532.27 | \$574.11 | \$615.96 | \$657.82 | \$699.66 | \$741.51 | \$783.36 | \$825.20 |
| Ε   | 60"        | \$598.83 | \$640.67 | \$682.52 | \$724.36 | \$766.21 | \$808.06 | \$849.90 |          |
| ENG | 60"<br>72" | \$665.37 | \$707.22 | \$749.07 | \$790.91 | \$832.76 | \$874.60 |          |          |
| _   | 84"        | \$731.91 | \$773.75 | \$815.60 | \$857.45 | \$899.29 |          |          |          |
|     | 96"        | \$798.46 | \$840.30 | \$882.15 | \$923.99 |          |          |          |          |
|     | 108"       | \$865.00 | \$906.85 | \$948.70 |          |          |          |          |          |



**NEW!** OPERATE MERCURY SHADES WITH BOND BRIDGE PRO!

**52955-25**Bond Bridge Pro \$379.00
No discounts on this item

#### MOTORIZED ASSEMBLED PRICING

Includes stock fabric (see pages 33-34 for all fabric options), 38mm tube, motor, micro usb cable to charge battery, brackets, bracket covers, bottom rail with end caps and remote. Side channels are additional. Add 10% for 42mm and 15% for 50mm. Freight is additional.

|       |      |            |            |            | WIDTH      |            |            |            |            |
|-------|------|------------|------------|------------|------------|------------|------------|------------|------------|
|       |      | 24"        | 36"        | 48"        | 60"        | 72"        | 84"        | 96"        | 108"       |
|       | 24"  | \$1,127.63 | \$1,168.05 | \$1,208.46 | \$1,248.88 | \$1,289.30 | \$1,329.72 | \$1,370.13 | \$1,410.55 |
|       | 36"  | \$1,193.08 | \$1,233.50 | \$1,273.92 | \$1,314.33 | \$1,354.76 | \$1,395.18 | \$1,435.60 | \$1,476.01 |
|       | 48"  | \$1,258.54 | \$1,298.96 | \$1,339.38 | \$1,379.80 | \$1,420.21 | \$1,460.63 | \$1,501.05 | \$1,541.47 |
| ENGTH | 60"  | \$1,323.99 | \$1,364.42 | \$1,404.84 | \$1,445.26 | \$1,485.67 | \$1,526.09 | \$1,566.51 |            |
| EN    | 72"  | \$1,389.46 | \$1,429.87 | \$1,470.29 | \$1,510.71 | \$1,551.13 | \$1,591.54 |            |            |
| _     | 84"  | \$1,454.92 | \$1,495.34 | \$1,535.75 | \$1,576.17 | \$1,616.59 |            |            |            |
|       | 96"  | \$1,520.37 | \$1,560.79 | \$1,601.22 | \$1,641.63 |            |            |            |            |
|       | 108" | \$1,585.83 | \$1,626.25 | \$1,666.67 |            |            |            |            |            |



#### **ROLLER SHADES & ROMANS**

APOLLO BASIC | MERCURY DECORATIVE | ATLANTIS HEAVY DUTY | ROLLER SHADE FABRIC | RBS | RBS XL | BCS | ENDEAVOR

|         | COMPONENT  | PRICE  | SEMI OPEN | COMPONENT  | PRICE                    |
|---------|--|--|-----------|--|--------------------------|
| 6       | Aluminum Tube, 19' 77003-90 38mm 77002-90 42mm 77001-90 50mm                     | \$6.08/ft.<br>\$11.76/ft.<br>\$16.49/ft.             |           | <b>810219-25</b><br>Bottom Rail  | \$6.02/ft.               |
|         | <b>76013-XX</b><br>Clutch Mechanism<br>Plastic, 38mm                             | \$25.70 ea.  | 1         | <b>810001-25</b> Weight Insert for bottom rail   | \$9.19/ft.               |
|         | <b>76003-25</b><br>Tube Adaptor 42mm, 50mm                                       | \$1.94 ea.   | •         | 810019-25<br>Adhesive Tape<br>for bottom rail  | \$2.87/ft.               |
|         | Easy Mount End Plug<br><b>76005-XX</b> 38mm<br><b>76004-XX</b> 42mm, 50mm        | \$3.04 ea.<br>\$3.85 ea.                             | •         | 830004-25<br>End Cap<br>for bottom rail  | \$1.40 ea.               |
|         | <b>76019-XX</b> Semi Open Bracket for Cassette                                   | \$9.28 ea.   | •         | 810000-00<br>Brush for bottom rail   | \$2.50/ft.               |
|         | 77008-XX<br>Semi Open Cassette, 19'  | \$21.53/ft.  | •         | 76073-25<br>Grip for bottom rail   | \$6.61 ea.               |
|         | <b>77007-XX</b> Semi Open Cassette End Cap Set                                   | \$10.74/set  |           | 2 Piece Outside Mount<br>Side Channel<br><b>71619-25</b> Bottom<br><b>71719-25</b> Top | \$8.29/ft.<br>\$7.14/ft. |
|         | <b>76018-90</b><br>Cassette Set  | \$13.03/set  | •         | 810119-25<br>One Piece Inside Mount<br>Side Channel, 19'                               | \$16.34/ft.              |
| grand . | Endless Chain 25 white plastic or 90 nickel 49020-25, 90, 29"                    | \$2.69 ea.   |           | <b>79002-25</b> Brush for side channel   | \$0.86/ft.               |
|         | 49021-25, 90, 39"<br>49022-25, 90, 49"<br>49023-25, 90, 59"<br>49024-25, 90, 69" | \$3.13 ea.<br>\$3.87 ea.<br>\$4.30 ea.<br>\$4.53 ea. |           | <b>78000-25</b> Motor & lithium battery  | \$606.50 e               |
| boood   | <b>49025-25, 90,</b> 79"<br><b>49026-25, 90,</b> 89"<br><b>49027-25, 90,</b> 99" | \$4.66 ea.<br>\$4.81 ea.<br>\$5.22 ea.               |           | Drive for Mercury Motor<br><b>78001-25</b> 38mm<br><b>78020-25</b> 42mm, 50mm          | \$20.69 ea<br>\$20.69 ea |
|         | <b>79005-00</b><br>Clear Ball Stopper  | \$1.34 ea. 🎁<br>\$1.12 ea./box 500                   | (ab)      | Crown Adaptor<br>for Mercury Motor<br><b>78002-25</b> 38mm                             | \$6.25 ea.               |
|         | <b>49501-00</b> Tension Device, child safety                                     | \$10.32 ea. 🎢<br>\$8.59 ea./box 250                  | 9         | <b>78010-25</b> 42mm, 50mm   | \$6.04 ea.<br>\$26.41 ea |
|         | <b>76002-XX</b><br>Fill up Ring  | \$1.70 ea.   | BQ        | Micro USB Cable<br>for Mercury Motor, 9.8 ft.  |                          |
| 5       | <b>76001-XX</b> Bearing Pin  | \$2.47 ea.   | •         | <b>78004-59</b> Remote for Mercury Motor, 5 channel, black                             | \$130.63 e               |

**BREAK PACK PRICING** ★ - Prices with this designation indicate a 20% up charge for broken pack quantities. • Standard item in assembled sets.

SEE PAGE 33-34 FOR FABRIC OPTIONS.





Scan for more information on FOREST Mercury Direct Mount Roller Shades





59

Black













White

#### **MERCURY DIRECT MOUNT**

- End caps in designer colors
- Contemporary, clean look
- Easy Installation
- 38mm, 42mm and 50mm tube options and a bi-directional clutch

#### CHAIN DRAW ASSEMBLED PRICING

Includes stock fabric (see pages 33-34 for all fabric options), 38mm tube, roller mechanisms, brackets, bracket covers, and counterweight or bottom rail with end caps. Side channels are additional. Add 10% for 42mm and 15% for 50mm. Freight is additional.

|        |      |          |          |          | WIDTI    | Н        |          |          |          |
|--------|------|----------|----------|----------|----------|----------|----------|----------|----------|
|        |      | 24"      | 36"      | 48"      | 60"      | 72"      | 84"      | 96"      | 108"     |
|        | 24"  | \$317.11 | \$325.66 | \$334.22 | \$342.75 | \$351.31 | \$359.86 | \$368.40 | \$376.95 |
|        | 36"  | \$372.55 | \$381.10 | \$389.66 | \$398.20 | \$406.76 | \$415.29 | \$423.85 | \$432.38 |
|        | 48"  | \$428.00 | \$436.55 | \$445.10 | \$453.64 | \$462.19 | \$470.74 | \$479.28 | \$487.83 |
| E      | 60"  | \$483.45 | \$491.99 | \$500.54 | \$509.08 | \$517.64 | \$526.17 | \$534.73 |          |
| LENGTH | 72"  | \$538.88 | \$547.43 | \$555.98 | \$564.52 | \$573.07 | \$581.62 |          |          |
| _      | 84"  | \$594.33 | \$602.87 | \$611.42 | \$619.96 | \$628.52 |          |          |          |
|        | 96"  | \$649.76 | \$658.31 | \$666.87 | \$675.40 |          |          |          |          |
|        | 108" | \$705.21 | \$713.76 | \$722.30 |          |          |          |          |          |
|        |      |          |          |          |          |          |          |          |          |

#### SPRING CONTROL ASSEMBLED PRICING

Includes stock fabric (see pages 33-34 for all fabric options), 38mm tube, roller mechanisms, brackets, bracket covers, and counterweight or bottom rail with end caps. Side channels are additional. Add 10% for 42mm and 15% for 50mm. Freight is additional.

|      |            |          |          |          | WIDTH    |          |          |          |          |
|------|------------|----------|----------|----------|----------|----------|----------|----------|----------|
|      |            | 24"      | 36"      | 48"      | 60"      | 72"      | 84"      | 96"      | 108"     |
|      | 24"        | \$380.53 | \$390.79 | \$401.06 | \$411.30 | \$421.57 | \$431.83 | \$442.08 | \$452.34 |
|      | 36"        | \$447.06 | \$457.33 | \$467.59 | \$477.84 | \$488.11 | \$498.35 | \$508.62 | \$518.86 |
|      | 48"        | \$513.60 | \$523.86 | \$534.12 | \$544.37 | \$554.63 | \$564.88 | \$575.14 | \$585.40 |
| 티    | 60"        | \$580.14 | \$590.38 | \$600.65 | \$610.89 | \$621.16 | \$631.41 | \$641.67 |          |
| EN S | 60"<br>72" | \$646.66 | \$656.92 | \$667.17 | \$677.43 | \$687.68 | \$697.94 |          |          |
| 1    | 84"        | \$713.20 | \$723.44 | \$733.71 | \$743.95 | \$754.22 |          |          |          |
|      | 96"        | \$779.72 | \$789.97 | \$800.24 | \$810.49 |          |          |          |          |
|      | 108"       | \$846.25 | \$856.51 | \$866.76 |          |          |          |          |          |



**NEW!** OPERATE MERCURY SHADES WITH BOND BRIDGE PRO!

**52955-25**Bond Bridge Pro \$379.00
No discounts on this item

#### MOTORIZED ASSEMBLED PRICING

Includes stock fabric (see pages 33-34 for all fabric options), 38mm tubs, motor, micro usb cable to charge battery, brackets, bracket covers, counterweight or bottom rail with end caps and remote. Side channels are additional. Add 10% for 42mm and 15% for 50mm. Freight is additional.

|      |      |            |            |            | WIDTH      |            |            |            |            |
|------|------|------------|------------|------------|------------|------------|------------|------------|------------|
|      |      | 24"        | 36"        | 48"        | 60"        | 72"        | 84"        | 96"        | 108"       |
|      | 24"  | \$1,075.40 | \$1,098.86 | \$1,122.32 | \$1,145.77 | \$1,169.22 | \$1,192.68 | \$1,216.13 | \$1,239.59 |
|      | 36"  | \$1,140.90 | \$1,164.35 | \$1,187.80 | \$1,211.27 | \$1,234.72 | \$1,258.18 | \$1,281.62 | \$1,305.08 |
|      | 48"  | \$1,206.40 | \$1,229.85 | \$1,253.31 | \$1,276.77 | \$1,300.22 | \$1,323.67 | \$1,347.13 | \$1,370.58 |
| HLS  | 60"  | \$1,271.90 | \$1,295.34 | \$1,318.80 | \$1,342.25 | \$1,365.72 | \$1,389.17 | \$1,412.62 |            |
| LENG |      | \$1,337.39 | \$1,360.84 | \$1,384.30 | \$1,407.75 | \$1,431.20 | \$1,454.66 |            |            |
| _    | 84"  | \$1,402.89 | \$1,426.35 | \$1,449.79 | \$1,473.25 | \$1,496.70 |            |            |            |
|      | 96"  | \$1,468.38 | \$1,491.84 | \$1,515.29 | \$1,538.75 |            |            |            |            |
|      | 108" | \$1,533.89 | \$1,557.34 | \$1,580.79 |            |            |            |            |            |



#### **ROLLER SHADES & ROMANS**

APOLLO BASIC | MERCURY DECORATIVE | ATLANTIS HEAVY DUTY | ROLLER SHADE FABRIC | RBS | RBS XL | BCS | ENDEAVOR

| DIRECT |   | COMPONENT  | PRICE  | DIRECT | COMPONENT  | PRICE                    |
|--------|---|--|--|--------|--|--------------------------|
| •      | 6   | Aluminum Tube, 19' 77003-90 38mm 77002-90 42mm 77001-90 50mm   | \$6.08/ft.<br>\$11.76/ft.<br>\$16.49/ft.             |        | <b>810219-25</b><br>Bottom Rail  | \$6.02/ft.               |
| •      |   | <b>76013-25, 59, 70, 90, 99</b><br>Clutch Mechanism<br>Plastic, 38mm   | \$25.70 ea.  | 1      | <b>810001-25</b> Weight Insert for bottom rail   | \$9.19/ft.               |
| •      |   | <b>76003-25</b> Tube Adaptor 42mm, 50mm  | \$1.94 ea.   | •      | 810019-25<br>Adhesive Tape<br>for bottom rail  | \$2.87/ft.               |
| •      |   | Easy Mount End Plug<br>76005-25, 59, 70, 90,<br>99 38mm<br>76004-25, 59, 70, 90,<br>99                       | \$3.04 ea.<br>\$3.85 ea.                             | •      | 830004-25<br>End Cap<br>for bottom rail  | \$1.40 ea.<br>\$2.50/ft. |
|        |   | 42mm, 50mm   |  | •      | Brush for bottom rail  | \$2.5U/Tt.               |
| •      |   | <b>76010-25, 59, 70, 90,</b><br><b>99</b><br>Metal Bracket   | \$4.76 ea.   | •      | <b>76073-25</b> Grip for bottom rail   | \$6.61 ea.               |
| •      |   | <b>76006-25, 59, 70, 90, 99</b> End Cap, Plastic   | \$3.22 ea.   |        | 2 Piece Outside Mount<br>Side Channel<br><b>71619-25</b> Bottom<br><b>71719-25</b> Top   | \$8.29/ft.<br>\$7.14/ft. |
| •      |   | <b>76007-16, 22, 25</b><br>End Cap<br>Metal  | \$27.54 ea.  | •      | 810119-25<br>One Piece Inside Mount  | \$16.34/ft.              |
| •      | of the second   | Endless Chain 25 white plastic or 90 nickel 49020-25, 90, 29" 49021-25, 90, 39" 49022-25, 90, 49"            | \$2.69 ea.<br>\$3.13 ea.<br>\$3.87 ea.               | •      | 79002-25 Brush for side channel  | \$0.86/ft.               |
|        | Sold and the sold | <b>49023-25, 90,</b> 59"<br><b>49024-25, 90,</b> 69"<br><b>49025-25, 90,</b> 79"<br><b>49026-25, 90,</b> 89" | \$4.30 ea.<br>\$4.53 ea.<br>\$4.66 ea.<br>\$4.81 ea. | •      | 78000-25<br>Motor & lithium battery  | \$606.50 ea.             |
|        |   | <b>49027-25, 90,</b> 99"   | \$5.22 ea.   | . 000  | Drive for Mercury Motor <b>78001-25</b> 38mm   | \$20.69 ea.              |
| •      |   | <b>79005-00</b><br>Clear Ball Stopper  | \$1.34 ea. 🍟<br>\$1.12 ea./box 500                   | ART .  | <b>78020-25</b> 42mm, 50mm   | \$20.69 ea.              |
| •      |   | <b>49501-00</b> Tension Device, child safety   | \$10.32 ea. 15 \$8.59 ea./box 250                    |        | Crown Adaptor<br>for Mercury Motor<br><b>78002-25</b> 38mm<br><b>78010-25</b> 42mm, 50mm | \$6.25 ea.<br>\$6.04 ea. |
| •      |   | <b>76002-XX</b><br>Fill up Ring  | \$1.70 ea.   | · @Q   | <b>78003-25</b> Micro USB Cable for Mercury Motor, 9.8 ft.                               | \$26.41 ea.              |
| •      |   | <b>76001-XX</b><br>Bearing Pin   | \$2.47 ea.   | •      | <b>78004-59</b> Remote for Mercury Motor, 5 channel, black                               | \$130.63 ea.             |

**BREAK PACK PRICING** ★ - Prices with this designation indicate a 20% up charge for broken pack quantities. • Standard item in assembled sets.

SEE PAGE 33-34 FOR FABRIC OPTIONS.





Scan for more information on FOREST Atlantis HD Motorized Roller Shades





- Atlantis is a heavy duty system with a maximum weight of 45 lbs. Includes a 10-year warranty.
- Easy Installation with universal adjustable brackets
- 50mm and 60mm tube options and a bi-directional clutch



**NEW!** OPERATE ATLANTIS SHADES WITH **BOND BRIDGE PRO!** 

> 52955-25 Bond Bridge Pro \$379.00 No discounts on this item





#### CASSETTE MOUNT ASSEMBLED PRICING

Includes stock fabric (see pages 33-34 for all fabric options), tube, roller mechanism, brackets, bracket covers, cassette cover, motor, Diamond remote or wall switch, & bottom rail w/ end caps. Designer fabrics +20%. Exclusive fabrics +40%. Side channels are additional. Freight is additional.

| ٠, |      |  |            |            |            | WIDTH  |            |            |            |            |
|----|------|--|------------|------------|------------|--|------------|------------|------------|------------|
|    |      | 50 mm diameter tube included. +20% for 60 mm |            |            |            | 60 mm diameter tube included and recommended at these widths |            |            |            |            |
|    |      | 24"  | 36"        | 48"        | 60"        | 72"  | 84"        | 96"        | 108"       | 120"       |
|    | 24"  | \$1,266.18                                   | \$1,307.57 | \$1,348.95 | \$1,390.34 | \$1,431.71   | \$1,481.07 | \$1,522.96 | \$1,564.84 | \$1,606.73 |
|    | 36"  | \$1,319.59                                   | \$1,360.97 | \$1,402.35 | \$1,443.74 | \$1,485.13   | \$1,534.47 | \$1,576.36 | \$1,618.25 | \$1,660.14 |
|    | 48"  | \$1,372.99                                   | \$1,414.37 | \$1,455.76 | \$1,497.14 | \$1,538.53   | \$1,587.88 | \$1,629.76 | \$1,671.65 | \$1,713.54 |
| 텡  | 60"  | \$1,426.39                                   | \$1,467.78 | \$1,509.16 | \$1,550.54 | \$1,591.92   | \$1,641.29 | \$1,683.18 | \$1,725.05 | \$1,766.94 |
| ă  | 72"  | \$1,479.80                                   | \$1,521.18 | \$1,562.57 | \$1,603.95 | \$1,645.34   | \$1,694.68 | \$1,736.57 | \$1,778.46 | \$1,820.35 |
| 7  | 84"  | \$1,533.20                                   | \$1,574.58 | \$1,615.97 | \$1,657.35 | \$1,698.74   | \$1,748.09 | \$1,789.97 | \$1,831.86 | \$1,873.75 |
|    | 96"  | \$1,586.61                                   | \$1,627.99 | \$1,669.37 | \$1,710.76 | \$1,752.13   | \$1,801.50 | \$1,843.39 | \$1,885.27 | \$1,927.14 |
|    | 108" | \$1,640.00                                   | \$1,681.39 | \$1,722.78 | \$1,764.16 | \$1,805.55   | \$1,854.89 | \$1,896.78 | \$1,938.67 | \$1,980.56 |
|    | 120" | \$1,693.41                                   | \$1,734.79 | \$1,776.18 | \$1,817.56 | \$1,858.95   | \$1,908.29 | \$1,950.18 | \$1,992.07 | \$2,033.96 |
|    | 132" | \$1,746.82                                   | \$1,788.21 | \$1,829.58 | \$1,870.97 | \$1,912.34   | \$1,961.71 | \$2,003.59 | \$2,045.47 | \$2,087.36 |
|    | 144" | \$1,800.22                                   | \$1,841.60 | \$1,882.99 | \$1,924.37 | \$1,965.76   | \$2,015.10 | \$2,057.00 | \$2,098.89 | \$2,140.77 |

#### DIRECT MOUNT ASSEMBLED PRICING

Includes stock fabric (see pages 33-34 for all fabric options), tube, roller mechanism, brackets, bracket covers, motor, Diamond remote or wall swith, & bottom rail with end caps. Designer fabrics +20%. Exclusive fabrics +40%. Side channels are additional. Freight is additional.

|   |      |  |            |            |            | WIDTH  |            |            |            |            |
|---|------|--|------------|------------|------------|--|------------|------------|------------|------------|
|   |      | 50 mm diameter tube included. +20% for 60 mm |            |            |            | 60 mm diameter tube included.and recommended at these widths |            |            |            |            |
|   |      | 24"  | 36"        | 48"        | 60"        | 72"  | 84"        | 96"        | 108"       | 120"       |
|   | 24"  | \$1,239.36                                   | \$1,266.74 | \$1,294.12 | \$1,321.50 | \$1,348.86   | \$1,384.20 | \$1,412.10 | \$1,439.99 | \$1,467.87 |
|   | 36"  | \$1,292.77                                   | \$1,320.14 | \$1,347.52 | \$1,374.90 | \$1,402.27   | \$1,437.60 | \$1,465.50 | \$1,493.39 | \$1,521.28 |
|   | 48"  | \$1,346.18                                   | \$1,373.55 | \$1,400.91 | \$1,428.29 | \$1,455.67   | \$1,491.02 | \$1,518.90 | \$1,546.79 | \$1,574.68 |
| 팀 | 60"  | \$1,399.57                                   | \$1,426.95 | \$1,454.33 | \$1,481.70 | \$1,509.07   | \$1,544.42 | \$1,572.31 | \$1,600.20 | \$1,628.08 |
| Ä | 72"  | \$1,452.98                                   | \$1,480.35 | \$1,507.73 | \$1,535.11 | \$1,562.49   | \$1,597.81 | \$1,625.72 | \$1,653.60 | \$1,681.49 |
|   | 84"  | \$1,506.39                                   | \$1,533.76 | \$1,561.12 | \$1,588.50 | \$1,615.88   | \$1,651.23 | \$1,679.11 | \$1,707.01 | \$1,734.89 |
|   | 96"  | \$1,559.78                                   | \$1,587.16 | \$1,614.54 | \$1,641.91 | \$1,669.28   | \$1,704.63 | \$1,732.52 | \$1,760.40 | \$1,788.30 |
|   | 108" | \$1,613.19                                   | \$1,640.56 | \$1,667.94 | \$1,695.32 | \$1,722.70   | \$1,758.03 | \$1,785.93 | \$1,813.81 | \$1,841.70 |
|   | 120" | \$1,666.60                                   | \$1,693.97 | \$1,721.34 | \$1,748.72 | \$1,776.10   | \$1,811.44 | \$1,839.33 | \$1,867.22 | \$1,895.10 |
|   | 132" | \$1,719.99                                   | \$1,747.37 | \$1,774.76 | \$1,802.12 | \$1,829.49   | \$1,864.84 | \$1,892.73 | \$1,920.61 | \$1,948.51 |
|   | 144" | \$1,773.41                                   | \$1,800.77 | \$1,828.15 | \$1,855.53 | \$1,882.91   | \$1,918.24 | \$1,946.14 | \$1,974.02 | \$2,001.91 |



## ROLLER SHADES & ROMANS APOLLO BASIC | MERCURY DECORATIVE | ATLANTIS HEAVY DUTY | ROLLER SHADE FABRIC | RBS | RBS XL | BCS | ENDEAVOR

|         | COMPONENT  | PRICE       |
|---------|--|-------------|
|         | Aluminum Tube, 19' <b>815019-00</b> 50mm for shades up to 72"                | \$16.34/ft. |
| (m) (m) | <b>816019-00</b> 60mm for shades up to 144"                                  | \$20.23/ft. |
| 63      | 82CL01-25 Left<br>82CR01-25 Right<br>Standard Ceiling/Wall<br>Idler Brackets | \$59.85 ea. |
|         | <b>820003-25</b> Middle Adjustable Ceiling Cassette Idler Bracket            | \$73.25 ea. |
|         | 82CR00-25 Left<br>82CR00-25 Right<br>Standard Ceiling/Wall<br>Motor Bracket  | \$36.39 ea. |
|         | <b>820004-25</b> Middle Adjustable Ceiling Connecting Bracket                | \$61.54 ea. |
|         | <b>820005-25</b> Middle Adjustable Ceiling Cassette Connecting Bracket       | \$67.02 ea. |
|         | <b>810319-25</b> Cassette Cover, 19'   | \$16.71/ft. |
|         | 830001-25<br>Bracket End Cap   | \$4.38 ea.  |
|         | <b>830002-25</b><br>Middle Bracket Cover                                     | \$4.18 ea.  |
|         | <b>810219-25</b> Bottom Rail   | \$6.02/ft.  |
| 1       | 810001-25<br>Weight Insert<br>for bottom rail                                | \$9.19/ft.  |
|         | 810019-25<br>Adhesive Tape<br>for bottom rail and tube<br>attachment         | \$2.87/ft.  |
|         | 830004-25<br>End Cap for bottom rail   | \$1.40 ea.  |
|         | 810000-00<br>Brush for bottom rail   | \$2.50/ft.  |
|         | 810119-25<br>One Piece Inside Mount<br>Side Channel, 19'                     | \$16.34/ft. |

|          | NOLLEN STINDE TY   | ABRIC   RBS   RBS XL   BCS   | TENDEAVO                 |
|----------|--|--|--------------------------|
| ATLANTIS |  | COMPONENT  | PRICE                    |
| •        |  | 2 Piece Outside Mount<br>Side Channel<br><b>71619-25</b> Bottom<br><b>71719-25</b> Top                           | \$8.29/ft.<br>\$7.14/ft. |
| •        |  | <b>79002-25</b> Brush for side channel   | \$0.86/ft.               |
| •        | N. Contraction of the contractio | <b>62901-25</b> Forest Tubular Motor built-in RF receiver, 35mm, 110v, 6 Nm                                      | \$738.09 ea.             |
| •        |  | <b>835000-00</b><br>50mm Motor Adaptor   | \$34.81 ea.              |
| •        | 6  | <b>835001-00</b><br>50mm Idler   | \$3.44 ea.               |
| •        |  | 835002-00<br>50mm Connector Idler  | \$3.44 ea.               |
| •        |  | <b>835003-00</b><br>50mm Adjustable Idler  | \$42.89 ea.              |
| •        |  | <b>836000-00</b><br>60mm Motor Adaptor   | \$40.56 ea.              |
|          | (5°  | <b>836001-00</b><br>60mm Idler   | \$5.57 ea.               |
|          |  | <b>52931-25D</b> white<br><b>59D</b> black +10%<br>Diamond Remote<br>RF, 15 channel w/ holder<br>Range 98'       | \$434.19 ea.<br>1/box    |
| •        |  | <b>52933-25</b> white<br><b>59</b> black +10%<br>Diamond Wall Switch<br>2 channel                                | \$213.73 ea.<br>1/box    |
|          | COMING SOON!   | <b>52960-25</b> white<br><b>59</b> black +10%<br>EasyTouch Remote RF,<br>6 channel                               | \$303.93 ea.<br>1/box    |
| •        | 1  | <b>52947-25</b> Wireless Connector One-way transmitter to control drapery by third party app or home automation. | \$268.91 ea.<br>1/box    |


SEE PAGE 33-34 FOR FABRIC OPTIONS.

#### **STOCK ROLLER SHADE FABRICS**

OUR STOCK ROLLER SHADE FABRIC PROGRAM is designed to offer you design trends in each of three categories - screens, light filtering, and blackout. We believe you will find a color and performance factor to meet your needs within this offering. Fabrics were also selected to work together in a single color palette when you need to pair a screen or light filtering fabric with a blackout. This is helpful when using a double roller shade system or when a single room has a variety of shading requirements.

All fabrics are suitable for any of our roller shade systems.

Fabric images are a close representation, but for best results please email sales@forestdh.com to order a swatch card.



#### **SCREENS**

With two openness factors, 3% and 5%, our screen collection offers the ideal solution for all needs in terms of heat and/or light management. Screen fabrics are made of high-quality polyester yarns for strength and durability.

Flame retardant - 118 in. wide





WHITE 74002-99



WHITE CREAM 74004-97



BEIGE CREAM 74020-81



WHITE GREY 74002-18



BLACK GREY 74003-55



BLACK 74002-59

## **ROLLER SHADES & ROMANS**

**FOREST** 

APOLLO BASIC | MERCURY DECORATIVE | ATLANTIS HEAVY DUTY | ROLLER SHADE FABRIC | RBS | RBS XL | BCS | ENDEAVOR





WHITE 75001-04



CREAM 75001-16



SAND 75001-17



MIST 75001-18



LIGHT FILTERING

Our light filtering collection offers transparent fabric that filters the light in a delicate way. The inspired fabric is available in a range of timeless colors.

Flame retardant - 94 in. wide

SLATE 75001-19

**BLACKOUT** 

Our blackout fabric has a flocked backing which gives the back side of the fabric a soft textile appeal. With this fabric the room is completely darkened.

Flame retardant - 110 in. wide



BLACK 75001-20







WHITE 75002-04



CREAM 75002-16



SAND 75002-17



MIST 75002-18



SLATE 75002-19



BLACK 75002-20





Scan for more information on the FOREST RBS Roman Blind System





### **RBS** ROMAN BLIND SYSTEM

- The most durable and functional roman blind system on the market. RBS includes integrated Velcro tape so the fabric can be easily attached and removed.
- Aluminum, white, powder coated extrusion. Best suited for light to medium weight fabrics in contract or residential applications.
- Maximum weights:
- 1:4 gear up to 18 lbs.
- 1:2 gear up to 14 lbs.
- 1:1 gear up to 10 lbs.
- Includes child safety device and warning label. A motorized option is also available on pages 37-38.

### ASSEMBLED PRICING

Includes headrail with integrated Velcro tape, cord roll supports, wall or ceiling brackets, counterweight (if requested), chain, child safety tension device & warning label. When ordering, please specify chain drop length, wall or ceiling mount, control side, and number of cord roll supports needed. Freight is additional.

| RBS ROMAN BLIND SYSTEM | first 4 feet | ea. add'l inch |
|------------------------|--------------|----------------|
| White                  | \$159.39     | \$3.36         |



## **ROLLER SHADES & ROMANS**

APOLLO BASIC | MERCURY DECORATIVE | ATLANTIS HEAVY DUTY | ROLLER SHADE FABRIC | RBS | RBS XL | BCS | ENDEAVOR

| RBS |                      | COMPONENT   | PRICE   | RBS |  | COMPONENT  | PRICE  |
|-----|----------------------|---|---|-----|--|--|--|
| •   | 11/2"                | 41019-25<br>RBS Headrail with<br>integrated Velcro tape<br>19' x 10 rails/bundle<br>bundle = 190'       | \$9.19/ft.  | •   |  | <b>49008-25</b><br>Shade Leveler   | \$0.67 ea. 19 \$0.57 ea. /box of 1000                              |
| •   |                      | 49010-25<br>RBS Cord Roll Support<br>w/ quick lock, 12' drop  | \$8.80 ea. **<br>\$7.99 ea.<br>/box of 100                            | •   |  | <b>39007-25</b> Velcro Tape 27 yds. per roll   | \$34.21/roll   |
| •   |                      | Control Unit w/ End Cap & Retaining Ring heavy duty, self-braking 42311-25                              | \$20.47 ea. 16<br>\$17.06 ea.<br>/box of 100                          | •   |  | <b>49006-25</b> Fiberglass Spines, 19' 3/16" diameter  | \$0.63/ft. 16 \$0.55/ft. /bundle of 250                            |
|     | •                    | 1:4 gear to 18 lbs.<br><b>42312-25</b><br>1:2 gear to 14 lbs.<br><b>42310-25</b><br>1:1 gear to 10 lbs. |   | •   |  | <b>49014-25</b><br>Plastic Snap Ring   | \$0.15 ea. 16 \$0.12 ea. /box of 5000                              |
| •   |                      | <b>41119-90</b><br>19' Rod<br>aluminum 3/16" x 3/16"  | \$3.25/ft. 🏲<br>\$2.71/ft.<br>/bundle of 5                            | •   |  | <b>49013-25</b> Plastic Ring Cord Guide  | \$0.15 ea. 16 \$0.12 ea. /box of 5000                              |
| •   |                      | <b>49005-25</b> Counterweight, 19' aluminum 1" x 1/8"   | \$3.01/ft. 59<br>\$2.39/ft.<br>/bundle of 20                          | •   | de la constant de la  | Endless Chain<br>25 white plastic or 90 nickel<br><b>49020-25, 90,</b> 29"<br><b>49021-25, 90,</b> 39" | \$2.69 ea.<br>\$3.13 ea.   |
| •   |                      | <b>31116-25</b> Velcro Profile w/Hook Tape, 13.1'   | \$5.72/ft. 16 \$4.75/ft. /bundle of 20                                |     | A Company of the Comp | 49022-25, 90, 49"<br>49023-25, 90, 59"<br>49024-25, 90, 69"<br>49025-25, 90, 79"<br>49026-25, 90, 89"  | \$3.87 ea.<br>\$4.30 ea.<br>\$4.53 ea.<br>\$4.66 ea.<br>\$4.81 ea. |
| •   |                      | <b>43202-25</b><br>Swivel Wall Bracket  | \$2.76 ea. \$\frac{1}{2}\$\$ \$2.30 ea. \$\frac{1}{2}\$\$ /box of 100 |     |  | <b>49027-25, 90,</b> 99"   | \$5.22 ea.   |
| •   |                      | <b>43003-25</b><br>Swivel Ceiling Bracket   | \$3.11 ea. 🏲<br>\$2.59 ea.<br>/box of 100                             | •   | S  | <b>76047-90</b><br>Metal Ball Chain Stopper  | \$0.67 ea.   |
| •   |                      | <b>43033-25</b><br>Klick Wall Bracket   | \$3.11 ea. 169<br>\$2.59 ea.<br>/box of 100                           | •   |  | <b>79005-00</b> Clear Ball Chain Stopper   | \$1.34 ea.   |
| •   | logal and the second | <b>43034-25</b><br>Hidden Klick Multi Bracket   | \$3.11 ea. 🎬<br>\$2.59 ea.<br>/box of 100                             |     | 5  |  | \$1.12 ea.<br>/box of 500  |
| •   |                      | <b>43004-25</b><br>Klick Ceiling Bracket  | \$3.11 ea. 166<br>\$2.59 ea.<br>/box of 100                           | •   |  | <b>49501-00</b> Tension Device For child safety  | \$10.32 ea. 🗃<br>\$8.59 ea./box 250                                |

📸 BREAK PACK PRICING 🕆 - Prices with this designation indicate a 20% up charge for broken pack quantities.

<sup>•</sup> Standard item in assembled sets.





Scan for more information on the FOREST RBS Motorized System





**NEW!** OPERATE RBS BLINDS WITH BOND BRIDGE PRO!

#### 52955-25

Bond Bridge Pro \$379.00 No discounts on this item

## **RBS** MOTORIZED ROMAN BLIND SYSTEM

- The most durable and functional roman blind system on the market. RBS Motorized includes integrated Velcro tape so the fabric can be easily attached and removed.
- Aluminum, white, powder coated extrusion. Best suited for light weight fabrics in contract or residential applications.
- Maximum weight is 10 lbs with a maximum width of 84".
- The motor and lithium iOn battery each include a 1 year warranty.

### ASSEMBLED PRICING

Includes headrail with integrated Velco tape, cord roll supports, brackets, counterweight (if requested), motor and remote or wall switch. When ordering, please specify motor side, wall or ceiling mount, and number of cord roll supports needed. Freight is additional.

RBS MOTORIZED ROMAN BLIND SYSTEM first 4 feet ea. add'l inch Lithium iOn Battery Motor \$960.33 \$3.37





APOLLO BASIC | MERCURY DECORATIVE | ATLANTIS HEAVY DUTY | ROLLER SHADE FABRIC | RBS | RBS XL | BCS | ENDEAVOR

|            | COMPONENT  | PRICE                                       | RBS MOT    | COMPONENT   | PRICE                                   |
|------------|--|---|------------|---|---|
| 11/2"      | 41019-25<br>RBS Headrail with<br>integrated Velcro tape<br>19' x 10 rails/bundle | \$9.19/ft.                                  |            | <b>49008-00</b><br>Shade Leveler  | \$0.67 ea. 16                           |
| 1 3/8"     | bundle = 190' 49010-25   | \$8.80 ea. 🍟                                |            | <b>39007-25</b> Velcro Tape 27 yds. per roll  | \$34.21/roll                            |
| W. Company | RBS Cord Roll Support<br>w/ quick lock, 12' drop                                 | \$7.99 ea.<br>/box of 100                   | •          | <b>49006-25</b> Fiberglass Spines, 19' 3/16" diameter   | \$0.63/ft. 16                           |
|            | <b>62913-25</b> RBS End Caps left & right  | \$2.04/set of 2                             |            | 49014-25<br>Plastic Snap Ring   | \$0.15 ea. 16 \$0.12 ea. //box of 5000  |
|            | <b>41119-90</b><br>19' Rod<br>aluminum 3/16" x 3/16"                             | \$3.25/ft. 16<br>\$2.71/ft.<br>/bundle of 5 |            | <b>49013-25</b> Plastic Ring Cord Guide   | \$0.15 ea. 16 \$0.12 ea. 7 /box of 5000 |
|            | <b>49005-25</b> Counterweight, 19' aluminum 1" x 1/8"                            | \$3.01/ft. 🍟<br>\$2.39/ft.<br>/bundle of 20 | F 8 1/2" − | 62910-25  RBS Tubular Lithium  Motor, 1-year warranty 24 V, includes plug   | \$514.34 ea.<br>1/box                   |
|            | <b>43202-25</b><br>Swivel Wall Bracket   | \$2.76 ea. 😭<br>\$2.30 ea.<br>/box of 100   |            | 62912-25 Lithium Battery & Adaptor  | \$308.11 ea.<br>1/box                   |
|            | <b>43003-25</b> Swivel Ceiling Bracket   | \$3.11 ea. 🍟<br>\$2.59 ea.<br>/box of 100   |            | includes USB charging cable  62911-25 Remote for Lithium Motor  | \$85.11 ea.<br>1/box                    |
|            | <b>43033-25</b><br>Klick Wall Bracket  | \$3.11 ea. 169<br>\$2.59 ea.<br>/box of 100 |            | 15 channel w/ holder 52947-25   | \$268.91 ea.                            |
|            | <b>43034-25</b><br>Hidden Klick Multi Bracket                                    | \$3.11 ea. 🏲<br>\$2.59 ea.<br>/box of 100   | •          | Wireless Connector One-way transmitter to control drapery by third party app or by home auto- mation. Use with Forest Shuttle & tubular motors. | 1/box                                   |
|            | <b>43004-25</b> Klick Ceiling Bracket  | \$3.11 ea. 16<br>\$2.59 ea.<br>/box of 100  |            | <b>52953-25</b><br>Smart Plug   | \$122.44 ea.<br>1/box                   |

👸 BREAK PACK PRICING 🧺 - Prices with this designation indicate a 20% up charge for broken pack quantities.

<sup>•</sup> Standard item in assembled sets.





Scan for more information on the FOREST RBS XL Roman Blind System



### **RBS XL** ROMAN BLIND SYSTEM

- Aluminum, white, powder coated extrusion. Best suited for light to medium weight fabrics in contract or residential applications.
- Includes integrated Velcro tape so the fabric can be easily attached and removed.
- Maximum weight is a 1:4 gear which will pull up to 24 lbs.
- Includes child safety device and warning label.

### ASSEMBLED PRICING

Includes headrail with integrated Velcro tape, cord roll supports, wall or ceiling brackets, counterweight (if requested), chain, child safety tension device and warning label. When ordering, please specify chain drop length, wall or ceiling mount, control side, and number of cord roll supports needed. Freight is additional.

| RBS XL ROMAN BLIND SYSTEM | first 4 feet | ea. add'l inch |
|---------------------------|--------------|----------------|
| White                     | \$193.60     | \$4.27         |





APOLLO BASIC | MERCURY DECORATIVE | ATLANTIS HEAVY DUTY | ROLLER SHADE FABRIC | RBS | RBS XL | BCS | ENDEAVOR

| RBS XL |       | COMPONENT  | PRICE  | RBS XL |  | COMPONENT  | PRICE  |
|--------|-------|--|--|--------|--|--|--|
| •      | 21/4" | 44019-25 RBS XL Headrail with integrated Velcro tape 19' x 10 rails/bundle bundle = 190' | \$13.55/ft.                                  | •      |  | <b>39007-25</b> Velcro Tape 27 yds. per roll   | \$34.21/roll   |
|        | 2"    |  |  | •      |  | <b>49006-25</b> Fiberglass Spines, 19' 3/16" diameter  | \$0.63/ft. 🖰<br>\$0.55/ft.<br>/bundle of 250                                     |
| •      | E     | <b>44003-25</b><br>RBS XL Cord Roll Support  | \$11.84 ea. 😭<br>\$9.86 ea.<br>/box of 100   | •      |  | <b>49014-25</b> Plastic Snap Ring  | \$0.15 ea. 16<br>\$0.12 ea.<br>/box of 5000                                      |
|        |       | <b>44311-25</b> RBS XL Control Unit w/ End Cap & Screw 1:4 gear to 24 lbs.               | \$28.46 ea. 🈭<br>\$23.72 ea.<br>/box of 100  | •      |  | <b>49013-25</b> Plastic Ring Cord Guide  | \$0.15 ea. 16 \$0.12 ea. /box of 5000  |
| •      |       | <b>41119-90</b><br>19' Rod<br>aluminum 3/16" x 3/16"                                     | \$3.25/ft. 🈭<br>\$2.71/ft.<br>/bundle of 5   | •      | of the second  | Endless Chain<br>25 white plastic or 90 nickel<br><b>49020-25, 90,</b> 29"   | l<br>\$2.69 ea.  |
| •      |       | <b>49005-25</b> Counterweight, 19' aluminum 1" x 1/8"                                    | \$3.01/ft. 15 \$2.39/ft. /bundle of 20       | -      | And the state of t | <b>49021-25, 90,</b> 39"<br><b>49022-25, 90,</b> 49"<br><b>49023-25, 90,</b> 59"<br><b>49024-25, 90,</b> 69"<br><b>49025-25, 90,</b> 79"<br><b>49026-25, 90,</b> 89" | \$3.13 ea.<br>\$3.87 ea.<br>\$4.30 ea.<br>\$4.53 ea.<br>\$4.66 ea.<br>\$4.81 ea. |
|        |       | <b>31116-25</b> Velcro Profile w/Hook Tape, 13.1'  | \$5.72/ft. *** \$4.75/ft. /bundle of 20      |        |  | <b>49027-25, 90,</b> 99"   | \$5.22 ea.   |
|        |       | <b>44004-90</b><br>RBS XL Ceiling Bracket<br>nickel plated                               | \$4.52 ea. 16<br>\$3.77 ea.<br>/box of 100   | •      | S  | <b>76047-90</b><br>Metal Ball Chain Stopper  | \$0.68 ea.   |
|        |       | <b>44033-90</b><br>RBS XL Wall Bracket<br>nickel plated                                  | \$11.84 ea. 😭<br>\$9.86 ea.<br>/box of 100   | •      | C  | <b>79005-00</b><br>Clear Ball Chain Stopper  | \$1.34 ea. 12 \$1.12 ea. /box of 500   |
|        | 6     | <b>49008-25</b><br>Shade Leveler   | \$0.68 ea. 169<br>\$0.55 ea.<br>/box of 1000 | •      |  | <b>49501-00</b> Tension Device For child safety  | \$10.32 ea. 16 \$8.59 ea./box 250  |

👸 BREAK PACK PRICING 👸 - Prices with this designation indicate a 20% up charge for broken pack quantities.

<sup>•</sup> Standard item in assembled sets.





Scan for more information on the FOREST BCS Blind Contract System





**NEW!** OPERATE BCS AC **ROMAN BLINDS WITH BOND BRIDGE PRO!** 

#### 52955-25

Bond Bridge Pro \$379.00 No discounts on this item

### **BCS** BLIND CONTRACT SYSTEM

- A heavy duty motorized blind system best suited for medium to heavy weight draperies.
- Aluminum, white, powder coated extrusion.
- Maximum recommended weight is 45 lbs per shade using the AC motor and 8.75 lbs per cord roll. Maximum width is 120".
- Maximum recommended weight is 16 lbs. per shade using the Lithium iOn motor.
- Ultra quiet <44dB and easy to install.
- The Forest BCS AC tubular motor includes a 10 year warranty. The Lithium iOn tubular motor includes a 3 year warranty.

### ASSEMBLED PRICING

Includes headrail, cord roll supports, brackets, counterweight (if requested), Velcro profile, motor and Diamond Sense remote, wall switch or EasyTouch remote. When ordering, please specify motor side, wall or ceiling mount, and number of cord roll supports needed. Freight is additional.

| BCS BLIND CONTRACT SYSTEM | first 4 feet | ea. add'l foot |
|---------------------------|--------------|----------------|
| AC Motor                  | \$1,515.15   | \$105.20       |
| Lithium iOn Battery Motor | \$985.38     | \$105.20       |





APOLLO BASIC | MERCURY DECORATIVE | ATLANTIS HEAVY DUTY | ROLLER SHADE FABRIC | RBS | RBS XLS | BCS | ENDEAVOR

| 5      |  |   | 10   |   |
|--------|--|---|--|---|
| BCS MO | COMPONENT  | PRICE   | COMPONENT COMPONENT  | PRICE   |
| 2.5    | in. 61019-25  BCS Headrail  white 19' aluminum extrusion     | \$15.21/ft.                                   | 49008-00<br>Shade Leveler  | \$0.68 ea. 16<br>\$0.55 ea.<br>/box of 1000   |
| 3 in.  |  |   | <b>61125-25</b> BCS Velcro 7/8" x 4'   | \$19.98/ft. 19.98/ft. 19.98/ft. /bundle of 25 |
|        | 61119-25<br>BCS 8-Angle Tube, 19'                            | \$6.41/ft.                                    | 62901-25 Forest Tubular Motor built-in RF receiver, 35mm (1 3/8"), 110v, 6 Nm  | \$738.09 ea.<br>1/box                         |
|        | <b>62309-25</b> BCS End Caps left & right                    | \$7.46 ea. 15<br>\$6.23 ea.<br>/box of 25     | 68002-25  1.8 Nm Tubular Lithium iOn Motor, 3-year warranty Use with Forest controls   | \$208.32 ea.<br>1/box                         |
|        | <b>49006-25</b> Fiberglass Rod, 19'                          | \$0.63/ft. 1998 \$0.55/ft. 1999 bundle of 250 | <b>78003-25</b> Micro USB Charging Cable for 68000-25 and 68002-25   | \$26.41 ea                                    |
|        | <b>49005-25</b> Counterweight, 19' aluminum 1" x 1/8"        | \$3.01/ft. 16 \$2.39/ft. /bundle of 20        | 52931-25D white<br>59D black +10%<br>Diamond Sense Remote RF,<br>15 channel w/ holder, Range 9                                       | \$434.19 ea.<br>1/box                         |
|        | <b>62000-25</b> BCS Cord Roll House & Drum contains 18' cord | \$74.59 ea. 😭<br>\$62.17 ea.<br>/box of 25    | 52933-25 white 59 black +10% Diamond Sense Wall Switch 2 channel   | \$213.73 ea.<br>1/box                         |
|        | <b>62200-25</b> BCS Tube Support place on open end of tube   | \$37.68 ea. 🍟<br>\$31.40 ea.<br>/box of 25    | Use with 68002-25  52960-25 white 59 black +10% EasyTouch Remote RF,   | \$303.93 ea.<br>1/box                         |
| o die  | <b>63001-25</b> BCS Wall/Ceiling Easy Mount Bracket          | \$21.93 ea. 🈭<br>\$19.30 ea.<br>/box of 25    | 6 channel Use with 68002-25  52947-25 Wireless Connector   | \$268.91 ea.<br>1/box                         |
|        | <b>62100-25</b> BCS Center Support 2" x 2.25"                | \$21.79 ea. 🈭<br>\$18.27 ea.<br>/box of 25    | One-way transmitter to contro<br>drapery by third party app or b<br>home automation. Use with<br>Forest Shuttle & tubular<br>motors. |   |

😭 BREAK PACK PRICING 😭 - Prices with this designation indicate a 20% up charge for broken pack quantities.

<sup>•</sup> Standard item in assembled sets.







# **ENDEAVOR** BUILD YOUR OWN MOTORIZED ROMANS

- Our Endeavor system allows you to make your own Romans and use the same controls as your motorized drapery hardware.
- 1 1/2" / 38mm tube with a 1.8 Nm tubluar motor. Recommended maximum weight per shade is 16 lbs.
- Motor includes crown and drive.
- Easy charging with a usb-c cable included in your kit.

### KIT PRICING

Includes 1 1/2" / 38mm tube, motor, drive, crown, end plug, brackets, clips (4 for the first 4 feet and 1 per each additional foot), charging cable and Forest Diamond Sense remote, wall switch or EasyTouch remote. Freight is additional.

| ENDEAVOR BUILD YOUR OWN   | first 4 feet | ea. add'l foot |
|---------------------------|--------------|----------------|
| Lithium iOn Battery Motor | \$755.59     | \$8.30         |



**FOREST** 

# ROLLER SHADES & ROMANS APOLLO BASIC | MERCURY DECORATIVE | ATLANTIS HEAVY DUTY | ROLLER SHADE FABRIC | RBS | RBS XLS | BCS | ENDEAVOR

|   | COMPONENT  | PRICE   | ENDAEVOR       | COMPONENT   | PRICE                                 |
|---|--|---|----------------|---|---------------------------------------|
|   | <b>71119-90</b><br>1 1/2" / 38mm<br>19' Tube, aluminum | \$5.84/ft.                                    |                | <b>49014-25</b> Plastic Snap Ring   | \$0.15 ea. 16 \$0.12 ea. /box of 5000 |
| 5 | <b>72309ED-25</b><br>End Plug                          | \$2.35 ea.                                    |                | <b>49013-25</b> Plastic Ring Cord Guide   | \$0.15 ea. 19 \$0.12 ea. /box of 5000 |
| 6 | <b>72306-25</b> Multi-Purpose Bracket steel, 2 pcs     | \$5.30/set<br>1 set/box                       | • COMING SOON! | 68002-25 1.8 Nm Tubular Lithium iOn Motor, 3-year warranty Use with Forest controls     | \$208.32 ea.<br>1/box                 |
|   | <b>43036-90</b> Soft Shade Roller Clip                 | \$12.30/bag of 5                              | •              | <b>78003-25</b> Micro USB Charging Cable for 68002-25                                   | \$26.41 ea                            |
|   | <b>49006-25</b> Fiberglass Spines, 19' 3/16" diameter  | \$0.63/ft. 16<br>\$0.55/ft.<br>/bundle of 250 |                | <b>52931-25D</b> white<br><b>59D</b> black +10%   | \$434.19 ea.<br>1/box                 |
|   | <b>49005-25</b> Bottom weight, 19' aluminum 1" x 1/8"  | \$3.01/ft. 19 \$2.39/ft. /bundle of 20        |                | Diamond Sense Remote RF,<br>15 channel w/ holder, Range<br>98'.                         | 1750X                                 |
|   | <b>49004-25</b> Cord for Blind System                  | \$0.47/ft.                                    |                | <b>52933-25</b> white<br><b>59</b> black +10%<br>Diamond Sense Wall Switch<br>2 channel | \$213.73 ea.<br>1/box                 |
|   | <b>49008-00</b><br>Shade Leveler                       | \$0.68 ea. 169<br>\$0.55 ea.<br>/box of 1000  | COMING SOON!   | 52960-25 white<br>59 black +10%<br>EasyTouch Remote RF,<br>6 channel                    | \$303.93 ea.<br>1/box                 |

🎬 BREAK PACK PRICING 🧺 - Prices with this designation indicate a 20% up charge for broken pack quantities.

<sup>•</sup> Standard item in assembled sets.



# DECORATIVE METAL

Our decorative metal collections offer the perfect combination of style and functionality. With a wide variety of designs from contemporary to traditional, and many stunning finishes, you are sure to find the right hardware for your room.


Fun Fact: Our collection names will tell you which country the hardware is from.

















DRESDEN POLE SETS, TRAVERSING AND CORDED





DEVENTER DECO POLE SETS AND TRAVERSING







STUTTGART RECTANGLE RAIL













1 1/8" Tavira Outdoor Pole Set in 59 Black

### TAVIRA POLE SET FINISHES XX = finish color



25 White



59 Black



### 1 1

# TAVIRA OUTDOOR POLE SETS

1 1/8" Aluminum Powder Coated Pole Sets Recommended weight is 4 lbs/ft. depending on application.



2031SMP-XX 1 1/8" Tavira Pole, 14' Cannot be spliced \$50.91/ft.



2130END-XX Tavira End Cap \$27.74 ea.



**2230CIR-XX**Tavira Closed Bracket \$72.60 ea.



**53412-XX** Inside Mount Bracket \$110.78 ea.

### METAL

FOREST\*

TAVIRA OUTDOOR | FARO SQUARE | GLASGOW ACRYLIC | LISBON | AVEIRO | PORTO | DRESDEN POLES, TRAVERSING & CORDED DEVENTER DECO POLES & TRAVERSING | FRANKFURT SQUARE RAIL | STUTTGART RECTANGLE RAIL | HANOVER TRAVERSING



1 1/8" Tavira Outdoor Traversing System in 89 Graphite

#### TAVIRA TRAVERSING FINISHES XX = finish color



White







81 Antique Bronze

89 95 Graphite Taupe

### **TAVIRA TRAVERSING**

- 1 1/8" outdoor designer traversing system for one- or two-way pinch pleat or ripplefold drapery. The EasyFlex system on page 20 is recommended for ripplefold drapery.
- Wall or ceiling mount. Maximum length is 19' and this system cannot be spliced.
- Maximum weight is 4 lbs per foot depending on application.

#### ASSEMBLED SETS

Include rail, end cap finial, carriers, end stop, masters, and wall or ceiling brackets. Indicate pinch pleat or ripplefold when ordering. Freight is additional.

| TAVIRA OUTDOOR TRAV | first 4 feet | ea. add'l foot |
|---------------------|--------------|----------------|
| Single              | \$681.48     | \$84.40        |

| TAVIRA |                         | COMPONENT  | PRICE                                      | TAVIRA |  | COMPONENT   | PRICE  |
|--------|-------------------------|--|--|--------|--|---|--|
| •      | 11/8"                   | 51419-XX<br>1 1/8" Aluminum Rail<br>19', cannot splice                           | \$19.34/ft.                                | •      |  | Two Piece Connected Snap<br>Carrier w/ Square Base, in<br>plastic sleeve.<br>Use 1 1/4" snap tape         | \$1.47 ea. 147 ea. 147 foll of 500   |
| •      | Ţ<br>1<br>1             | <b>53401-XX</b> Single Wall Bracket 3" P   | \$70.04 ea.<br>2/box                       |        |  | 2114-25, 59 black<br>60% fullness, 2 5/8" OC<br>2111-25, 59 black,<br>65 brown<br>80% fullness, 2 3/8" OC | Colors other<br>than white<br>+10%   |
| •      | 2 1/2"                  | 53402-XX<br>Extended Single Wall Bracket<br>4 3/4" P                             |  | •      |  | <b>52004-25</b><br>Low Profile Ball Bearing   | \$1.84 ea. \$1.51 ea. /box of 1000   |
| •      | T<br>1½"<br>⊥<br>⊢ 1" ⊢ | 53412-XX<br>Inside Mount Bracket   | \$110.78 ea.<br>2/box<br>\$25.56 ea.       | •      | 8.00                                     | B8809-23-00 Overlap R<br>B8809-24-00 Underlap L<br>59 black + 10%<br>Plastic Snap Master                  | \$15.46 ea. 16 \$12.86 ea. 16 16 16 16 16 16 16 16 16 16 16 16 16  |
| •      | T 3/4"                  | 25 white, 59 black Flush Ceiling Bracket Cannot use finials                      | \$25.56 ea.                                | •      |  | <b>52402-25</b> Overlap R <b>52404-25</b> Underlap L  | \$19.07 ea. 🍟<br>\$15.89 ea.   |
| •      | T<br>1 1 1/8"           | <b>52430-XX</b><br>End Cap Finial  | \$48.47 ea.<br>10/box                      |        | 10 0 0 0 0 0 0 0 0 0 0 0 0 0 0 0 0 0 0   | 59 black + 10%<br>Standard Multi-Functional<br>Master<br>Stainless Steel arms                             | /box of 100  |
| •      |                         | 2116-25<br>Easywave Square Carrier,<br>80% use with<br>9039-25 Easyflex End Hook | \$1.35 ea. 1000<br>\$1.12 ea.<br>\$1.1000  | •      | 10 a o o o o o o o o o o o o o o o o o o | 52402-25A Overlap R<br>52404-25A Underlap L<br>59A black + 10%<br>Standard Multi-Functional               | \$22.89 ea. 19 \$19.07 ea. /box of 100   |
| •      |                         | 9039-25<br>Easyflex End Hook   | \$0.36 ea. 19 \$0.29 ea. /box 1000         |        |  | Master w/ stainless steel snaps<br>and arms   |  |
| •      |                         | 9036-00<br>Easyflex Tape<br>3" wide, 9/16" spacing                               | \$5.24/yd. **<br>\$524.39<br>/roll 100 yds | •      |  | <b>V799-2-00</b><br>End Stop  | \$1.07 ea. \$1.07 ea. \$1.07 ea. \$1.07 ea. \$1.00 |





## **FARO SQUARE** COLLECTION

1 3/16" Square Pole Sets Recommended weight is 4 lbs/ft. depending on application.

# FARO FINISHES XX = finish color



Polished Chrome Satin

Brass



Satin Nickel




Antique Bronze Graphite



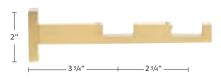
#### 2030SQP-XX 1 3/16" Faro Square Rod \$39.06/ft.



2230FRB-XX Faro Recess Wall Bracket \$45.14 ea.



2230FWB-XX Faro Wall Bracket \$68.05 ea.



2230FDB-XX Faro Double Wall Bracket \$111.10 ea.

### **METAL**



TAVIRA OUTDOOR | **FARO SQUARE** | GLASGOW ACRYLIC | LISBON | AVEIRO | PORTO | DRESDEN POLES, TRAVERSING & CORDED DEVENTER DECO POLES & TRAVERSING | FRANKFURT SQUARE RAIL | STUTTGART RECTANGLE RAIL | HANOVER TRAVERSING

### **FARO SQUARE COLLECTION**

Faro Square Pole, Square RIngs and Square Finial in 24 Satin Brass



Faro Square Pole, Round RIngs and Square Finial in 29 Satin Nickel



### FARO COLLECTION FINIALS AND RINGS



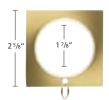
2130FSF-XX Faro Square Finial \$41.66 ea.



2130FCF-XX Faro Cube Finial \$51.39 ea.



**2030FSR-XX**Faro Square Ring \$11.11 ea.



2030FKR-XX Faro Round Ring \$12.85 ea.





# GLASGOW ACRYLIC COLLECTION

1 3/8" & 1 3/4" Acrylic Pole Sets Recommended weight is 4 lbs/ft. depending on application.

### GLASGOW FINISHES XX = finish color









Polished Chrome

23 Polished Brass

Satin

89 Graphite



### 3335AHP-00

1 3/8" Hollow Acrylic Pole, 10' \$43,61/ft

#### 3345AHP-00

1 3/4" Hollow Acrylic Pole, 14' 4" \$47.37/ft.



#### 3035RWB-XX

1 3/8" Recess Wall Bracket H: 1 7/8" P: 1" \$82.33 ea.

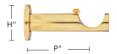
#### 3045RWB-XX

1 3/4" Recess Wall Bracket H: 2 1/4" P: 1" \$91.48 ea.



### 3035CYL-XX

1 3/8" Cylinder Bracket H: 2" P: 2 1/2" \$103.18 ea. This bracket is not available for 1 3/4" poles.



#### 3035CYE-XX

1 3/8" Extended Cylinder Bracket H: 2" P: 3 1/2"

\$123.82 ea.

### 3045CYE-XX

1 3/4" Extended Cylinder Bracket H: 2 1/2" P: 4" \$137.58 ea.



TAVIRA OUTDOOR | FARO SQUARE | GLASGOW ACRYLIC | LISBON | AVEIRO | PORTO | DRESDEN POLES, TRAVERSING & CORDED DEVENTER DECO POLES & TRAVERSING | FRANKFURT SQUARE RAIL | STUTTGART RECTANGLE RAIL | HANOVER TRAVERSING

### **GLASGOW ACRYLIC** COLLECTION



Clear Acrylic Glasgow Pole, Pillbox Finial with Polished Chrome Collar, Rings & Bracket



Clear Acrylic Glasgow Pole with Sphere Finial and Polished Brass Collar



Clear Acrylic Glasgow Pole, Cylinder Finial with Graphite Collar

### **GLASGOW COLLECTION COMPONENTS**



3035END-XX 1 3/8" Endcap Finial H: 1 3/4" P: 1"

\$60.34 ea.

#### 3045END-XX

1 3/4" Endcap Finial H: 2" P: 1 1/8" \$67.04 ea.



#### 3035BAL-XX

1 3/8" Sphere Finial H: 2 3/8" P: 3 7/8" \$173.52 ea.

### 3045BAL-XX

1 3/4" Sphere Finial H: 3" P: 4 3/4" \$192.80 ea.



#### 3035CIL-XX

1 3/8" Cylinder Finial H: 1 3/4" P: 4 1/4" \$173.51 ea.

#### 3045CIL-XX

1 3/4" Cylinder Finial H: 2 1/4" P: 5 1/8" \$192.79 ea.



#### 3035PIL-XX

\$151.11 ea.

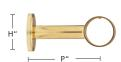
1 3/8" Pilbox Finial H: 2 1/4" P: 2 3/4" \$136.00 ea. 3045PIL-XX 1 3/4" Pilbox Finial H: 2 3/4" P: 3 1/2"



#### 3035CCB-XX

1 3/8" Closed Bracket H: 2" P: 2 1/2" \$123.82 ea 3045CCB-XX

1 3/4" Closed Bracket H: 2" P: 3" \$137.58 ea.



#### 3035CWB-XX

1 3/8" Extended Closed Bracket H: 2" P: 3 1/2" \$135.06 ea.

### 3045CWB-XX

1 3/4" Extended Closed Bracket H: 2" P: 4" \$150.07 ea.



#### 3035RIN-XX

O: 2 3/8" I: 2"

\$14.39 ea.

1 3/8" Flat Ring w/ Plastic Insert O: 2 1/2" I: 1 7/8" \$12.95 ea. 3045RIN-XX 1 3/4" Flat Ring w/ Plastic Insert



#### 3035CON-XX

1 3/8" Joining Bracket W: 2 1/2" \$69.34 ea. 3045CON-XX

1 3/4" Joining Bracket

H· 3 1/2" \$77.04 ea.





### **LISBON** COLLECTION

1 3/16" Brass Pole Sets with Finials or a French Return. Recommended weight is 4 lbs/ft. depending on application.

### LISBON FINISHES XX = finish color



Polished Chrome Polished Brass





Satin Brass



Rose Gold



Satin Nickel



Antique Bronze



36 Oil Rubbed Bronze



French Bronze



Graphite



2030SMP-XX 1 3/16" Brass Pole, 16' \$46.28/ft.



2230FRE-22,23,24,29 French Return Wall Bracket, P: 3 1/2" \$85.45 ea.



2230EFR-22,23,24,29 Extended French Return Wall Bracket, P: 6 1/2" \$88.54 ea.



2230FRA-22,23,24,29 Adaptor to make a double French return Use with 2230EFR-XX \$42.36 ea.



2230IRA-XX Irati Closed Wall Bracket & Support for French Return \$83.19 ea.



2230EIR-XX Extended Irati Closed Wall Bracket & Support for Extended French Return \$86.97 ea.



2230DIR- XX Double Irati Closed Wall Bracket & Support for Double French Return \$90.74 ea.



2230CIR- XX Irati Closed Ceiling Bracket \$72.60 ea.



2230TOL-XX Toledo Open Wall Bracket \$70.02 ea.



2230OIM-XX Open Inside Mount Bracket \$39.67 ea.

### **METAL**

FORES T

TAVIRA OUTDOOR | FARO SQUARE | GLASGOW ACRYLIC | **LISBON** | AVEIRO | PORTO | DRESDEN POLES, TRAVERSING & CORDED DEVENTER DECO POLES & TRAVERSING | FRANKFURT SQUARE RAIL | STUTTGART RECTANGLE RAIL | HANOVER TRAVERSING







32 Antique Bronze Pole with Velate Finial

### LISBON COLLECTION BY-PASS BRACKET & RING



2230BPB-XX By-Pass Bracket \$44.79 ea.



**2230BPR-XX**By-Pass Ring, with plastic liner \$6.11 ea.

### LISBON COLLECTION FINIALS, BATON, SPLICE & HOLDBACK



2130END-XX End Cap Finial \$27.74 ea.



2130ACR-XX Acrylic Ball Finial \$87.70 ea.



2130BLO-XX Block Finial \$69.58 ea.



2130CIL-XX Cilindro Finial \$77.56 ea.



2130INC-XX Inca Finial \$77.91 ea.



2130TIE-XX Tier Finial \$73.52 ea.



2130TOS-XX Toscana Finial \$58.06 ea.



2130VEL-XX Velate Finial \$77.91 ea.



2130SLA-XX Slant Finial \$56.31 ea.



26SWING-XX Swing Holdback \$97.60 ea.



2330SHR-XX Round Ring with plastic liner \$6.87 ea.



2330FRI-XX Flat Ring with plastic liner \$12.97 ea.



**2030SPL-23**Pole Splice
\$17.08 ea.



2130SWI-XX Swivel Corner Connector \$113.53 ea.



29MWAND-XX Metal Control Baton 40" \$101.40 ea. See all batons p. 19





Scan for more information on FOREST AVEIRO POLE SETS

### **AVEIRO** COLLECTION

1 3/16" Steel Pole Sets with Finials or a French Return.

### AVEIRO FINISHES XX = finish color











Recommended weight is 4 lbs/ft. depending on application.

Matte Black Shiny White 19' 16'

Bronze Brilliant Shiny Black 16'



2030SMP-XX 1 3/16" Steel Pole \$46.28/ft.



2230FRE-59,88 French Return Wall Bracket, P: 3 1/2" \$85.45 ea.



2230EFR-59,88 Extended French Return Wall Bracket, P: 6 1/2" \$88.54 ea.



2230FRA-59,88 Adaptor to make a double French return Use with 2230EFR-59,88 \$42.36 ea.



#### 2230IRA-XX Irati Closed Wall Bracket & Support for French Return \$83.19 ea.



2230CYL-XX Cylinder Wall Bracket \$113.73 ea.



### 2230EIR-XX

Extended Irati Closed Wall Bracket & Support for Extended French Return \$86.97 ea.



2230DCB-XX Cylinder Double Wall Bracket Not for use w/ grommets \$185.94 ea.



### 2230DIR- XX

Double Irati Closed Wall Bracket & Support for Double French Return \$90.74 ea.



2230CYC-XX Cylinder Ceiling Bracket \$126.16 ea.



2230CIR- XX

Irati Closed Ceiling Bracket \$72.60 ea.



2230OIM-XX Open Inside Mount Bracket \$39.67 ea.



TAVIRA OUTDOOR | FARO SQUARE | GLASGOW ACRYLIC | LISBON | AVEIRO | PORTO | DRESDEN POLES, TRAVERSING & CORDED DEVENTER DECO POLES & TRAVERSING | FRANKFURT SQUARE RAIL | STUTTGART RECTANGLE RAIL | HANOVER TRAVERSING





16 Stainless Steel Aveiro Pole with Acrylic Ball Finial



16 Stainless Steel Aveiro Pole with Pop Chrystal Finial

### **AVEIRO COLLECTION BY-PASS BRACKET & RING**



2230BPB-XX By-Pass Bracket \$44.79 ea.



2230BPR-XX By-Pass Ring, with plastic liner \$6.11 ea.

### AVEIRO COLLECTION FINIALS, BATON, SPLICE & HOLDBACK



2130END-XX End Cap Finial \$27.74 ea.



2130ACR-XX Acrylic Ball Finial \$87.70 ea.



2130CIL-XX Cilindro Finial \$77.56 ea.



2130INC-XX Inca Finial \$77.91 ea.



2130POP-XX Pop Finial \$67.19 ea.



2130PWC-XX Pop Crystal Finial \$94.31 ea.



2330FRI-XX Flat Ring w/ plastic liner \$12.97 ea.



33/8"

2130ROL-XX Steel Rollenbild Finial \$90.32 ea.

2030SPL-23

Pole Splice


\$17.08 ea.



2130ROL-00 Stainless 2130ROL-XXC Clear Rollenbild Finial \$104.90 ea.



2130SWI-XX Swivel Corner Connector \$113.53 ea.




2130VEL-XX Velate Finial \$81.95 ea.



29AWAND-16 Round Baton 40" \$106.65 ea. See all batons p. 19

29SWAND-16 Square Baton 40" \$112.30 ea. See all batons p. 19





Scan for more information on FOREST PORTO POLE SETS

## **PORTO 3/4" COLLECTION**

3/4" Wrought Iron Pole Sets Recommended weight is 4 lbs/ft. depending on application.

### PORTO FINISHES XX = finish color



33 Black Silver



Grey Copper



Sand Gold



38 Rust



Graphite Rust



59 Black



2020SIR-XX 3/4" Wrought Iron Pole, 13' \$9.50/ft.



2220CEI-XX 3/4" Ceiling Bracket \$33.20 ea.



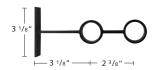
2220YOR-XX 3/4" York Single Open Bracket \$34.90 ea.



2220DYO-XX 3/4" York Double Open Bracket \$46.38 ea.



2220CYR-XX 3/4" York Wall/Ceiling Closed Bracket \$38.31 ea.



2220DCY-XX 3/4" York Double Wall Closed Bracket \$51.62 ea.



2220ILA-XX 3/4" Inside Mount Bracket \$20.16 ea.



3/4" Smooth Ring w/ Plastic Insert \$5.45 ea.





TAVIRA OUTDOOR | FARO SQUARE | GLASGOW ACRYLIC | LISBON | AVEIRO | **PORTO** | DRESDEN POLES, TRAVERSING & CORDED DEVENTER DECO POLES & TRAVERSING | FRANKFURT SQUARE RAIL | STUTTGART RECTANGLE RAIL | HANOVER TRAVERSING









### 3/4" PORTO COLLECTION FINIALS, BATON & SPLICE



**2120IEN-XX** 3/4" End Cap Finial \$14.30 ea.



**2120BOL-XX** 3/4" Bola Finial \$41.11 ea.



**2120EVE-XX** 3/4" Everest Finial \$38.64 ea.



**2120BER-XX** 3/4" Berry Finial \$25.98 ea.



2120CAR-XX 3/4" Caracola Finial \$41.10 ea.



**2120TRO-XX** 3/4" Troia Finial \$28.73 ea.



**2120MAR-XX** 3/4" Marte Finial \$25.98 ea.



**2020SPL-23** Pole Splice \$17.08 ea.



2120SWI-XX 3/4" Swivel Corner Connector \$71.70 ea.







Scan for more information on FOREST PORTO POLE SETS

## **PORTO 1 3/16" COLLECTION**

1 3/16" Wrought Iron Pole Sets Recommended weight is 4 lbs/ft. depending on application.

### PORTO FINISHES XX = finish color



33 Black Silver



35 Grey Copper



37 Sand Gold



38 Rust



40 Graphite Rust

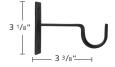


59 Black

### 2030SIR-XX 1 3/16" Wrought Iron Pole, 13' \$12.86/ft.



2230CEI-XX 1 3/16" Ceiling Bracket \$33.81 ea.



2230YOR-XX 1 3/16" York Single Open Bracket \$34.90 ea.

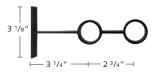


2230DYO-XX 1 3/16" York Double Open Bracket \$46.51 ea.



#### 2230CYR-XX 1 3/16" York Single Closed Bracket

\$38.40 ea.



### 2230DCY-XX

1 3/16" York Double Closed Bracket \$51.16 ea.



2230ILA-XX 1 3/16" Inside Mount Bracket \$21.72 ea.



2230FRT-59 1 3/16" French Return Bracket P: 3 3/8" \$43.10 ea.

### **METAL**

FOREST<sup>®</sup>

TAVIRA OUTDOOR | FARO SQUARE | GLASGOW ACRYLIC | LISBON | AVEIRO | **PORTO** | DRESDEN POLES, TRAVERSING & CORDED DEVENTER DECO POLES & TRAVERSING | FRANKFURT SQUARE RAIL | STUTTGART RECTANGLE RAIL | HANOVER TRAVERSING

33 Black Silver Porto Pole with French Return Bracket





35 Grey Copper Porto Pole with York Open Bracket and Caracola Finial



59 Black Porto Pole with Ball Finial and York Closed Bracket



### 1 3/16" PORTO COLLECTION FINIALS & BATON



**2130IEN-XX** 1 3/16" End Cap Finial \$16.28 ea.



**2130BAL-XX** 1 3/16" Ball Finial \$71.17 ea.



**2130BOL-XX** 1 3/16" Bola Finial \$71.17 ea.



**2130EVE-XX** 1 3/16" Everest Finial \$42.93 ea.



**2130BER-XX** 1 3/16" Berry Finial \$28.85 ea.



**2130CAR-XX** 1 3/16" Caracola Finial \$74.32 ea.



**2130TRO-XX** 1 3/16" Troia Finial \$31.91 ea.



**2130MAR-XX** 1 3/16" Marte Finial \$28.85 ea.



2330IRI-XX 1 3/16" Smooth Ring w/ Plastic Insert \$10.82 ea.



2330FRI-XX 1 3/16" Flat Ring w/ Plastic Insert \$12.97 ea.



**2030SPL-23**Pole Splice
\$17.08 ea.



2130SWI-XX 1 3/16" Swivel Corner Connector \$113.53 ea.







Scan for more information on FOREST DRESDEN POLE SETS

### **DRESDEN** COLLECTION

1 1/8" Brass Pole Sets with Finials or a French Return Recommended weight is 4 lbs/ft. depending on application.

### DRESDEN POLE SET FINISHES XX = finish color



22

Polished

Chrome

24

Satin

Brass



Satin

Nickel



Black



70 Bronze Matte



### **B801-28-XX** 1 1/8" Brass Pole, 16' 4" \$33.67/ft.



**B400-80-XX**Support Bracket for French Return \$202.18 ea.



B11950-28-XX Single Wall or Ceiling Bracket \$262.97 ea.



B122028-XX Inside Mount Bracket \$113.26 ea.



B11952-28-XX Double Wall Bracket \$364.11 ea.



B125930-XX Flat Ring w/ Eyelet Includes Plastic Insert \$14.22 ea.



B11598-28-L-XX B11598-28-R-XX not avail. in 70 Bronze Matte French Return, 3 1/8" P \$206.37 ea.



**B122928-XX**Swivel Elbow
\$215.35 ea.

### 2030SPL-23 Splice \$17.08 ea.

### **METAL**

FOREST<sup>®</sup>

TAVIRA OUTDOOR | FARO SQUARE | GLASGOW ACRYLIC | LISBON | AVEIRO | PORTO | **DRESDEN POLES**, TRAVERSING & CORDED DEVENTER DECO POLES & TRAVERSING | FRANKFURT SQUARE RAIL | STUTTGART RECTANGLE RAIL | HANOVER TRAVERSING



29 Satin Nickel Dresden Pole with French Return



22 Polished Chrome Dresden Pole with Ardea Finial and Socket



24 Satin Brass Dresden Pole with Napoli Finial



29 Satin Nickel Dresden Pole with Alassio Finial

### DRESDEN COLLECTION FINIALS



B124028-XX End Cap Finial \$56.65 ea.



B650-XX Verona Finial \$438.48 ea.



B690-XX Pescara Finial \$319.62 ea.



B610-XX Napoli Finial \$401.96 ea.



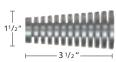
B3362-XX Alassio Finial \$323.64 ea.



**B660-22, 24, 29, 70** Roma Finial \$567.08 ea.



**B124128-XX** Alea Finial \$80.37 ea.



**B3521-28-XX** Iscia Finial \$277.76 ea.



**B3389-100**Ardea Finial \$540.64 ea. **B3389/1-XX**Socket for Ardea Finial \$108.72 ea.







### **DRESDEN** TRAVERSING

- 1 1/8" heavy duty hand or baton draw h-rail system for one- or two-way pinch pleat or ripplefold drapery.
- Wall or ceiling mount. See bracket count below.

Up to 60" = 2 brackets 121-180" = 4 brackets 61-120" = 3 brackets 181-240" = 5 brackets

- Maximum weight is 4 lbs per foot depending on application.
- Bendable Dresden Traversing can be curved and reversed curved using an 8" radius or continuous curve. An exact size template is required. See page 17-18 for more information.
- See Dresden Corded on pages 65-66 and Dresden Motorized on pages 105-108.

### ASSEMBLED PRICING

Includes rail, end cap finial, carriers, end stop, masters, wall or ceiling brackets, and 36" white fiberglass baton (See all batons page 19). Indicate pinch pleat or ripplefold when ordering. Freight is additional.

| DRESDEN TRAVERSING | first 4 feet      | ea. add'l foot |
|--------------------|-------------------|----------------|
| Single             | \$873.98          | \$133.31       |
| Double             | <b>\$1</b> 747 91 | \$266.39       |

Dresden Traversing in 223 Oak with 29 Satin Nickel Alassio Finial

### DRESDEN TRAVERSING FINISHES XX/XXX = finish color



22 Polished Chrome



24 Satin Brass



26 Brushed Gold



48 2 Matte S White N



29 Satin Nickel



59 Black



70 Bronze Matte



222 Beech poles only



223 Oak poles only



224 Walnut poles only

### DRESDEN TRAVERSING FINIALS



B124028-XX End Cap Finial \$56.65 ea.



B650-XX Verona Finial \$438.48 ea.



**B3389-100**Ardea Finial \$540.64 ea. **B3389/1-XX**Socket for Ardea Finial \$108.72 ea.



B690-XX Pescara Finial \$319.62 ea.



B610-XX Napoli Finial \$401.96 ea. not available in 48



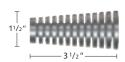
B3362-XX Alassio Finial \$323.64 ea.



**B660-22, 24, 29, 70** Roma Finial \$567.08 ea.



**B124128-XX** Alea Finial \$80.37 ea.



B3521-28-XX Iscia Finial \$277.76 ea. not available in 26






TAVIRA OUTDOOR | FARO SQUARE | GLASGOW ACRYLIC | LISBON | AVEIRO | PORTO | **DRESDEN TRAVERSING** & CORDED DEVENTER DECO POLES & TRAVERSING | FRANKFURT SQUARE RAIL | STUTTGART RECTANGLE RAIL | HANOVER TRAVERSING

|   | COMPONENT  | PRICE  | DRESDEN |   | COMPONENT   | PRICE  |
|---|--|--|---------|---|---|--|
| 1 1/8"                                      | B808-28-XX<br>1 1/8" Aluminum<br>H-Rail<br>19' 7"<br>B899-4-00<br>1 1/8" & 1 9/16"<br>Rail Connector | \$34.51/ft.<br>\$41.39/ft.<br>foiled 222,<br>223, 224<br>\$48.05 ea. | •       |   | Wheeled Connected Snap<br>Carriers on plastic strip<br>2207-25<br>60% fullness, 2 5/8" OC<br>2206-25<br>24 gold, 59 black, 65 brown,<br>90 silver<br>80% fullness, 2 3/8" OC<br>2205-25<br>100% fullness, 2 1/8" OC | \$2.37 ea. \$1.98 ea. /box of 500  Colors other than white +10%  |
| 17/s" — 31/s" —                             | B11670-XX<br>Single Wall Bracket   | \$178.02 ea.   | •       |   | 2208-25<br>120% fullness, 1 7/8" OC<br>52002-25<br>24 gold, 59 black,<br>65 brown, 90 silver + 10%  | \$0.82 ea. *** \$0.67 ea. /box of 1000                           |
| 17/8"                                       | <b>B11670-120-XX</b><br>Extended Single Wall<br>Bracket  | \$189.07 ea.   | •       | \$  | Slim Line Ball Bearing Carrier  B8809-23-00 Overlap R B8809-24-00 Underlap L 59 black + 10% Plastic Snap Master   | \$15.46 ea. 16 \$12.86 ea. /box of 25                            |
| 21/2" 4" —————————————————————————————————— | B11672-190-XX<br>Double Wall Bracket   | \$214.43 ea.   | •       | 10 0 0 0 0 0 0 0 0 0 0 0 0 0 0 0 0 0 0    | 52502-25 Overlap R<br>52504-25 Underlap L<br>59 black + 10%<br>Standard Multi-Functional<br>Master  | \$8.80 ea. 19 \$7.34 ea. /box of 100                             |
| 21/2"                                       | <b>B11670-V-XX</b> Adjustable Wall Bracket   | \$262.96 ea.   | •       |   | Use stiffener w/ exposed baton or hooks w/ hidden baton  52502-25A Overlap R  | \$10.66 ea.  |
| 1 11/16"                                    | B11873-50-XX<br>Ceiling Bracket  | \$110.40 ea.   |         | H11/2*4                                   | <b>52504-25A</b> Underlap L<br><b>59A</b> black + 10%<br>Standard Multi-Functional<br>Master w/ snaps   | \$8.89 ea.<br>/box of 100  |
| T   | B11873-15-XX<br>Ceiling Bracket<br>5/8" Projection   | \$68.78 ea.  | •       |   | 52411-25A Butt R<br>52412-25A Butt L<br>24A gold, 59A black,<br>65A brown, 90A silver<br>Wheeled Butt Master<br>w/snap adaptor  | \$37.74 ea. \$31.44 ea. /box of 50  Colors other than white +10% |
| T 3/4" ⊥ ⊢13/4" ⊣                           | 53408-XX<br>22 chrome, 25 white,<br>24 gold, 29 satin nickel,<br>59 black<br>Flush Ceiling Bracket   | \$25.56 ea.  | •       |   | B122928-XX Swivel Elbow not available in 26 or 48   | \$215.35 ea.   |
| T<br>17/s"                                  | Cannot use finials B11598-28-L-22, 24, 29, 59  | \$206.37 ea.   | •       |   | <b>V799-2-00</b><br>End Stop  | \$1.07 ea. 6<br>\$0.88 ea.<br>/box of 100                        |
| ⊥ 3" — →                                    | <b>B11598-28-R-22, 24,</b><br><b>29, 59</b><br>French Return, 3 1/8" P                               |  | •       | Fiberglass batons in colors. See all bato | n 36", 48", 60", and 72" lengtl<br>ns page 19.  | ns and these   |

up charge for broken pack quantities.









### **DRESDEN** CORDED

- Light duty cord draw system for one- or two-way pinch pleat or ripplefold drapery.
- Wall or ceiling mount. See bracket count below.

Up to 60" = 2 brackets 121-180" = 4 brackets 61-120" = 3 brackets 181-240" = 5 brackets

- Maximum weight is 30 lbs. Designed for sheer fabric only.
- See Dresden Traversing on pages 63-64 and Dresden Motorized on pages 105-108.

### ASSEMBLED PRICING

Includes rail, cord pulley in finished housing, carriers, masters, wall or ceiling brackets and child safety device. Indicate pinch pleat or ripplefold when ordering. Freight is additional.

| DRESDEN CORDED | first 4 feet | ea. add'l foot |
|----------------|--------------|----------------|
| 1 1/8" Single  | \$1,131.07   | \$140.89       |
| 1 1/8" Double  | \$2.262.14   | \$281.79       |



### DRESDEN CORDED FINISHES XX/XXX = finish color



22 Polished Chrome



Brushed

Gold

48 Matte White



29 Satin Nickel



59 Black

### DRESDEN CORDED FINIALS



B124028-XX End Cap Finial \$56.65 ea.



B610-XX Napoli Finial \$401.96 ea.



B690-XX Pescara Finial \$319.62 ea.



B660-22, 24, 29, 70 Roma Finial \$567.08 ea.



B3362-XX Alassio Finial \$323.64 ea.



B3389-100 Ardea Finial \$540.64 ea. B3389/1-XX Socket for Ardea Finial \$108.72 ea.



B650-XX Verona Finial \$438.48 ea.





TAVIRA OUTDOOR | FARO SQUARE | GLASGOW ACRYLIC | LISBON | AVEIRO | PORTO | DRESDEN POLES, TRAVERSING & **CORDED** DEVENTER DECO POLES & TRAVERSING | FRANKFURT SQUARE RAIL | STUTTGART RECTANGLE RAIL | HANOVER TRAVERSING

|   | COMPONENT  | PRICE        | DRESDEN CORD |                                       | COMPONENT  | PRICE   |
|---|--|--------------|--------------|---------------------------------------|--|---|
| 1 1/8"  | B809-28-XX<br>1 1/8" Aluminum Rail<br>for Cord Draw<br>19' 7"                                    | \$57.65/ft.  | • DR         |                                       | Two Piece Connected Snap<br>Carrier w/ Square Base, in plastic<br>sleeve. Use 1 1/4" snap tape<br>2114-25, 59 black                              | \$1.47 ea. \$1.23 ea. /roll of 500              |
| 1 1 1/s"<br>  | B11687-XX<br>Cord Pulley<br>in finished housing<br>Finial optional                               | \$109.25 ea. |              |                                       | 60% fullness, 2 5/8" OC<br>2111-25, 59 black, 65 brown,<br>90 silver<br>80% fullness, 2 3/8" OC<br>2112-25, 59 black<br>100% fullness, 2 1/8" OC | Colors other<br>than white<br>+10%              |
| T<br>1 ½"   | B11686-XX<br>Return Pulley<br>in finished housing  | \$142.02 ea. |              |                                       | <b>2115-25, 59</b> black<br>120% fullness, 1 7/8" OC   |   |
| 23/4"   | Finial optional  B899-4-00  Rail Connector   | \$48.05 ea.  | •            |                                       | 52008-25<br>59 black +10%<br>Slim Line Klick Carrier<br>Allows drapery to hang and<br>conceal track  | \$1.31 ea. \$1.08 ea. /box of 250               |
| 1 7/8"   3 1/8" ——  | B11670-XX<br>Single Wall Bracket   | \$178.02 ea. | •            |                                       | <b>52009-25</b> Ball Bearing Carrier   | \$1.84 ea. †<br>\$1.51 ea.<br>/bundle of 2      |
| 7/2"  | B11670-120-XX<br>Extended Wall<br>Bracket  | \$189.07 ea. | •            |                                       | <b>52508-25</b> Overlap R<br><b>52509-25</b> Underlap L<br><b>59</b> black, <b>90</b> silver +10%  | \$15.51 ea. §<br>\$12.95 ea.<br>/box of 100     |
| Ţ<br>1½"  | B11672-190-XX  Double Wall Bracket   | \$214.43 ea. | -            | 005<br> -11/2"-                       | Swivel Foot<br>Multi-Functional Master   |   |
| 1/2" 4" 4" — 4" — 4" — 4" — 4" — 4" — 4" —                              | B11670-V-XX Adjustable Wall Bracket  | \$262.96 ea. | •            | 0 0 0 0 0 0 0 0 0 0 0 0 0 0 0 0 0 0 0 | 52508-25A Overlap R<br>52509-25A Underlap L<br>59 black, 90 silver +10%<br>Swivel Foot<br>Multi-Functional Master w/ snaps                       | \$18.39 ea. §<br>\$15.33 ea.<br>/box of 100     |
| 17/8"—— <br>  | B11873-50-XX<br>Ceiling Bracket  | \$110.40 ea. | •            |                                       | <b>52510-25 59</b> black, <b>90</b> silver +10% Cord Connector   | \$2.86 ea. \$2.38 ea. /box of 100               |
| F5/g*4<br>1<br>1<br>1<br>1<br>1<br>1<br>1<br>1<br>1<br>1<br>1<br>1<br>1 | B11873-15-XX<br>Ceiling Bracket<br>5/8" Projection   | \$68.78 ea.  | •            | 0                                     | 9004-25<br>3.2mm Cord<br>333.34 yds./roll  | \$2.46/yd. \\\\\\\\\\\\\\\\\\\\\\\\\\\\\\\\\\\\ |
| T<br>3/4" ⊥<br>⊢13/4" ⊢   | 53408-XX 22 chrome, 25 white, 29 satin nickel, 59 black Flush Ceiling Bracket Cannot use finials | \$25.56 ea.  | •            |                                       | <b>49501-00</b> Tension Device For child safety  | \$10.32 ea. \$8.59 ea. /box of 250              |

🖺 BREAK PACK PRICING 🖰 - Prices with this designation indicate a 20% up charge for broken pack quantities.





Scan for more information on FOREST DEVENTER DECO POLE SETS

### **DEVENTER DECO COLLECTION**

1 1/8" Aluminum Pole Sets with plastic inlay on pole and inside rings Recommended weight is 4 lbs/ft. depending on application.

### DEVENTER DECO FINISHES XX = finish color







29 Satin

Nickel

Antique Bronze

Graphite

Taupe



51819-XX 1 1/8" Aluminum Pole, 19" \$16.91/ft.



53401-XX Single Bracket 3" P \$70.04 ea. 2/box



53402-XX Extended Single Bracket 4 3/4" P \$92.22 ea. 2/box



53406-XX Double Bracket 6 1/4" P Do not use with Ripplefold \$132.36 ea. 2/box



53407-XX Extended Double Bracket 7 3/4" P Use with Ripplefold \$148.24 ea. 2/box



53412-XX Inside Mount Bracket \$110.78 ea. 2/box



2330FRI-XX Flat Ring \$12.97 ea.



B899-3-00 Rail Connector aluminum, 3" \$22.39 ea.

### METAL

FOREST<sup>®</sup>

TAVIRA OUTDOOR | FARO SQUARE | GLASGOW ACRYLIC | LISBON | AVEIRO | PORTO | DRESDEN POLES, TRAVERSING & CORDED DEVENTER DECO POLES & TRAVERSING | FRANKFURT SQUARE RAIL | STUTTGART RECTANGLE RAIL | HANOVER TRAVERSING



81 Antique Bronze Deventer Deco Pole with Ball Finial



29 Satin Nickel Deventer Deco Pole with Notched Finial



89 Graphite Deventer Deco Pole with Notched Finial



95 Taupe Deventer Deco Pole with Notched Finial


### **DEVENTER COLLECTION FINIALS**



**52430-XX**Deventer End Cap Finial \$48.47 ea. 10/box



**52431-XX**Deventer Ball Finial \$101.60 ea. 10/box



**52432-XX**Deventer Notched Finial \$55.97 ea. 10/box







## **DEVENTER CRS® TRAVERSING**

- 1 1/8" heavy duty baton draw h-rail system for one- or two-way pinch pleat or ripplefold drapery.
- Wall or ceiling mount. See bracket count below.

121-180"= 4 brackets Up to 60" = 2 brackets 181-240" = 5 brackets 61-120" = 3 brackets

- Maximum weight is 4 lbs per foot depending on application.
- Bendable Deventer CRS traversing can be curved and reversed curved using an 8" radius or continuous curve. An exact size template is required. See page 17-18 for more information.
- See Deventer MRS motorized on pages 109-110.

### ASSEMBLED PRICING

Includes rail, end cap finial, carriers, end stop, masters, wall or ceiling brackets and 36" white fiberglass baton (See all batons page 19). Indicate pinch pleat or ripplefold when ordering. Freight is additional.

| DEVENTER CRS | first 4 feet | ea. add'l foot |
|--------------|--------------|----------------|
| Single       | \$695.11     | \$86.09        |
| Double       | \$1,390.23   | \$172.15       |



59 Black Deventer CRS Rail with Ball Finial in front & End Cap in back



81 Antique Bronze Deventer CRS Rail with End Cap Finial



29 Satin Nickel Deventer CRS Rail with Notched Finial

### DEVENTER CRS FINISHES XX = finish color









Satin Brass

25 White

Satin Nickel

59 Black







Antique Bronze Graphite

Taupe





TAVIRA OUTDOOR | FARO SQUARE | GLASGOW ACRYLIC | LISBON | AVEIRO | PORTO | DRESDEN POLES, TRAVERSING & CORDED DEVENTER DECO POLES & TRAVERSING | FRANKFURT SQUARE RAIL | STUTTGART RECTANGLE RAIL | HANOVER TRAVERSING

|                            | COMPONENT   | PRICE                  | DEVENTER          | COMPONENT   | PRICE                                       |
|----------------------------|---|------------------------|-------------------|---|---|
| 1 1/8"                     | <b>51419-XX</b><br>1 1/8" Aluminum CRS Rail<br>19'  | \$19.34/ft.            | . 225             | Wheeled Connected Snap<br>Carriers on plastic strip<br><b>2207-25</b><br>60% fullness, 2 5/8" OC                                | \$2.37 ea. 19 \$1.98 ea. 7 /box of 500      |
| 3"                         | <b>53413-90</b> Rail Connector aluminum, 3"   | \$23.76 ea.<br>25/box  |                   | 2206-25, 24, 59, 65, 90<br>80% fullness, 2 3/8" OC<br>2205-25<br>100% fullness, 2 1/8" OC<br>2208-25                            | Colors other<br>than white<br>+10%          |
| 7<br>2"                    | <b>53401-XX</b> Single Wall Bracket 3" P  | \$70.04 ea.<br>2/box   |                   | 120% fullness, 1 7/8" OC  | to 00 N                                     |
| ☐ 3" ☐<br>2½"              | 53402-XX<br>Extended Single Wall  | \$92.22 ea.<br>2/box   |                   | 52002-25 24 gold, 59 black, 65 brown, 90 silver + 10% Slim Line Ball Bearing Carrier  | \$0.82 ea. 16<br>\$0.67 ea.<br>/box of 1000 |
| 43/4"                      | Bracket 4 3/4" P 53406-XX   | \$132.36 ea.           | •                 | <b>52110-25</b> CRS Carrier UV-proof, synthetic material  | \$0.55 ea. 16<br>\$0.47 ea.<br>/box of 500  |
| 2 1/2"                     | Double Wall Bracket<br>6 1/4" P<br>Do not use w/ Ripplefold   | 2/box<br>\$148.24 ea.  | •                 | B8809-23-00 Overlap R<br>B8809-24-00 Underlap L<br>59 black + 10%   | \$15.46 ea. §<br>\$12.86 ea.<br>/box of 25  |
| 7<br>21/2"<br>1<br>1 31/6" | 53407-XX Extended Double Wall Bracket 7 7/8" P Use w/ Ripplefold  | \$148.24 ea.<br>2/box  |                   | Plastic Snap Master  52502-25 Overlap R 52504-25 Underlap L 59 black +10%   | \$8.80 ea. 15<br>\$7.34 ea.<br>/box of 100  |
| T<br>1½"                   | <b>53412-XX</b> Inside Mount Bracket  | \$110.78 ea.<br>2/box  | 11/2"4<br>0 0 0 0 | Standard Multi-Functional Master Use stiffener w/ exposed baton or hooks w/ hidden baton  |   |
| T 3/A" → 13/A" →           | 53408-XX 22 chrome, 25 white, 24 gold, 29 satin nickel, 59 black Flush Ceiling Bracket Cannot use finials | \$25.56 ea.            | - 11/2,"-1        | 52502-25A Overlap R 52504-25A Underlap L 59A black +10% Standard Multi-Functional Master w/ snaps                               | \$10.66 ea. §<br>\$8.89 ea.<br>/box of 100  |
| 1"                         | <b>53403-XX</b> Bracket Extension   | \$91.03 ea.<br>10/box  |                   | <b>52411-25A</b> Butt R<br><b>52412-25A</b> Butt L<br><b>24A</b> gold, <b>59A</b> black,<br><b>65A</b> brown, <b>90A</b> silver | \$37.74 ea. \$31.44 ea. /box of 50          |
| 1 1/6"                     | <b>52430-XX</b><br>End Cap Finial   | \$48.47 ea.<br>10/box  |                   | Wheeled Butt Master<br>w/snap adaptor<br>Designed for hidden baton  | Colors other<br>than white<br>+10%          |
| T — 1"—I                   | <b>52431-XX</b> Ball Finial   | \$101.60 ea.<br>10/box | •                 | <b>2551-25</b><br>Small Extension Arm   | \$5.24 ea. 14                               |
| 3 3/4 "                    | oan i iiiai   |                        | •                 | <b>V799-2-00</b><br>End Stop  | \$1.07 ea. 16 \$0.88 ea. 16 /box of 100     |





## **FRANKFURT SQUARE RAIL**

- 1" traversing square rail system for one- or two-way pinch pleat or ripplefold drapery.
- Wall or ceiling mount. See bracket count below.

Up to 60" 2 brackets 61-120" 3 brackets 121-180" 4 brackets 181-240" 5 brackets

• Maximum weight is 4 lbs per foot depending on application.

#### ASSEMBLED PRICING

Includes rail, end cap finial, carriers, end stop, masters, wall or ceiling brackets and 36" white fiberglass baton (See all batons page 19). Indicate pinch pleat or ripplefold when ordering. Freight is additional.

| FRANKFURT SQUARE RAIL | first 4 feet | ea. add'l foot |
|-----------------------|--------------|----------------|
| Single                | \$982.39     | \$196.22       |
| Double                | \$1,964.76   | \$331.07       |



22 Polished Chrome Square Rail, Fina End Cap and Bracket



29 Satin Nickel Square Rail, Fina End Cap and Invisible Bracket



59 Black Square Rail with 22 Polished Chrome Fina End Cap and Bracket

#### FRANKFURT FINISHES XX = finish color



Polished

Chrome

Matte

White



Satin



Black Nickel





TAVIRA OUTDOOR | FARO SQUARE | GLASGOW ACRYLIC | LISBON | AVEIRO | PORTO | DRESDEN POLES, TRAVERSING & CORDED DEVENTER DECO POLES & TRAVERSING | **FRANKFURT SQUARE RAIL** | STUTTGART RECTANGLE RAIL | HANOVER TRAVERSING

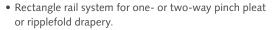
| FRANKFURT |           | COMPONENT   | PRICE        | FRANKFURT                          | COMPONENT   | PRICE                                       |
|-----------|-----------|---|--------------|------------------------------------|---|---|
| •         | I.        | <b>B8082525-XX</b><br>1" Square Rail<br>19' 7"                                  | \$63.55/ft.  |                                    | Wheeled Connected Snap Carriers on plastic strip 2207-25 60% fullness, 2 5/8" OC 2206-25, 59 black, 90 silver  ≥ 80% fullness, 2 3/8" OC        | 2.37 ea. \$1.98 ea. /box of 500             |
| •         | 41/4"     | B899-4-00<br>1 1/8" & 1 9/16"<br>Rail Connector                                 | \$48.05 ea.  |                                    | 2205-25<br>100% fullness, 2 1/8" OC<br>2208-25<br>120% fullness, 1 7/8" OC  | than white<br>+10%                          |
| •         | <b>1</b>  | <b>B1242525-XX</b><br>Fina End Cap Finial                                       | \$57.08 ea.  | •                                  | Two Piece Connected Snap<br>Carrier w/ Square Base, in plastic<br>sleeve. Use 1 1/4" snap tape<br>2114-25, 59 black<br>60% fullness, 2 5/8" OC  | \$1.47 ea. 147 st. 23 ea. 157 /roll of 500  |
| •         | 3 1/2" —— | B11470-25-XX<br>Wall Bracket  | \$234.06 ea. |                                    | 2111-25, 90 silver<br>80% fullness, 2 3/8" OC<br>2112-25, 59 black<br>100% fullness, 2 1/8" OC<br>2115-25, 59 black<br>120% fullness, 1 7/8" OC | Colors other<br>than white<br>+10%          |
| •         | 31/2"     | B11472-25-XX Double Wall Bracket  | \$310.36 ea. | •                                  | <b>52002-25 59</b> black, <b>90</b> silver + 10% Slim Line Ball Bearing Carrier   | \$0.82 ea. 16 \$0.67 ea. 16 / 1000          |
| •         | ⊢ 1 ½"—I  | B11470-40-XX<br>Bracket Extension<br>for B11470-25-XX and<br>B11472-25-XX       | \$70.22 ea.  | 0 0 0 0 0 0 0 11/2 <sup>4</sup> 1  | 52502-25 Overlap R 52504-25 Underlap L 59 black + 10% Standard Multi-Functional Master  | \$8.80 ea. 16 \$7.34 ea. 16 / 100           |
| •         | 7         | B11473-50-XX<br>Ceiling Bracket/<br>Invisible Wall Bracket<br>2" Projection     | \$123.11 ea. | 50.00                              | Use stiffener w/ exposed baton or hooks w/ hidden baton  52502-25A Overlap R  | #40.CC PG                                   |
| •         |           | B11473-80-XX<br>Ceiling Bracket/<br>Invisible Wall Bracket<br>2 7/8" Projection | \$127.72 ea. | 11/2*4                             | 52504-25A Underlap L 59A black + 10% Standard Multi-Functional Master w/ snaps  | \$10.66 ea. 16 \$8.89 ea. /box of 100       |
| •         | 5/6"      | B11473-15-XX<br>Ceiling Bracket<br>5/8" Projection                              | \$73.09 ea.  |                                    | <b>V799-2-00</b><br>End Stop  | \$1.07 ea. 169<br>\$0.88 ea.<br>/box of 100 |
| •         | 19/16"    | <b>B11592-00</b><br>Flush Ceiling Bracket                                       | \$21.56 ea.  | Fiberglass bator colors. See all b | ns in 36", 48", 60", and 72" lengths atons page 19.  Bronze Grey  | and these                                   |

📅 BREAK PACK PRICING 👸 - Prices with this designation indicate a 20% up charge for broken pack quantities.





## **STUTTGART** RECTANGLE RAIL



• Wall or ceiling mount. See bracket count below.

Up to 60" 2 brackets 61-120" 3 brackets 121-180" 4 brackets 181-240" = 5 brackets

• Maximum weight is 4 lbs per foot depending on application.

22 Polished Chrome Rectangle Rail with Satin Nickel End Cap Finial



29 Satin Nickel Rectangle Rail with Satin Nickel End Cap Finial and Invisible Bracket

#### ASSEMBLED PRICING

Includes rail, end cap finial, carriers, end stop, masters, wall or ceiling brackets and 36" white fiberglass baton (See all batons page 19). Indicate pinch pleat or ripplefold when ordering. Freight is additional.

| RECTANGLE RAIL | first 4 feet | ea. add'l foot |
|----------------|--------------|----------------|
| Single         | \$1,048.93   | \$227.74       |
| Double         | \$2.097.84   | \$455.46       |

#### STUTTGART FINISHES XX = finish color







48 Matte White



Satin Nickel



Black



FOREST<sup>®</sup>

TAVIRA OUTDOOR | FARO SQUARE | GLASGOW ACRYLIC | LISBON | AVEIRO | PORTO | DRESDEN POLES, TRAVERSING & CORDED DEVENTER DECO POLES & TRAVERSING | FRANKFURT SQUARE RAIL | **STUTTGART RECTANGLE RAIL** | HANOVER TRAVERSING

| STUTTGART |                                 | COMPONENT  | PRICE        | STUTTGART |                                      | COMPONENT   | PRICE  |
|-----------|---------------------------------|--|--------------|-----------|--------------------------------------|---|--|
| •         | 15/6"                           | <b>B8084015-XX</b><br>Rectangle Rail<br>19' 7"                         | \$51.41/ft.  | •         | 15/8"                                | B1224220-XX<br>Inside Mount Bracket   | \$53.12 ea.  |
| •         | ├─── <b>-</b> 4 ¹/4" ─          | B899-4-00<br>Rail Connector  | \$48.05 ea.  | •         | 19/16"                               | <b>B11592-00</b><br>Flush Ceiling Bracket   | \$21.56 ea.  |
| •         | 15/8"                           | B11580-XX<br>Square Finial   | \$149.69 ea. | •         |                                      | Two Piece Connected Snap<br>Carrier w/ Square Base, in plastic<br>sleeve. Use 1 1/4" snap tape<br>2114-25, 59 black<br>60% fullness, 2 5/8" OC<br>2111-25, 59 black, 90 silver<br>80% fullness, 2 3/8" OC | \$1.47 ea. \$1.23 ea. /roll of 500  Colors other than white +10% |
| •         | 15/8"                           | B1254015-XX<br>End Cap Finial  | \$84.96 ea.  |           |                                      | <b>2112-25, 59</b> black<br>100% fullness, 2 1/8" OC<br><b>2115-25, 59</b> black<br>120% fullness, 1 7/8" OC  | +10%   |
| •         | 2 <sup>3</sup> / <sub>8</sub> " | B11570-80-XX<br>Single Wall Bracket                                    | \$275.11 ea. | •         |                                      | 52002-25<br>59 black, 90 silver + 10%<br>Slim Line Ball Bearing Carrier   | \$0.82 ea. 16<br>\$0.67 ea.<br>/box of 1000                      |
| •         | 23/8"                           | B11570-2-190-XX  T Double 15/8" Wall Bracket                           | \$330.12 ea. | •         |                                      | <b>B8809-23-00</b> Overlap R<br><b>B8809-24-00</b> Underlap L<br><b>59</b> black + 10%<br>Plastic Snap Master   | \$15.46 ea. \$12.86 ea. /box of 25                               |
| •         | 7 - 5/16"<br>2"                 | B11473-50-XX Ceiling Bracket/ Invisible Wall Bracket 2" Projection     | \$123.11 ea. | •         |                                      | 9040-25 Overlap R/L<br>FES Master   | \$6.22 ea. 16 \$5.18 ea. /box of 25                              |
| •         | ∑                               | B11473-80-XX Ceiling Bracket/ Invisible Wall Bracket 2 7/8" Projection | \$127.72 ea. | •         |                                      | V799-2-00<br>End Stop   | \$1.07 ea. 19 \$0.88 ea. /box of 100                             |
| •         | .00                             | B11473-15-XX<br>Ceiling Bracket<br>5/8" Projection                     | \$73.09 ea.  |           | Fiberglass batons colors. See all ba | s in 36", 48", 60", and 72" length<br>tons page 19.  Bronze Grey  | is and these   |

🔭 BREAK PACK PRICING 🕆 - Prices with this designation indicate a 20% up charge for broken pack quantities.







## **HANOVER** RAIL

- Contemporary rail system for one- or two-way pinch pleat or ripplefold drapery.
- Wall or ceiling mount. See bracket count below.

Up to 60" = 2 brackets 61-120" = 3 brackets 121-180" = 4 brackets 181-240" = 5 brackets

- Maximum weight is 4 lbs per foot depending on application.
- See Hanover Motorized on pages 103-104.

#### ASSEMBLED PRICING

Includes rail, end cap finial, carriers, end stop, masters, wall or ceiling brackets and 36" white fiberglass baton (See all batons page 19). Indicate pinch pleat or ripplefold when ordering. Freight is additional.

| HANOVER RAIL | first 4 feet | ea. add'l foot |
|--------------|--------------|----------------|
| Single       | \$1,307.68   | \$281.62       |



22 Polished Chrome Hanover Rail with End Cap Finial



48 Matte White Hanover Rail with End Cap Finial



29 Satin Nickel Hanover Rail with End Cap Finial



59 Black Hanover Rail with End Cap Finial

#### HANOVER FINISHES XX = finish color



22 48 Polished Matte Chrome White



29 Satin Nickel



59 Black





TAVIRA OUTDOOR | FARO SQUARE | GLASGOW ACRYLIC | LISBON | AVEIRO | PORTO | DRESDEN POLES, TRAVERSING & CORDED DEVENTER DECO POLES & TRAVERSING | FRANKFURT SQUARE RAIL | STUTTGART RECTANGLE RAIL | HANOVER TRAVERSING

| HANOVER |   | COMPONENT  | PRICE        | HANOVER |                     | COMPONENT   | PRICE                                     |
|---------|---|--|--------------|---------|---------------------|---|---|
| •       | T 11/4"  1 1/4"  1 1/4"                             | B8223246-XX<br>Hanover Profile<br>19' 7"             | \$68.65/ft.  | •       |                     | Two Piece Connected Snap<br>Carrier w/ Square Base, in plastic<br>sleeve. Use 1 1/4" snap tape<br>2114-25, 59 black<br>60% fullness, 2 5/8" OC            | \$1.47 ea. \$1.23 ea. /roll of 500        |
| •       | 13/4"   | B1243246-XX<br>Hanover End Cap Finial                | \$70.99 ea.  |         |                     | 2111-25, 59 black, 90 silver<br>80% fullness, 2 3/8" OC<br>2112-25, 59 black<br>100% fullness, 2 1/8" OC<br>2115-25, 59 black<br>120% fullness, 1 7/8" OC | than white<br>+10%                        |
| •       | T<br>1½2"   | <b>B11260-90-XX</b> Wall Bracket P = 3 3/4"          | \$192.74 ea. | •       |                     | <b>52004-25</b> Low Profile Ball Bearing  | \$1.84 ea. 16 \$1.51 ea. 16 /box of 1000  |
| •       | J 1½"   | B11260-130-XX<br>Extended Wall Bracket<br>P = 4 3/4" | \$217.17 ea. | •       |                     | B8809-23-00 Overlap R<br>B8809-24-00 Underlap L<br>59 black + 10%<br>Plastic Snap Master  | \$15.46 ea. 16 \$12.86 ea. /box of 25     |
| •       | 19/16"  | <b>B11592-00</b><br>Flush Ceiling Bracket            | \$21.56 ea.  | •       |                     | 9040-25 Overlap R/L<br>FES Master   | \$6.22 ea. 16<br>\$5.18 ea.<br>/box of 25 |
| •       | √   | B11473-50-XX<br>Ceiling Bracket<br>2" Projection     | \$123.11 ea. | •       |                     | <b>V799-2-00</b> End Stop   | \$1.07 ea. 19<br>\$0.88 ea.               |
| •       | ∑" = 5/16"<br>2" = 5/16"<br>2 <sup>7</sup> /8"<br>} | B11473-80-XX<br>Ceiling Bracket<br>2 7/8" Projection | \$127.72 ea. | •       | Fiberglass batons i | n 36", 48", 60", and 72" lengths  | /box of 100                               |
| •       | 5/8"]   | B11473-15-XX<br>Ceiling Bracket<br>5/8" Projection   | \$73.09 ea.  |         | white Black         | ons page 19.  Bronze Grey   |   |

BREAK PACK PRICING " - Prices with this designation indicate a 20% up charge for broken pack quantities.






# WOOD COLLECTIONS

Our wood drapery poles and accessories are made from only the finest solid woods such as ayous and ash. The richness of these woods and lovely finishes applied will add warmth and timeless beauty to any room.

THE
WORLD
BEHIND
YOUR
DRAPERIES





## **SEVILLE COLLECTION**

1 3/8" Wood pole sets made from strong Ayous wood. Recommended weight is 4 lbs./ft. depending on application.



Scan for more information on FOREST SEVILLE POLE SETS

#### SEVILLE COLLECTION FINISHES XX = finish color



00 Unfinished



25 White



58 Stone



59 Black



70 Hazel



71 Honey



72 Walnut



73 Natural

#### SEVILLE COLLECTION POLE & BRACKETS



1035SWO-XX 1 3/8" Smooth Wood Pole Stock Length: 13' \$9.54/ft.



**1235CYL-XX** Cylinder Bracket \$17.86 ea.



**1235CLA-XX**Classic Open Bracket \$21.24 ea.



**1235CEI-XX**Ceiling Bracket \$17.94 ea.



**1235IMB-XX** Inside Mount Bracket \$13.51 ea.



1 3/8" SEVILLE POLE SETS | 1 3/4" VALENCIA POLE SETS | 2" CORDOBA POLE SETS & TRAVERSING | 1 3/8" + 1 3/4" LONDON POLE SETS & TRAVERSING

## **SEVILLE COLLECTION**



59 Black Pole with End Cap Finial



25 White Pole with Country Finial


#### SEVILLE COLLECTION FINIALS, RINGS, HOLDBACKS & BATONS



**1135WEN-XX** End Cap Finial \$8.54 ea.



**1135BOL-XX**Bola Finial
\$12.05 ea.



**11350DI-XX** Odiseia Finial \$29.70 ea.



**1135COR-XX**Corona Finial
\$15.11 ea.



**1135COU-XX**Country Finial \$31.82 ea.



**1335WRI-XX** 1 3/8" Wood Ring w/ Eyelet \$2.95 ea.



**16WHOLD-XX** Wood Holdback \$23.39 ea.



**1504-00** Wood Screw Connector \$1.06 ea.



**19CWAND-XX** 40" Modern Wood Baton \$24.47 ea. unfinished \$29.39 ea. finished

See all batons p. 19



## **VALENCIA** COLLECTION

1 3/4" Valencia wood pole sets made from highly grained, strong ash wood. Recommended weight is 4 lbs./ft. depending on application.



Scan for more information on FOREST VALENCIA POLE SETS

#### VALENCIA COLLECTION FINISHES XX = finish color



80 Driftwood



Weathered Oak



82 Redwood



83 Tiger Oak



84 Espresso

## VALENCIA COLLECTION POLE, BRACKET & RING



**10455WO-XX** 1 3/4" Smooth Wood Pole Stock Length: 8' \$45.65/ft.



**1245WBR-XX** Valencia Wall Bracket \$48.58 ea.



**1345WRI-XX**Valencia Wood Ring
\$3.40 ea.



**FOREST** 

1 3/8" SEVILLE POLE SETS | 1 3/4" VALENCIA POLE SETS | 2" CORDOBA POLE SETS & TRAVERSING | 1 3/8" + 1 3/4" LONDON POLE SETS & TRAVERSING

## **VALENCIA** COLLECTION

Ash wood from France gives this collection a beautifully grained appearance.











82 Redwood Smooth Pole with Ringed Ball Finial



83 Tiger Oak Smooth Pole wth Smooth Ball Finial



84 Espresso Smooth Pole with End Cap Finial

#### VALENCIA COLLECTION FINIALS



1145WEN-XX End Cap Finial \$13.59 ea.



1145SMO-XX Smooth Ball Finial \$29.56 ea.



1145RIN-XX Ringed Ball Finial \$29.56 ea.



1145GRA-XX Granada Finial \$23.29 ea.



1145CAS-XX Castell Finial \$24.49 ea.



## **CORDOBA** COLLECTION

2" Wood pole sets made from strong Ayous wood. Recommended weight is 4 lbs./ft. depending on application.





Scan for more information on FOREST CORDOBA POLE SETS

## $\begin{cal}CORDOBA\ COLLECTION\ FINISHES\ \ xx = finish\ color\ \ Not\ all\ components\ are\ stocked\ in\ Antiqued\ finishes.\ Please\ call\ for\ availability.\end{cal}$



Unfinished



White



45 Leather Antiqued smooth poles only



Stone smooth



poles only





Black



Hazel



Honey



Walnut



Natural

#### CORDOBA COLLECTION POLES & BRACKETS



1051SWO-XX 2" Smooth

Stock Length: 14' \$21.36/ft. unfinished \$24.20/ft. finished \$36.26/ft. antiqued



1051RWO-XX

2" Reeded Stock Length: 14' \$23.70/ft. unfinished \$30.86/ft. finished Not available in 45, 58



1251WBR-XX

Wood Bracket \$39.34 ea. unfinished \$48.58 ea. finished \$71.11 ea. antiqued



**1251EUR-XX** 

Euro Wood Bracket \$25.14 ea. unfinished \$32.81 ea. finished \$50.45 ea. antiqued



1251WIM-XX

Open Inside Mount Bracket \$30.10 ea. unfinished \$37.13 ea. finished \$53.67 ea. antiqued

1 3/8" SEVILLE POLE SETS | 1 3/4" VALENCIA POLE SETS | 2" CORDOBA POLE SETS & TRAVERSING | 1 3/8" + 1 3/4" LONDON POLE SETS & TRAVERSING

## **CORDOBA** COLLECTION









#### CORDOBA COLLECTION FINIALS, RING, HOLDBACKS & BATONS



1151WEN-XX End Cap Finial \$13.98 ea. unfinished \$17.47 ea. finished

\$23.07 ea. antiqued



1151SMO-XX Smooth Ball Finial \$35.67 ea. unfinished \$46.93 ea. finished Not available in antiqued finishes



1151RIN-XX Ringed Ball Finial \$37.14 ea. unfinished \$47.21 ea. finished \$67.36 ea. antiqued



1151FLU-XX Fluted Ball Finial \$53.54 ea. unfinished \$65.93 ea. finished Not available in antiqued finishes



11510DI-XX Odiseia Finial \$37.85 ea. unfinished \$56.19 ea. finished Not available in antiqued finishes



1151CAL-XX Calice Finial \$39.39 ea. unfinished \$57.63 ea. finished Not available in antiqued finishes



1151ZEN-XX Zenith Finial \$44.50 ea. unfinished \$66.07 ea. finished Not available in antiqued finishes



1351WRI-XX 2" Wood Ring w/ Eyelet \$5.09 ea. unfinished \$6.86 ea. finished \$11.25 ea. antiqued



16WHOLD-XX Wood Holdback \$23.39 ea.



1504-00 Wood Screw Connector \$1.06 ea.

### 19WWAND-XX

40" Wood Baton \$24.47 ea. unfinished \$29.39 ea. finished \$54.72 ea. antiqued

See all batons p. 19

#### 19CWAND-XX

40" Modern Wood Baton \$24.47 ea. unfinished \$29.39 ea. finished \$54.72 ea. antiqued

See all batons p. 19





Scan for more information on FOREST WOOD TRAVERSING



72 Walnut wood fascia over brown CS Track. Carriers are also available in colors.

## **CORDOBA** TRAVERSING

- 2" heavy duty hand, baton or cord draw traversing system for one- or two-way pinch pleat or ripplefold drapery.
- Maximum weight is 4 lbs per foot depending on application.



#### ASSEMBLED PRICING

Includes wood pole fascia, assembled track, wall brackets (bracket cover optional and available for purchase separately), customer's choice of finials on page 84, c-ring where specified, and 36" white fiberglass baton (See all batons p. 19). Indicate pinch pleat or ripplefold when ordering. Freight is additional.

|                              | TRAVERSING   | TRAVERSING    | C-RING       | C-RING        |
|------------------------------|--------------|---------------|--------------|---------------|
| CORDOBA TRAVERSING           | first 4 feet | ea. add'l ft. | first 4 feet | ea. add'l ft. |
| 2" Cordoba Single Unfinished | \$471.67     | \$38.05       | \$686.16     | \$67.55       |
| 2" Cordoba Single Finished   | \$557.71     | \$46.57       | \$832.78     | \$85.24       |
| 2" Cordoba Double Unfinished | \$530.61     | \$51.50       | \$898.76     | \$80.97       |
| 2" Cordoba Double Finished   | \$603.94     | \$59.99       | \$1,048.25   | \$98.67       |
|                              |              |               |              |               |

#### CORDOBA COLLECTION FINISHES XX = finish color Not all components are stocked in Antiqued finishes. Please call for availability.



00 Unfinished



White



45 Leather Antiqued smooth poles only



58 Stone smoothpoles only



59 Black



70 Hazel



Honey



Walnut



73 Natural

#### CORDOBA TRAVERSING WOOD POLES



1051RSW-XX 2" CORDOBA Routed Smooth Stock Length: 14'



1051RRW-XX 2" CORDOBA Routed Reeded Stock Length: 14'

#### CORDOBA TRAVERSING WOOD TRACKS

Use CS Track in white, black, brown or grey with color coordinating components, or use cord draw CCS Track in white, brown or grey with color coordinating components. Use with pinch pleat or ripplefold draperies. See all carrier and master options on pages 5-6 for CS and page 8 for CCS.





White



Black



Brown



Grev

CCS® CONTRACT CORD SYSTEM

25

White

Aluminum extrusion, white, powder coated, lubricated. Available in 25 white, 65 brown and 90 grey. All corded systems include child safety tension device.

65

Brown

90

Grev



#### **CS® CONTRACT SYSTEM** Aluminum extrusion, powder coated and lubricated. Available in 25 white, 59 black, 65 brown and 90 grey.

#### CORDOBA TRAVERSING WOOD BRACKETS



3280-25

59 black, 65 brown, 90 grey 3" Single Wall Bracket heavy duty projection 2 1/2" \$14.58 ea. 🎬 \$12.15 ea./box of 20



#### 3281-25

59 black, 65 brown 6" Double Wall Bracket heavy duty projection 1 1/2", 5 1/2" \$20.90 ea. M \$17.41 ea./box of 15



32801-25

59 black, 90 grey + 10% Wall Bracket Cover, optional \$3.76 ea. M \$3.13 ea./box of 50

#### CORDOBA OPTIONAL C-RINGS







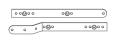
#### 1352WRI-XX

C-Ring Choose white, black or brown carrier \$11.05 ea.



#### 52007-25

59 black , 65 brown + 10% C-Ring Carrier \$0.60 ea.



**52405-65** Overlap R **52406-65** Underlap L 90 grey + 10% C-Ring Master Carrier \$8.10 ea.

#### WOOD BATON OPTIONS See all batons p. 19



#### 19CWAND-XX

40" Modern Wood Baton \$24.47 ea. unfinished \$29.39 ea. finished \$54.72 ea. antiqued

Fiberglass batons come in 36", 48", 60", and 72" lengths and colors below. See all batons p. 19









Grey



## **LONDON COLLECTION**

1 3/8" + 1 3/4" Wood pole sets with wood and metal components. Recommended weight is 4 lbs./ft. depending on application.





Scan for more information on FOREST LONDON POLE SETS

#### LONDON COLLECTION FINISHES XX = finish color



Oil Rubbed Bronze



Antique Gold





52 Burnished Gold



53 Dark Pewter



54 Distressed Ivory



Polished Chrome



Polished Brass



29 Satin Nickel



Graphite

#### LONDON COLLECTION COMPONENTS



1035SWO-5X 1 3/8" Pole, 10' \$48.65/ft. 1045SWO-5X 1 3/4" Pole, 10' \$58.38/ft.



1235WBR-5X 1 3/8" Wall Bracket H: 3 3/8" P: 3 3/4" \$59.50 ea.

1245WBR-5X 1 3/4" Wall Bracket H: 3 3/8" P: 3 3/4" \$71.36 ea.



1235WBE-5X

1 3/8" Extended Wall Bracket H: 3 3/8" P: 6 5/8" \$70.31 ea.

#### 1245WBE-5X

1 3/4" Extended Wall Bracket H: 3 3/8" P: 6 3/4" \$84.33 ea.



1235IMB-5X

1 3/8" Inside Mount Bracket H: 2 1/2" P: 7/8" \$67.56 ea.

#### 1245IMB-5X

1 3/4" Inside Mount Bracket H: 2 1/2" P: 7/8" \$71.36 ea.



1335WRI-5X 1 3/8" Wood Ring

O: 2 1/2" I: 1 3/4" \$14.06 ea.

#### 1345WRI-5X

1 3/4" Wood Ring O: 3" I: 2 1/4" \$19.46 ea.

1 3/8" SEVILLE POLE SETS | 1 3/4" VALENCIA POLE SETS | 2" CORDOBA POLE SETS & TRAVERSING | 1 3/8" + 1 3/4" LONDON POLE SETS & TRAVERSING





53 Dark Pewter Pole with 89 Graphite Cylinder Finial and RIngs

#### LONDON COLLECTION COMPONENTS



#### 1135MOD-5X 1 3/8" Modern End Cap

H: 1 5/8" P: 1" \$64.87 ea

#### 1145MOD-5X

1 3/4" Modern End Cap H: 2" P: 1" \$77.85 ea.



#### **3035END-XX**

1 3/8" End Cap Finial H: 1 3/4" P: 1" \$60.34 ea.

#### **3045END-XX**

13/4" End Cap Finial H: 2" P: 1 1/8" \$67.04 ea.



#### 1135FRT-XX

1 3/8" French Return H: 2 1/2" P: 4 1/2" \$172.99 ea.



#### 1135BEV-5X

1 3/8" Bevel Finial H: 2 5/8" P: 1 5/8" \$86.49 ea.

#### 1145BEV-5X

1 3/4" Bevel FInial H: 2 1/4" P: 2" \$103.79 ea.



#### **3035BAL-XX**

1 3/8" Sphere Finial H: 2 3/8" P: 3 7/8" \$173.52 ea.

#### 3045BAL-XX

13/4" Sphere Finial H: 3" P: 4 3/4" \$192.80 ea.



#### 3035RWB-XX

1 3/8" Recess Wall Bracket H: 1 7/8" P: 1" \$82.33 ea.

#### **3045RWB-XX**

1 3/4" Recess Wall Bracket H: 2 1/4" P: 1" \$91.48 ea.



#### **3035CYE-XX**

1 3/8" Extended Cylinder Bracket H: 2" P: 3 1/2" (see P: 2 1/2" on p. 51) \$123.82 ea.

#### **3045CYE-XX**

1 3/4" Extended Cylinder Bracket H: 2 1/2" P: 4" \$137.58 ea.



#### 1135GRO-5X

1 3/8" Grooved Finial H: 2 3/4" P: 3 5/8" \$97.31 ea.

#### 1145GRO-5X

1 3/4" Grooved Finial H: 3 1/4" P: 3 3/4" \$116.77 ea.



#### **3035CIL-XX**

1 3/8" Cylinder Finial H: 1 3/4" P: 4 1/4" \$173.51 ea.

#### 3045CIL-XX

1 3/4" Cylinder Finial H: 2 1/4" P: 5 1/8" \$192.79 ea.



**FOREST** 

#### 1145OVA-5X

1 3/4" Oval Ball Finial H: 3 1/2" P: 3 3/8" \$110.28 ea.



#### 3035PIL-XX

1 3/8" Pilbox Finial H: 2 1/4" P: 2 3/4" \$136.00 ea.

#### 3045PIL-XX

1 3/4" Pilbox Finial H: 2 3/4" P: 3 1/2" \$151.11 ea.



#### 3035CWB-XX

1 3/8" Extended Closed Bracket H: 2" P: 3 1/2" (see P: 2 1/2" on p. 52) \$135.06 ea.

#### **3045CWB-XX**

1 3/4" Extended Closed Bracket H: 2" P: 4" (see P: 3" on p. 52) \$150.07 ea.

#### **3035RIN-XX**

1 3/8" Flat Ring w/ Plastic Insert O: 2 1/2" I: 1 7/8" \$12.95 ea.

#### **3045RIN-XX**

1 3/4" Flat Ring w/ Plastic Insert O: 2 3/8" I: 2" \$14.39 ea.



## **LONDON TRAVERSING**

1 3/8" + 1 3/4" baton draw traversing system for one- or two-way pinch pleat or ripplefold drapery. Maximum weight is 4 lbs per foot depending on application.





Scan for more information on FOREST LONDON TRAVERSING

#### ASSEMBLED PRICING

Includes wood pole fascia, assembled track, wall brackets (bracket cover optional and available for purchase separately), end cap finial (see all finials on page 88), and 36" white fiberglass baton (see all batons p. 19). Indicate pinch pleat or ripplefold when ordering. Freight is additional.

| LONDON TRAVERSING        | first 4 feet | ea. add'l ft. |
|--------------------------|--------------|---------------|
| 1 3/8" London Single Set | \$673.67     | \$112.05      |
| 1 3/8" London Double Set | \$791.89     | \$124.93      |
| 1 3/4" London Single Set | \$734.21     | \$118.38      |
| 1 3/4" London Double Set | \$848.77     | \$132.96      |

#### LONDON COLLECTION FINISHES XX = finish color



Oil Rubbed Bronze



Antique Gold



52 Burnished Gold




53 Dark Pewter



54 Distressed Ivory



Polished Chrome



Polished Brass



29 Satin Nickel



Graphite

VILLE POLE SETS | 1 3/4" VALENCIA POLE SETS | 2" CORDOBA POLE SETS & TRAVERSING | 1 3/8" + 1 3/4" LONDON POLE SETS & TRAVERSING





52 Burnished Brass with 23 Polished Brass Cylinder Finial

#### 1 3/8" LONDON TRAVERSING



1035RSW-5X

1 3/8" Routed Pole, 10'

Use KS Track in white, black, brown or grey with color coordinating components. Use with pinch pleat or ripplefold draperies. See all carrier and master options on pages 11-12.



25



Black





## White

65 Brown

Grey

#### **KS® KLICK SYSTEM**

Aluminum extrusion, powder coated and lubricated. Available in 25 white, 59 black, 65 brown and 90 grey.

#### 1 3/4" LONDON TRAVERSING



#### 1045RSW-5X

1 3/4" Routed Pole, 10'

Use CS Track in white, black, brown or grey with color coordinating components. Use with pinch pleat or ripplefold draperies. See all carrier and master options on pages 3-6.







Black







#### **CS® CONTRACT SYSTEM**

Aluminum extrusion, powder coated and lubricated. Available in 25 white, 59 black, 65 brown and 90 grey.

#### BRACKETS FOR LONDON TRAVERSING



#### 3280-25

59 black, 65 brown, 90 grey + 10% 3" Single Wall Bracket heavy duty projection 2 1/2" \$14.58 ea. 🎬 \$12.15 ea./box of 20



#### 3281-25

59 black, 65 brown +10% 6" Double Wall Bracket heavy duty projection 1 1/2", 5 1/2" \$20.90 ea. M \$17.41 ea./box of 15



#### 32801-25

59 black, 90 grey + 10% Wall Bracket Cover, optional \$3.76 ea. \$3.13 ea./box of 50

#### BATON OPTIONS See all batons p. 19

Fiberglass batons come in 36", 48", 60", and 72" lengths and colors below. See all batons p. 19







Bronze

Grey





# MOTORIZED SYSTEMS

Our wide range of control options make finding a fit for your room easy; controlling the drapery by hand, remote, or through the building automation system. When controlling motorized drapery with your smart phone or tablet, you can create and schedule customized room scenes that allow your drapes to operate on their own throughout the day.


THE
WORLD
BEHIND
YOUR
DRAPERIES



LONDON

## DRAPERY MOTORIZATION

I HANOVER | DRESDEN | DEVENTER MRS | CORDOBA | LONDON



SHUTTLE® HD (M)

**SHUTTLE® ECO (S)** 

**VOLTAGE SHUTTLE** RECEIVER

POWER SUPPLY MAX POWER

TORQUE

TRAVEL SPEED

**SPECIFICATION** 

**NOISE LEVEL** 

MAXIMUM WEIGHT

**DIMENSIONS** 

**CERTIFICATIONS/MARKINGS** 

**COLOR OPTIONS** 

TOUCH CONTROL TECHNOLOGY INTEGRATED EMERGENCY CONTROL RF COMMUNICATION STANDARD

**Z-WAVE COMMUNICATION** 

**AUTOMATION SYSTEM COMPATIBLE** 

WI-FI COMPATIBLE

WORKS WITH DS-XL LED DIMMER WORKS WITH WIRELESS CONNECTOR CAN BE USED WITH CURVED TRACK

PLUG & PLAY WARRANTY

24V DC

Internal, optional

External, 100-240V AC - 1.5A, 50-60Hz; Output 24V DC - 2.7A

65W

1.5 Nm

5.5" per second standard 7" per second maximum

 $< 40 \, dB(A)$ 

160 lbs per motor

120 lbs per motor - curved track

2.76" x 1.97" x 9.5"

CE/FCC/DOE

White / Black

√ using RS485 & dry contacts

10 Years

24V DC

Internal

External, 100-240V AC - 0.8A, 50-60Hz; Output 24V DC - 2.5A

40W

1.0 Nm

5.5" per second standard 7" per second maximum

 $< 40 \, dB(A)$ 

100 lbs per motor

90 lbs per motor - curved track

2.76" x 1.97" x 7.5"

CE/FCC/DOE


White

√ using RS485 & dry contacts

10 Years

93 / FORESTDH.COM FOR MORE INFORMATION





#### SHUTTLE® iOn

VOLTAGE SHUTTLE

RECEIVER BATTERY

MAX POWER

TORQUE

TRAVEL SPEED

NOISE LEVEL

MAXIMUM WEIGHT

DIMENSIONS

**CERTIFICATIONS/MARKINGS** 

**COLOR OPTIONS** 

TOUCH CONTROL TECHNOLOGY
INTEGRATED EMERGENCY CONTROL
RF COMMUNICATION STANDARD
Z-WAVE COMMUNICATION
AUTOMATION SYSTEM COMPATIBLE

WI-FI COMPATIBLE

WORKS WITH DS-XL LED DIMMER

WORKS WITH WIRELESS CONNECTOR CAN BE USED WITH CURVED TRACK

PLUG & PLAY

WARRANTY



14.8V DC

Internal

Lithium iOn battery + charger (3-4 months between charges)

30W

1.0 Nm

5.5" per second standard

< 40 dB(A)

55 lbs per motor

40 lbs per motor - curved track

2" x 3" x 12.25"

CE/FCC/DOE

White

 $\sqrt{\phantom{a}}$ 

 $\sqrt{}$ 

V

√ using RS485 & dry contacts

 $\sqrt{}$ 

 $\sqrt{\phantom{a}}$ 

V

10 Years on motor 2 years on battery pack Our wide variety of control options make finding a fit for your windows easy – controlling the drapes by hand, wall switch, remote or even by home automation system.



#### TOUCH CONTROL

Open or close your drapes with a gentle tug.



#### FOREST WALL SWITCH

2-channel wall switch, wireless. Can be used with all Forest Shuttle motors.



## FOREST DIAMOND SENSE REMOTE

15-channel remote controls up to 15 motors individually and together, with a timer or manually. Range up to 98 feet. Wall mounted holder included.



#### **BOND BRIDGE PRO**

With the Bond Bridge Pro, easily pair your Forest remote and get app control for Forest motorized window coverings and other devices all in one place.



#### **SIDEKICK GEN 3 REMOTE**

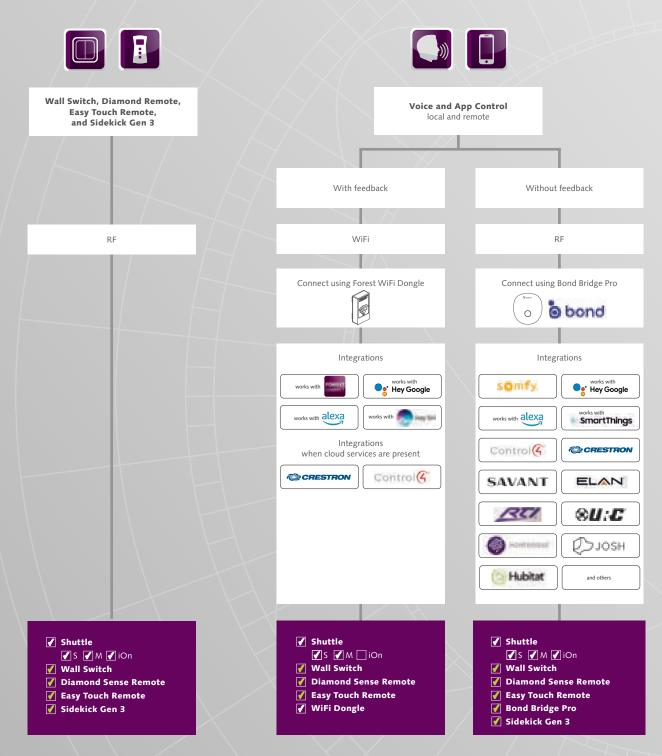
5- or 1-channel remote control. Pairs directly with drapery motor. Use with Bond Bridge Pro or without. Estimated 10-year battery life.

FOR ADDITIONAL CONTROL OPTIONS, SEE THE ROADMAP ON THE FOLLOWING PAGES.

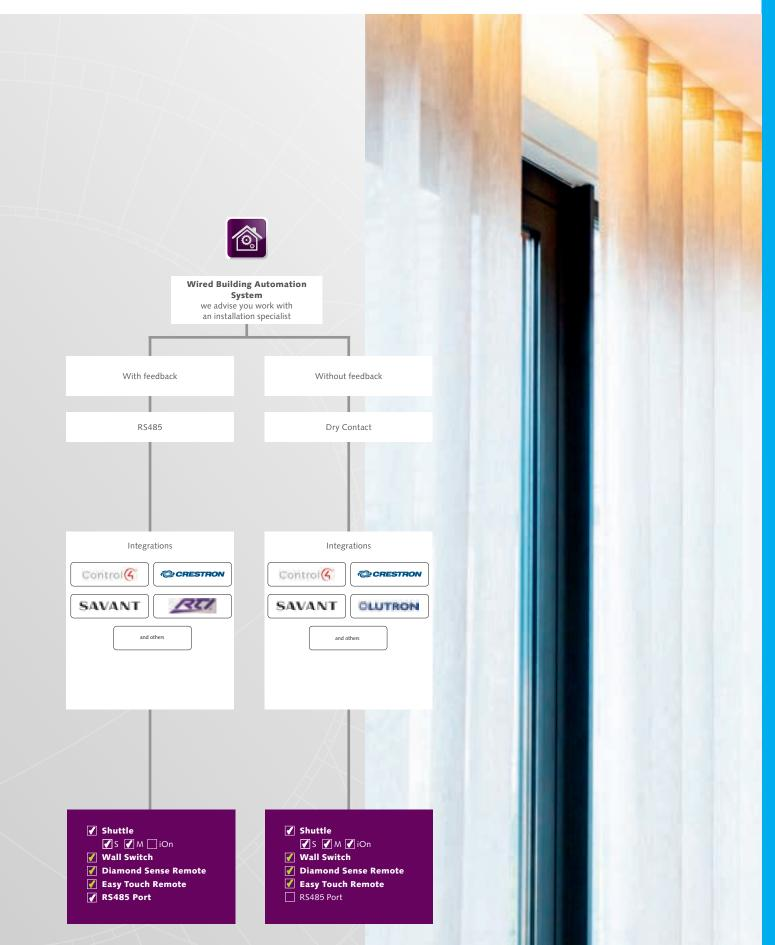
## DRAPERY MOTORIZATION

SHUTTLE MOTORS | CONTROLS ROADMAP | FMS | RMS | DSXL LED | HANOVER | DRESDEN | DEVENTER MRS | CORDOBA | LONDON

## **HOW DO YOU WANT TO CONTROL YOUR DRAPERY?**











Scan for more information on the FMS Motorized Track System



## FMS® FOREST MOTORIZED SYSTEM

- The original Forest motorized track, aluminum extrusion, white, powder coated and lubricated with a patented process. Ultra-quiet and smooth operation for contract or residential applications.
- Track can be bent or curved. An actual size template is required. See pages 17-18 for more information.
- Maximum weight is 6 lbs/ft.
- Motorize with any Forest Shuttle. See all motor specifications on pages 93-94. All Forest Shuttle motors include a 10 year warranty.
- Control drapes with a gentle tug, wall switch remote, any home automation system or by smart phone app. See control options pages 95-96.

#### ASSEMBLED PRICING

Includes track, masters, pinchpleat or ripplefold carriers, brackets, motor, and power supply plus choice of EasyTouch remote, Diamond remote or Forest wall switch. Add 10% for black. Freight is additional.

| FMS MOTORIZED TRACK  | first 4 feet | ea. add'l foot |
|----------------------|--------------|----------------|
| Shuttle HD (M) white | \$2,369.88   | \$36.99        |
| Shuttle HD (M) black | \$2,606.87   | \$40.69        |
| Shuttle Eco (S)      | \$2,156.82   | \$36.99        |
| Shuttle iOn          | \$2,362.52   | \$36.99        |

See all motor specifications on pages 93-94.

| FMS | COMPONENT   | PRICE   |
|-----|---|---|
| •   | 52925-25 Shuttle HD (M)<br>52925-59 Shuttle HD (M) black<br>52939-25 Shuttle Eco (S)<br>See motor specs on pages 93-94                  | \$1,338.39 ea.<br>\$1,472.24 ea.<br>\$1,062.81 ea.<br>1/box |
| •   | <b>52928-25</b> Power Cord, 7' 6" <b>52934-25</b> Power Cord, 16' includes 24 volt power supply   | \$170.18 ea.<br>1/box                                       |
| •   | 52926-25 Shuttle iOn<br>Includes battery pack.<br>Order charging cable below<br>separately, 52924-59.<br>See motor specs on pages 93-94 | \$1,331.03 ea.<br>1/box                                     |
| •   | <b>52924-59</b> Battery Charger<br>Charges battery included with<br>Shuttle iOn motor above,<br>52926-25.                               | \$81.93 ea.<br>1/box  |
| •   | <b>52949-25</b> Battery Pack<br>Additional battery pack<br>for Shuttle iOn motor  | \$506.17 ea.<br>1/box                                       |
| •   | 52933-25 white<br>59 black +10%<br>Forest Wall Switch<br>2 channel  | \$213.73 ea.<br>1/box                                       |

| FMS |              | COMPONENT  | PRICE  |
|-----|--------------|--|--|
| •   |              | <b>52931-25D</b> white<br><b>59D</b> black +10%<br>Diamond Sense Remote RF,<br>15 channel w/ holder, range 98'   | \$434.19 ea.<br>1/box  |
| •   | COMING SOON! | 52960-25 white<br>59 black +10%<br>EasyTouch Remote RF,<br>6 channel   | \$303.93 ea.<br>1/box  |
| •   |              | 52948-25<br>59 black +10%<br>Wi-Fi Dongle<br>For voice and app control over<br>wi-fi. Provides feedback (bi-<br>directional). Use with Shuttles<br>HD and Eco. | \$265.36 ea.<br>1/box  |
| •   | b bond       | 52955-25 Bond Bridge Pro For voice and app control over RF. Easily pair using the Forest remote. Controls all of your devices in one hub.                      | \$379.00 ea.<br>1/box<br>no discounts<br>taken on this<br>item |
| •   | 1            | 52945-25 white<br>Sidekick Gen 3 Remote<br>Works with or without Bond<br>Bridge Pro. 1-5 channels.   | \$99.00 ea.<br>1/box   |


## DRAPERY MOTORIZATION

FOREST\*

SHUTTLE MOTORS | CONTROLS ROADMAP | FMS | RMS | DSXL LED | HANOVER | DRESDEN | DEVENTER MRS | CORDOBA | LONDON

|                           | COMPONENT  | PRICE   | MS   |  | COMPONENT   | PRICE  |
|---------------------------|--|---|--|--|---|--|
|                           |  | TAICE   | F  |  | - COMI CIVEIVI  | - 1 111 02   |
| 3/4"                      | 51319-25 white<br>59 black +10%<br>FMS Track<br>19' x 10 tracks per bundle<br>bundle = 190'  | \$7.00/ft.  | •  |  | <b>52009-25</b> Ball Bearing Carrier for motorization   | \$1.84 ea. 1997 \$1.51 ea. 1997 // 1997 box of 250   |
|                           | <b>3906-25 59</b> black +10% Track Connector and Key <b>3904-00</b>  | \$20.37 ea.   | •  | Doc 0 0 0 0 0 0 0 0 0 0 0 0 0 0 0 0 0 0 0  | 52508-25 Overlap Right<br>52509-25 Underlap Left<br>59 black +10%<br>Belt Master Carrier                                    | \$15.51 ea. 🍟<br>\$12.95 ea.<br>/box of 100  |
|                           | 3003-25<br>59 black +10%<br>HD Klick Ceiling Bracket   | \$2.65 ea. 169<br>\$2.19 ea.<br>/box of 100   | •  | 2 0 0 0 0 0 0 0 0 0 0 0 0 0 0 0 0 0 0 0  | <b>52508-25A</b> Overlap Right<br><b>52509-25A</b> Underlap Left<br><b>59A</b> black +10%<br>Belt Master Carrier with snaps | \$18.39 ea. \$15.33 ea. /box of 100  |
|                           | 30031-25<br>59 black +10%<br>Ceiling Bracket Cover   | \$1.10 ea. 16<br>\$0.92 ea.<br>/box of 100  | •  |  | 52410-25 Butt Right<br>52409-25 Butt Left<br>59 black +10%<br>Butt Master Carrier with snaps                                | \$21.38 ea. 🈭<br>\$17.80 ea.<br>/box of 50   |
| 1 1/2"                    | 53202-25<br>59 black +10%<br>3" Klick Single Wall Bracket<br>with wide base<br>adjusts 3"- 4 1/2"  | \$6.34 ea. 16<br>\$5.28 ea.<br>/box of 100  | •  | 50. 0 3.10   | 2552-25<br>6" Extension Arm for master<br>Use w/ two one-way draw   | \$14.42 ea. 🈭<br>\$12.03 ea.<br>/box of 50   |
| Ţ. [                      | 53206-25<br>59 black +10%<br>6" Klick Double Wall Bracket<br>with wide base  | \$11.16 ea. \$9.30 ea. /box of 50   | •  | 5  | <b>52903-25 59</b> black +10% Forest Shuttle Motor Pulley Connects motor to track   | \$74.45 ea.<br>1/box   |
| <sup>2</sup> 1 <b>9</b> 1 | adjusts 2 1/2"- 4"<br>and 6"- 7 1/2"   |   | •  |  | MTDR-EP-DR-AC<br>Rollease Motor Pulley<br>Connects motor to track   | \$74.45 ea.<br>1/box   |
|                           | Two Piece Connected Snap<br>Carrier w/ Square Base, in<br>plastic sleeve. Use 1 1/4"<br>snap tape<br>2114-25, 59 black<br>60% fullness, 2 5/8" OC<br>2111-25, 65 brown, 90 grey<br>80% fullness, 2 3/8" OC | \$1.47 ea. 11<br>\$1.23 ea.<br>/roll of 500<br>Colors other<br>than white<br>+10%   | •  |  | <b>52910-25 59</b> black +10% Return Pulley   | \$42.80 ea.<br>1/box   |
|                           | 2112-25, 59 black<br>100% fullness, 2 1/8" OC<br>2115-25, 59 black<br>120% fullness, 1 7/8" OC   |   |  | tanaanaanaanaanaanaanaanaanaanaanaanaana   | <b>9012-25</b><br>Transport Belt<br>Kevlar reinforced   | \$14.02/ft. 15<br>\$11.66/ft.<br>/roll 328 ft.   |
|                           | 52008-25<br>59 black +10%<br>Slim Line Klick Carrier<br>Draperies hang to conceal track  | \$1.31 ea. \$1.08 ea. /box of 250   | •  |  | 52512-25 white<br>59 black +10%<br>Transport Belt Connector   | \$14.51 ea. 15<br>\$12.12 ea.<br>/box of 50  |
|                           |  | 59 black +10% FMS Track 19' x 10 tracks per bundle bundle = 190'  3906-25 59 black +10% Track Connector and Key 3904-00  3003-25 59 black +10% HD Klick Ceiling Bracket  30031-25 59 black +10% Ceiling Bracket Cover  53202-25 59 black +10% 3" Klick Single Wall Bracket with wide base adjusts 3" - 4 1/2"  53206-25 59 black +10% 6" Klick Double Wall Bracket with wide base adjusts 2 1/2" - 4" and 6" - 7 1/2"  Two Piece Connected Snap Carrier w/ Square Base, in plastic sleeve. Use 1 1/4" snap tape 2114-25, 59 black 60% fullness, 2 5/8" OC 2111-25, 65 brown, 90 grey 80% fullness, 2 1/8" OC 2112-25, 59 black 100% fullness, 2 1/8" OC 2115-25, 59 black 100% fullness, 2 1/8" OC 2115-25, 59 black 100% fullness, 1 7/8" OC | 51319-25 white 59 black +10% FMS Track 19' x 10 tracks per bundle bundle = 190'  3906-25 59 black +10% Track Connector and Key 3904-00  3003-25 59 black +10% HD Klick Ceiling Bracket  59 black +10% Ceiling Bracket Cover  59 black +10% Ceiling Bracket Cover  59 black +10% Single Wall Bracket with wide base adjusts 3"- 4 1/2"  53206-25 59 black +10% 6" Klick Double Wall Bracket with wide base adjusts 2 1/2"- 4" and 6"- 7 1/2"  Two Piece Connected Snap Carrier w/ Square Base, in plastic sleeve. Use 1 1/4" snap tape 2114-25, 59 black 60% fullness, 2 5/8" OC 2111-25, 65 brown, 90 grey 80% fullness, 2 1/8" OC 2111-25, 65 black 100% fullness, 2 1/8" OC 2112-25, 59 black 100% fullness, 2 1/8" OC 2112-25, 59 black 120% fullness, 1 7/8" OC 2115-25, 59 black 120% fullness, 1 7/8" OC 2115-25, 59 black 120% fullness, 1 7/8" OC 2115-25, 59 black 120% fullness, 1 7/8" OC 2110-25, 59 black 120% fullness, 1 7/8" OC 2110-25, 59 black 120% fullness, 1 7/8" OC 2110-25, 59 black 120% fullness, 1 7/8" OC 2111-25, 65 black 120% fullness, 2 1/8" OC 2111-25, 65 blac | 51319-25 white 59 black +10% FMS Track 1906-25 59 black +10% Track Connector and Key 3904-00  3003-25 59 black +10% HD Klick Ceiling Bracket  30031-25 59 black +10% Ceiling Bracket Cover  59 black +10% 3" Klick Single Wall Bracket with wide base adjusts 3" - 4 1/2"  53202-25 59 black +10% 6" Klick Double Wall Bracket with wide base adjusts 2 1/2" - 4" and 6" - 7 1/2"  Two Piece Connected Snap Carrier w/ Square Base, in plastic sleeve. Use 1 1/4" snap tape 2114-25, 59 black 100% fullness, 2 5/8" OC 2111-25, 65 brown, 90 grey 80% fullness, 2 1/8" OC 2111-25, 59 black 100% fullness, 2 1/8" OC 2111-25, 59 black 100% fullness, 2 1/8" OC 2112-25, 59 black 100% fullness, 2 1/8" OC 2111-25, 65 brown, 90 grey 80% fullness, 2 1/8" OC 2111-25, 59 black 100% fullness, 2 1/8" OC 2111-25, 50 black 100% | 51319-25 white \$7.00/ft. \$9 black +10% \$9 black +10%   | 51319-25 white 59 black +10% First Track 19' x 10 tracks per bundle bundle = 190'  3906-25 59 black +10% Track Connector and Key 3904-00  3003-25 59 black +10% First Connector and Key 3904-00  3003-25 59 black +10% First Connector and Key 3904-00  3003-25 59 black +10% First Connector and Key 3904-00  3003-25 59 black +10% First Connector and Key 3904-00  3003-25 59 black +10% First Connector and Key 3904-00  3003-25 59 black +10% First Connector and Key 3904-00  3003-25 59 black +10% First Master Carrier with snaps  5209-25 A Overlap Right 2209-25 Bult Master Carrier with snaps  5209-25 59 black +10% First Master Carrier with snaps  52410-25 Bult Right 5209-25 59 black +10% First Master Carrier with snaps  52410-25 Bult Right 5209-25 59 black +10% Bult Master Carrier with snaps  52400-25 59 black +10% Forest Shuttle Motor Pulley Connects motor to track  7/box of 50  WTD-E-P.DR-AC Rollcase Motor Pulley Connects motor to track  7/box of 50  WTD-E-P.DR-AC Rollcase Motor Pulley Connects motor to track  7/box of 50  ### WTD-E-P.DR-AC Rollcase Motor Pulley Connects motor to track  7/box of 50  ### WTD-E-P.DR-AC Rollcase Motor Pulley Connects motor to track  7/box of 50  ### WTD-E-P.DR-AC Rollcase Motor Pulley Connects motor to track  ### WTD-E-P.DR-AC Rollcase Motor Pulley Connects motor to track  ### WTD-E-P.DR-AC Rollcase Motor Pulley Connects motor to track  ### WTD-E-P.DR-AC Rollcase Motor Pulley Connects motor to track  ### WTD-E-P.DR-AC Rollcase Motor Pulley Connects motor to track  ### WTD-E-P.DR-AC Rollcase Motor Pulley Connects motor to track  ### WTD-E-P.DR-AC Rollcase Motor Pulley Connects motor to track  ### WTD-E-P.DR-AC Rollcase Motor Pulley Connects motor to track  ### WTD-E-P.DR-AC Rollcase Motor Pulley Connects motor to track  ### WTD-E-P.DR-AC Rollcase Motor Pulley Connects motor to track  ### WTD-E-P.DR-AC Rollcase Motor Pulley Connects motor to track  ### WTD-E-P.DR-AC Rollcase Motor Pulley Connects motor to track  ### WTD-E-P.DR-AC Rollcase Motor Pulley Connects motor to track  ### WTD-E-P.DR-AC |

**BREAK PACK PRICING** \* - Prices with this designation indicate a 20% up charge for broken pack quantities.





Scan for more information on the FOREST RMS Recessed Motorized System



## **RMS** RECESSED MOTORIZED SYSTEM

- Heavy duty aluminum extrusion, white, powder coated and lubricated with a patented process. Ultra-quiet and smooth operation for contract or residential applications.
- Maximum weight is 8 lbs/ft.
- Motorize with any Forest Shuttle. See all motor specifications on pages 91-92. All Forest Shuttle motors include a 10 year warranty.
- Control drapes with a gentle tug, wall switch remote, any home automation system or by smart phone app. See control options pages 95-96.

#### **ASSEMBLED PRICING**

Includes track, masters, pinchpleat or ripplefold carriers, recess profile, fixing strip, wedge, motor, pulley, cover plate, and power supply plus choice of EasyTouch remote, Diamond remote or Forest wall switch.

Freight is additional.

| RMS SYSTEM           | first 4 feet | ea. add'l foot |
|----------------------|--------------|----------------|
| Shuttle HD (M) white | \$2,481.31   | \$119.76       |
| Shuttle HD (M) black | \$2,729.44   | \$131.74       |
| Shuttle Eco (S)      | \$2,489.79   | \$119.76       |
| Shuttle iOn          | \$2,654.40   | \$119.76       |

See all motor specifications on pages 93-94.

| RMS |  | COMPONENT   | PRICE   |
|-----|--|---|---|
| •   |  | 52925-25 Shuttle HD (M)<br>52925-59 Shuttle HD (M) black<br>52939-25 Shuttle Eco (S)<br>See motor specs on pages 93-94                  | \$1,338.39 ea.<br>\$1,472.24 ea.<br>\$1,062.81 ea.<br>1/box |
| •   |  | <b>52928-25</b> Power Cord, 7' 6" <b>52934-25</b> Power Cord, 16' includes 24 volt power supply   | \$170.18 ea.<br>1/box                                       |
| •   |  | 52926-25 Shuttle iOn<br>Includes battery pack.<br>Order charging cable below<br>separately, 52924-59.<br>See motor specs on pages 93-94 | \$1,331.03 ea.<br>1/box                                     |
| •   | SE S | <b>52924-59</b> Battery Charger<br>Charges battery included with<br>Shuttle iOn motor above,<br>52926-25.                               | \$81.93 ea.<br>1/box  |
| •   |  | <b>52949-25</b> Battery Pack<br>Additional battery pack<br>for Shuttle iOn motor  | \$506.17 ea.<br>1/box                                       |
| •   |  | 52933-25 white<br>59 black +10%<br>Forest Wall Switch<br>2 channel  | \$213.73 ea.<br>1/box                                       |

| RMS                                   | COMPONENT  | PRICE  |
|---------------------------------------|--|--|
|                                       | 52931-25D white<br>59D black +10%<br>Diamond Sense Remote RF,<br>15 channel w/ holder, range 98'   | \$434.19 ea.<br>1/box  |
| • COMING SOON!                        | <b>52960-25</b> white<br><b>59</b> black +10%<br>EasyTouch Remote RF,<br>6 channel   | \$303.93 ea.<br>1/box  |
|                                       | 52948-25<br>59 black +10%<br>Wi-Fi Dongle<br>For voice and app control over<br>wi-fi. Provides feedback (bi-<br>directional). Use with Shuttles<br>HD and Eco. | \$265.36 ea.<br>1/box  |
| • bond                                | 52955-25 Bond Bridge Pro For voice and app control over RF. Easily pair using the Forest remote. Controls all of your devices in one hub.                      | \$379.00 ea.<br>1/box<br>no discounts<br>taken on this<br>item |
| 1 1 1 1 1 1 1 1 1 1 1 1 1 1 1 1 1 1 1 | 52945-25 white<br>Sidekick Gen 3 Remote<br>Works with or without Bond<br>Bridge Pro. 1-5 channels.   | \$99.00 ea.<br>1/box   |

## DRAPERY MOTORIZATION



SHUTTLE MOTORS | CONTROLS ROADMAP | FMS | RMS | DSXL LED | HANOVER | DRESDEN | DEVENTER MRS | CORDOBA | LONDON

| RMS |             | COMPONENT   | PRICE                                       | RMS |          | COMPONENT   | PRICE  |
|-----|-------------|---|---|-----|----------|---|--|
| •   | 3/4"        | 51623-25<br>RMS Track<br>white<br>23' x 10 tracks/bundle<br>bundle = 230'   | \$14.87/ft.                                 | •   |          | Two Piece Connected Snap<br>Carrier w/ Square Base, in<br>plastic sleeve. Use 1 1/4"<br>snap tape<br>2114-25, 59 black<br>60% fullness, 2 5/8" OC<br>2111-25, 65 brown, 90 grey | \$1.47 ea. \$1.23 ea. /roll of 500  Colors other than white +10% |
| •   | T T 1 5/16" | 51723-25<br>Recess Profile, 23'<br>Order same length<br>as track            | \$19.65/ft.                                 |     | <b>(</b> | 80% fullness, 2 3/8" OC<br>2112-25, 59 black<br>100% fullness, 2 1/8" OC<br>2115-25, 59 black<br>120% fullness, 1 7/8" OC   |  |
| •   | ⊢1 9/16‴ →  | 51724-25  | \$4.13/ft.                                  | •   |          | 9112-25<br>Transport Belt   | \$14.02/ft. 19 \$11.66/ft. /roll 328 ft.                         |
|     |             | Recess Profile Fixing Strip, 23'<br>Order 6" shorter than track             |   |     |          | <b>52512-25</b> white<br><b>59</b> black +10%<br>Transport Belt Connector   | \$14.51 ea. 19<br>\$12.12 ea.<br>/box of 50                      |
| •   | 5           | <b>53914-25</b> Recess Profile Wedge Order 1 per track                      | \$5.80 ea. 19 \$4.81 ea. /box of 10         | •   |          | <b>53903-25</b> Motor Pulley Connects motor to track  | \$97.36 ea.<br>1/box   |
| •   |             | 53908-25 Overlap Right<br>53909-25 Underlap Left<br>FMS Plus Master Carrier | \$46.81 ea. 16<br>\$39.01 ea.<br>/box of 10 | •   |          | <b>53910-25</b><br>Return Pulley  | \$48.65 ea.<br>1/box   |
|     | (D)         |   |   | •   |          | <b>53911-25</b><br>Upside Down Pulley   | \$97.36 ea.<br>1/box   |
| •   |             | <b>52008-25</b> Slim Line Klick Carrier Draperies hang to conceal track     | \$1.31 ea. \$1.08 ea. /box of 250           | •   |          | <b>53912-25</b> Cover Plate for Recess Motor and Return Pulley  | \$5.30 ea.<br>1/box  |
| •   |             | <b>52009-25</b> Ball Bearing Carrier for motorization                       | \$1.84 ea. *** \$1.51 ea. /box of 250       | •   |          | 53913-25<br>Cover Plate<br>for Recess Motor, Upside<br>Down Motor, and Return<br>Pulley   | \$4.47 ea.<br>1/box  |

📅 BREAK PACK PRICING 👸 - Prices with this designation indicate a 20% up charge for broken pack quantities.





Scan for more information on the FOREST DSXL Motorized System



## **DSXL® LED MOTORIZED**DESIGN SYSTEM + LED LIGHTING

- Elegantly shaped aluminum extrusion, white, powder coated and lubricated with a patented process. LED lighting lights up the backside of drapery or the track itself. Ultra-quiet and smooth operation for contract or residential applications.
- LED strips have low energy consumption, are eco-friendly, dimmable. Lifespan is 30,000 hours.
- Maximum weight is 3 lbs/ft.
- Motorize with any Forest Shuttle. See all motor specifications on pages 93-94. All Forest Shuttle motors include a 10 year warranty.
- Control drapes with a gentle tug, wall switch remote, any home automation system or by smart phone app. See control options pages 95-96.

#### ASSEMBLED PRICING

Includes track, masters, pinchpleat or ripplefold carriers, brackets, lighting components, motor, and power supply plus choice of EasyTouch remote, Diamond remote or Forest wall switch. Freight is additional.

| DSXL LED MOTORIZED   | first 4 feet | ea. add'l foot |
|----------------------|--------------|----------------|
| Shuttle HD (M) white | \$3,798.82   | \$139.58       |
| Shuttle Eco (S)      | \$3,261.63   | \$139.58       |

See all motor specifications on pages 93-94.

| DSXL LED | COMPONENT   | PRICE   |
|----------|---|---|
| •        | <b>52925-25</b> Shuttle HD (M)<br><b>52925-59</b> Shuttle HD (M) black<br><b>52939-25</b> Shuttle Eco (S)<br>See motor specs on pages 93-94 | \$1,338.39 ea.<br>\$1,472.24 ea.<br>\$1,062.81 ea.<br>1/box |
| •        | <b>52928-25</b> Power Cord, 7' 6" <b>52934-25</b> Power Cord, 16' includes 24 volt power supply   | \$170.18 ea.<br>1/box                                       |
| •        | 52933-25 white<br>59 black +10%<br>Diamond Sense Wall Switch<br>2 channel   | \$213.73 ea.<br>1/box                                       |
| •        | 52931-25D white<br>59D black +10%<br>Diamond Sense Remote RF,<br>15 channel w/ holder, range 98'  | \$434.19 ea.<br>1/box                                       |

| DSXL LED |   | COMPONENT  | PRICE  |
|----------|---|--|--|
|          |   | 52948-25<br>59 black +10%<br>Wi-Fi Dongle<br>For voice and app control over<br>wi-fi. Provides feedback (bi-<br>directional). Use with Shuttles<br>HD and Eco. | \$265.36 ea.<br>1/box  |
| • 6      | TOMING SOON!                                | 52960-25 white<br>59 black +10%<br>EasyTouch Remote RF,<br>6 channel   | \$303.93 ea.<br>1/box  |
|          | à bond                                      | 52955-25  Bond Bridge Pro For voice and app control over RF. Easily pair using the Forest remote. Controls all of your devices in one hub.                     | \$379.00 ea.<br>1/box<br>no discounts<br>taken on this<br>item |
| •        | - 1 - 2 - 3 - 3 - 3 - 3 - 3 - 3 - 3 - 3 - 3 | 52945-25 white<br>Sidekick Gen 3 Remote<br>Works with or without Bond<br>Bridge Pro. 1-5 channels.   | \$99.00 ea.<br>1/box   |

## DRAPERY MOTORIZATION

FOREST\*

SHUTTLE MOTORS | CONTROLS ROADMAP | FMS | RMS | **DSXL LED** | HANOVER | DRESDEN | DEVENTER MRS | CORDOBA | LONDON

| DSXL LED | COMPONENT  | PRICE                                     | DSXL LED |  | COMPONENT  | PRICE  |
|----------|--|---|----------|--|--|--|
| •        | 3219-25 DSXL LED Motorized Track white   | \$21.62/ft.                               | •        | tananananananananananananananananananan  | <b>9012-25</b><br>Transport Belt<br>Kevlar reinforced  | \$14.02/ft. 15<br>\$11.66/ft.<br>/roll 328 ft. |
|          | 19' x 10 tracks<br>per bundle<br>bundle = 190'   |   | •        |  | <b>52512-25</b> white<br>Transport Belt Connector  | \$14.51 ea. 🈭<br>\$12.12 ea.<br>/box of 50     |
| •        | 2302-25 DSXL Swivel Ceiling Bracket  | \$3.11 ea.  \$2.59 ea. /box of 200        | •        |  | 3203-25<br>Motor Pulley, plastic<br>Connects motor to track  | \$40.76 ea.<br>1/box                           |
| •        | 2301-25 DSXL Wall Bracket w/ Swivel  | \$51.32 ea. 16 \$42.79 ea. //box of 5     | •        |  | <b>3204-25</b><br>Return Pulley, plastic   | \$16.62 ea.<br>1/box                           |
|          |  |   | •        |  | 2402-25<br>Motor Pulley/Return Pulley Set,<br>metal  | \$135.20 ea.<br>1/box                          |
| •        | Two Piece Connected Snap Carrier w/ Square Base, in plastic sleeve. Use 1 1/4" snap tape 2114-25, 59 black 60% fullness, 2 5/8" OC | \$1.47 ea. \$1.23 ea. /roll of 500        | •        | AND THE PARTY OF T | <b>3000-00</b><br>LED Strip, 3000k/24v<br>30,000 hr lifespan, dimmable   | \$70.26 ea.<br>/19' strip<br>\$3.70/ft.        |
|          | 2111-25, 65 brown, 90 grey<br>80% fullness, 2 3/8" OC<br>2112-25, 59 black<br>100% fullness, 2 1/8" OC<br>2115-25, 59 black        | than white +10%                           | •        |  | <b>3010-00</b><br>LED Strip Cover  | \$72.04 ea.<br>/19' strip<br>\$3.79/ft.        |
|          | 120% fullness, 1 7/8" OC   |   | •        |  | <b>3030-00</b> Mounting Device for LED Strip   | \$355.60 ea.                                   |
| •        | 52008-25  Slim Line Klick Carrier  Draperies hang to conceal track   | \$1.31 ea. 😭<br>\$1.08 ea.<br>/box of 250 | •        |  | 3103-25<br>LED Dimmer<br>Allows control of light strip<br>with Diamond remote.   | \$287.39 ea.<br>1/box                          |
| •        | 52009-25  Ball Bearing Carrier for motorization  | \$1.84 ea. 11                             | •        |  | 3100-00 with 6' 6" cord<br>3105-25 with 13" cord<br>LED Cable connects LED<br>Strip 3000-00 to LED Dimmer<br>3103-25 24 volt | \$35.02 ea.<br>\$28.47 ea.<br>1/box            |
| •        | 9040-25<br>FES Butt Master   | \$6.22 ea. 16<br>\$5.18 ea.<br>/box of 25 | •        |  | 3106-25<br>LED Extension Cable<br>for LED cables 3100-00 and<br>3105-25<br>6' 6"   | \$31.63 ea.<br>1/box                           |

🕆 BREAK PACK PRICING 🕆 - Prices with this designation indicate a 20% up charge for broken pack quantities.



#### HANOVER FINISHES XX = finish color



Polished

Chrome



White



Nickel



29 59 Satin Black

## **HANOVER** MOTORIZED SYSTEM

- A sleek stylish motorized profile best suited for light to medium weight draperies.
- Wall or ceiling mount. See bracket count below.

0-5' = 2 brackets 11-15' = 4 brackets 6-10' = 3 brackets 16-20' = 5 brackets

- Motorize with any Forest Shuttle. See all motor specifications on pages 93-94. All Forest Shuttle motors include a 10 year warranty.
- Control drapes with a gentle tug, wall switch, remote, any home automation system or by smart phone app. See control options pages 95-96.

#### ASSEMBLED PRICING

Includes rail, masters, pinchpleat or ripplefold carriers, brackets, motor, power supply, motor pulley, and return pulley plus choice of EasyTouch remote, Diamond remote or Forest wall switch. Freight is additional.

| HANOVER MOTORIZED    | first 4 feet | ea. add'l foot |
|----------------------|--------------|----------------|
| Shuttle HD (M) white | \$5,220.92   | \$496.62       |
| Shuttle HD (M) black | \$5,743.01   | \$546.28       |
| Shuttle Eco (S)      | \$4,953.88   | \$496.62       |
| Shuttle iOn          | \$5,213.19   | \$496.62       |

See all motor specifications on pages 93-94.

| HANOVER | COMPONENT   | PRICE   |
|---------|---|---|
|         | <b>52925-25</b> Shuttle HD (M)<br><b>52925-59</b> Shuttle HD (M) black<br><b>52939-25</b> Shuttle Eco (S)<br>See motor specs on pages 93-94 | \$1,338.39 ea.<br>\$1,472.24 ea.<br>\$1,062.81 ea.<br>1/box |
| •       | <b>52928-25</b> Power Cord, 7' 6" <b>52934-25</b> Power Cord, 16' includes 24 volt power supply   | \$170.18 ea.<br>1/box                                       |
|         | 52926-25 Shuttle iOn<br>Includes battery pack.<br>Order charging cable below<br>separately, 52924-59.<br>See motor specs on pages 93-94     | \$1,331.03 ea.<br>1/box                                     |
|         | <b>52924-59</b> Battery Charger<br>Charges battery included with<br>Shuttle iOn motor above,<br>52926-25.                                   | \$81.93 ea.<br>1/box  |
| •       | <b>52949-25</b> Battery Pack<br>Additional battery pack<br>for Shuttle iOn motor  | \$506.17 ea.<br>1/box                                       |
|         | <b>52933-25</b> white<br><b>59</b> black +10%<br>Forest Wall Switch<br>2 channel  | \$213.73 ea.<br>1/box                                       |

| HANOVER |              | COMPONENT  | PRICE  |
|---------|--------------|--|--|
| •       |              | <b>52931-25D</b> white<br><b>59D</b> black +10%<br>Diamond Sense Remote RF,<br>15 channel w/ holder, range 98'   | \$434.19 ea.<br>1/box  |
| •       | COMING SOON! | <b>52960-25</b> white<br><b>59</b> black +10%<br>EasyTouch Remote RF,<br>6 channel   | \$303.93 ea.<br>1/box  |
| •       |              | 52948-25<br>59 black +10%<br>Wi-Fi Dongle<br>For voice and app control over<br>wi-fi. Provides feedback (bi-<br>directional). Use with Shuttles<br>HD and Eco. | \$265.36 ea.<br>1/box  |
| •       | à bond       | 52955-25 Bond Bridge Pro For voice and app control over RF. Easily pair using the Forest remote. Controls all of your devices in one hub.                      | \$379.00 ea.<br>1/box<br>no discounts<br>taken on this<br>item |
| •       |              | 52945-25 white<br>Sidekick Gen 3 Remote<br>Works with or without Bond<br>Bridge Pro. 1-5 channels.   | \$99.00 ea.<br>1/box   |

## DRAPERY MOTORIZATION

FOREST°

SHUTTLE MOTORS | CONTROLS ROADMAP | FMS | RMS | DSXL LED | HANOVER | DRESDEN | DEVENTER MRS | CORDOBA | LONDON

| HANOVER |                         | COMPONENT  | PRICE                                    | HANOVER |                                | COMPONENT   | PRICE   |
|---------|-------------------------|--|--|---------|--------------------------------|---|---|
| •       | T 11/4"  1 1/4"  1 1/4" | B8223246-XX<br>Hanover Profile<br>19' 7"                       | \$68.65/ft.                              | •       | — 2"— = 5/16"<br>2"<br>2"<br>L | B11473-50-XX<br>Ceiling Bracket<br>2" Projection  | \$142.35 ea.  |
| •       |                         | <b>B8221818-59/90</b><br>Hanover Rail                          | \$15.61/ft.                              | •       | 7 2" = 5/16"<br>2"<br>2 7/6"   | B11473-80-XX<br>Ceiling Bracket<br>2 7/8" Projection  | \$127.72 ea.  |
| •       | 41/2"                   | B11679-L-46-XX<br>Left Motor Pulley                            | \$886.73 ea.                             | •       | 5/8 "                          | <b>B11473-15-XX</b> Ceiling Bracket 5/8" Projection   | \$73.02 ea.   |
| •       | 31/2"                   | B11679-R-46-XX<br>Right Motor Pulley                           | \$886.73 ea.                             | •       | 001                            | Two Piece Connected Snap<br>Carrier w/ Square Base, in<br>plastic sleeve. Use 1 1/4"<br>snap tape<br>2114-25, 59 black<br>60% fullness, 2 5/8" OC<br>2111-25, 65 brown, 90 grey | \$1.47 ea. 19 \$1.23 ea. /roll of 500  Colors other than white +10% |
| •       | 41/2"                   | B11683-L-46-XX<br>Left End Pulley                              | \$491.16 ea.                             |         | (D)                            | 80% fullness, 2 3/8" OC<br>2112-25, 59 black<br>100% fullness, 2 1/8" OC<br>2115-25, 59 black<br>120% fullness, 1 7/8" OC   | T1U /o  |
| •       | 41/2"                   | <b>B11683-R-46-XX</b><br>Right End Pulley                      | \$491.16 ea.                             | •       |                                | <b>52008-25</b> Slim Line Klick Carrier Draperies hang to conceal track   | \$1.31 ea. 16<br>\$1.08 ea.<br>/box of 250                          |
| •       | taanaanananan           | 9012-25<br>Transport Belt<br>Kevlar reinforced                 | \$13.74/ft. 1997                         | •       |                                | <b>52009-25</b> Ball Bearing Carrier for motorization   | \$1.84 ea. 19 \$1.51 ea. /box of 250                                |
| •       |                         | 52512-25 white<br>59 black +10%<br>Transport Belt<br>Connector | \$14.02/ft. 19 \$11.66/ft. /roll 328 ft. | •       | - 11/2"-I                      | <b>52508-25</b> Overlap Right<br><b>52509-25</b> Underlap Left<br><b>59</b> black +10%<br>Belt Master Carrier   | \$15.51 ea. 16 \$12.95 ea. /box of 100                              |
| •       | →31/s"→                 | B11260-130-XX<br>Extended Wall Bracket                         | \$217.17 ea.                             | •       | - 11/2"-I                      | <b>52508-25A</b> Overlap R<br><b>52509-25A</b> Underlap L<br>Belt Master Carrier with snaps   | \$18.39 ea. 15<br>\$15.33 ea.<br>/box of 100                        |
|         | /2"<br>L                | P = 4 3/4"   | t24.55                                   | •       |                                | 52410-25 Butt Right<br>52409-25 Butt Left<br>59 black +10%<br>Butt Master Carrier with snaps  | \$21.38 ea. 1995 \$17.80 ea. 1995 1995 1995 1995 1995 1995 1995 199 |
| •       | 19/16"                  | <b>B11592-00</b><br>Flush Ceiling Bracket                      | \$21.56 ea.                              | •       | 5 5 5 B                        | 2552-25<br>6" Extension Arm for master<br>Use w/ two one-way draw   | \$14.42 ea. 15<br>\$12.03 ea.<br>/box of 50                         |

BREAK PACK PRICING 🕆 - Prices with this designation indicate a 20% up charge for broken pack quantities.







#### DRESDEN FINISHES XX = finish color







26 Brushed Gold



29 Satin Nickel



Black

## **DRESDEN** MOTORIZED

- 1 1/8" motorized system best suited for light to medium weight draperies.
- Rail can be bent or curved. An actual size template is required. See pages 17-18 for more information. Polished chrome cannot be bent or curved.
- Wall or ceiling mount. See bracket count below.

0-5' = 2 brackets 11-15' = 4 brackets 6-10' = 3 brackets 16-20' = 5 brackets

- Motorize with any Forest Shuttle. See all motor specifications on pages 93-94. All Forest Shuttle motors include a 10 year warranty.
- Control drapes with a gentle tug, wall switch, remote, any home automation system or by smart phone app. See control options pages 95-96.

#### ASSEMBLED PRICING

Includes rail, masters, pinchpleat or ripplefold carriers, brackets, motor, power supply, motor pulley, return pulley, single wall brackets plus choice of EasyTouch remote, Diamond remote or Forest wall switch. Finials are optional and should be ordered separately. Freight is additional.

| DRESDEN MOTORIZED    | first 4 feet | ea. add'l foot |
|----------------------|--------------|----------------|
| Shuttle HD (M) white | \$3,617.20   | \$159.76       |
| Shuttle HD (M) black | \$3,978.90   | \$175.74       |
| Shuttle Eco (S)      | \$3,546.79   | \$159.76       |
| Shuttle iOn          | \$3,609.83   | \$159.76       |
|                      |              |                |

See all motor specifications on pages 93-94.

#### DRESDEN MOTORIZED FINIALS - OPTIONAL



B124028-XX End Cap Finial \$56.65 ea.



B610-XX Napoli Finial \$401.96 ea.



B690-XX Pescara Finial \$319.62 ea.



B660-22, 24, 29, 70 Roma Finial \$567.08 ea.



B3362-XX Alassio Finial \$323.64 ea.



B650-22, 29, 59 Verona Finial \$438.48 ea.



**B3389-100**Ardea Finial \$540.64 ea. **B3389/1-XX**Socket for Ardea Finial \$108.72 ea.

FOREST°

SHUTTLE MOTORS | CONTROLS ROADMAP | FMS | RMS | DSXL LED | HANOVER | **DRESDEN** | DEVENTER MRS | CORDOBA | LONDON

| DRESDEN |   | COMPONENT  | PRICE                                    | DRESDEN |   | COMPONENT   | PRICE  |
|---------|---|--|--|---------|---|---|--|
| •       | 11/4"                                   | <b>B809-28-XX</b><br>1 1/8" Aluminum Rail<br>19' 7"            | \$57.95/ft.                              | •       | 21/2"                                     | B11670-V-XX Adjustable Wall Bracket   | \$262.96 ea.   |
| •       | 41/4"                                   | <b>B899-4-00</b><br>Rail Connector                             | \$48.05 ea.                              | •       | 1 11/16 "                                 | B11873-50-XX<br>Ceiling Bracket   | \$262.96 ea.   |
| •       | 43/4"                                   | B11679-L-XX<br>B11679-R-XX<br>Forest Shuttle<br>Motor Pulley   | \$667.54 ea.                             | •       | <br>⊢5/6"-l                               | B11873-15-XX  | \$68.78 ea.  |
| •       | L A318                                  | B11699-L-XX<br>B11699-R-XX<br>Somfy Motor Pulley               | \$599.88 ea.                             |         | 5/8"<br>L=9/16"1                          | Ceiling Bracket<br>5/8" Projection  |  |
| •       | → 4 <sup>3</sup> /4" →                  | B11669-L-XX<br>B11669-R-XX                                     | \$777.55 ea.                             | •       | T<br>3/4"<br>⊥<br>⊢13/4" ⊢                | 53408-22,24,29,59<br>Flush Ceiling Bracket<br>Cannot use finials with this<br>bracket                                     | \$25.56 ea.  |
|         |   | Lutron Motor Pulley B11659-L-22,29,59                          | \$734.29 ea.                             | •       |   | Two Piece Connected Snap<br>Carrier w/ Square Base, in<br>plastic sleeve. Use 1 1/4"                                      | \$1.47 ea. 16 \$1.23 ea. /roll of 500  |
| •       | Ale A                                   | B11659-R-22,29,59<br>Rollease Motor Pulley                     | \$7.5 (1.25 cu.                          |         | â   | snap tape<br><b>2114-25, 59</b> black<br>60% fullness, 2 5/8" OC<br><b>2111-25, 65</b> brown, <b>90</b> grey              | Colors other<br>than white<br>+10%   |
| •       | 4 3/4" ——                               | B11683-L-XX<br>B11683-R-XX<br>Standard Return Pulley           | \$303.43 ea.                             |         | <b>(</b>                                  | 80% fullness, 2 3/8" OC<br>2112-25, 59 black<br>100% fullness, 2 1/8" OC<br>2115-25, 59 black<br>120% fullness, 1 7/8" OC |  |
| •       | ~11/2°4                                 | B11683-41-XX<br>Short Return Pulley<br>for one-way draw        | \$202.34 ea.                             | •       |   | 52008-25<br>Slim Line Klick Carrier<br>Draperies hand to conceal<br>track   | \$1.31 ea. 1997<br>\$1.08 ea.<br>/box of 250   |
| •       | T 11/8"                                 | B122028-XX<br>Inside Mount Bracket                             | \$113.26 ea.                             | •       |   | <b>52009-25</b> Ball Bearing Carrier for motorization   | \$1.84 ea. 16 \$1.51 ea. 16 /box of 250  |
| •       | lannananananananananananananananananana | 9012-25<br>Transport Belt<br>Kevlar reinforced                 | \$14.02/ft. 19 \$11.66/ft. /roll 328 ft. | •       | 000000000000000000000000000000000000000   | <b>52508-25</b> Overlap R<br><b>52509-25</b> Underlap L<br>Belt Master Carrier  | \$15.51 ea. 19 \$12.95 ea. 100 // 100  |
| •       |   | 52512-25 white<br>59 black +10%<br>Transport Belt<br>Connector | \$14.51 ea. 19 \$12.12 ea. /box of 50    | •       | Doc 0 0 0 0 0 0 0 0 0 0 0 0 0 0 0 0 0 0 0 | <b>52508-25A</b> Overlap R<br><b>52509-25A</b> Underlap L<br>Belt Master Carrier with snaps                               | \$18.39 ea. 1997 \$15.33 ea. 1997 1907 1909 1909 1909 1909 1909 1909   |
| •       | 17/8"                                   | B11670-120-XX<br>Single Bracket                                | \$189.07 ea.                             | •       |   | 52410-25 Butt Right<br>52409-25 Butt Left<br>59 black +10%<br>Butt Master Carrier with snaps                              | \$21.38 ea. 1997 \$17.80 ea. 1997 // 199 |
| •       | 2 1/2" 41/2" 41/2" 41/2"                | B11672-220-XX  Double Bracket                                  | \$214.43 ea.                             | •       | 50.00                                     | 2552-25<br>6" Extension Arm for master<br>Use w/ two one-way draw   | \$14.42 ea. 1997<br>\$12.03 ea.<br>1997/box of 50  |

👸 BREAK PACK PRICING 👸 - Prices with this designation indicate a 20% up charge for broken pack quantities.

SHUTTLE MOTORS | CONTROLS ROADMAP | FMS | RMS | DSXL LED | HANOVER | **DRESDEN** | DEVENTER MRS | CORDOBA | LONDON

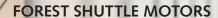
### WEAR RESISTANT PULLEY HOUSING

For low wear operation the pulley housing has been equipped with high quality ball bearings.



### **REINFORCED BELT**

The Kevlar reinforced belt runs quietly and has superior longevity.



- Touch Impulse Technology opens or closes drapes with a gentle tug.
- Integrated emergency control insures manual operation of the drapery in case of power failure.
- Choose the Forest Shuttle Eco for lightweight fabrics.
- Choose the Forest Shuttle HD for strength at an economical price.
- Choose the Shuttle iOn when a power source is not close by.
- All Forest Shuttle motors come with a 10-year warranty.

| DRESDEN | COMPONENT   | PRICE   | DRESDEN |   | COMPONENT   | PRICE                                 |
|---------|---|---|---------|---|---|---------------------------------------|
| •       | <b>52925-25</b> Shuttle HD (M)<br><b>52925-59</b> Shuttle HD (M) black<br><b>52939-25</b> Shuttle Eco (S)<br>See motor specs on pages 93-94 | \$1,338.39 ea.<br>\$1,472.24 ea.<br>\$1,062.81 ea.<br>1/box | •       |   | <b>52931-25D</b> white<br><b>59D</b> black +10%<br>Diamond Sense Remote RF,<br>15 channel w/ holder, range 98'            | \$434.19 ea.<br>1/box                 |
| •       | <b>52928-25</b> Power Cord, 7' 6" <b>52934-25</b> Power Cord, 16' includes 24 volt power supply   | \$170.18 ea.<br>1/box                                       | •       | COMING SOON!                            | 52960-25 white<br>59 black +10%<br>EasyTouch Remote RF,<br>6 channel  | \$303.93 ea.<br>1/box                 |
|         | 52926-25 Shuttle iOn Includes battery pack. Order charging cable below separately, 52924-59. See motor specs on pages 93-94                 | \$1,331.03 ea.<br>1/box                                     | 3       |   | 52948-25<br>59 black +10%<br>Wi-Fi Dongle<br>For voice and app control over<br>wi-fi. Provides feedback (bi-              | \$265.36 ea.<br>1/box                 |
| ٠       | <b>52924-59</b> Battery Charger Charges battery included with   | \$81.93 ea.<br>1/box  |         |   | directional). Use with Shuttles<br>HD and Eco.  |                                       |
|         | Shuttle iOn motor above, 52926-25.  |   | JI:     | & bond                                  | <b>52955-25</b> Bond Bridge Pro   | \$379.00 ea.<br>1/box                 |
| •       | <b>52949-25</b> Battery Pack<br>Additional battery pack<br>for Shuttle iOn motor  | \$506.17 ea.<br>1/box                                       |         | 0                                       | For voice and app control<br>over RF. Easily pair using the<br>Forest remote. Controls all<br>of your devices in one hub. | no discounts<br>taken on this<br>item |
| •       | <b>52933-25</b> white<br><b>59</b> black +10%<br>Forest Wall Switch<br>2 channel  | \$213.73 ea.<br>1/box                                       | •       | - 1 - 2 - 2 - 2 - 2 - 2 - 2 - 2 - 2 - 2 | 52945-25 white<br>Sidekick Gen 3 Remote<br>Works with or without Bond<br>Bridge Pro. 1-5 channels.                        | \$99.00 ea.<br>1/box                  |









### MRS COLLECTION FINISHES XX = finish color



Satin Nickel







89 Graphite

# **DEVENTER MRS®**MOTORIZED

- 1 1/8" motorized system best suited for light to medium weight draperies.
- Wall or ceiling mount. See bracket count below.

0-5' = 2 brackets 11-15' = 4 brackets 6-10' = 3 brackets 16-20' = 5 brackets

- Motorize with any Forest Shuttle. See all motor specifications on pages 93-94. All Forest Shuttle motors include a 10 year warranty.
- Control drapes with a gentle tug, wall switch, remote, any home automation system or by smart phone app. See control options pages 95-96.

### ASSEMBLED PRICING

Includes rail, motor, power supply, motor pulley, return pulley, wall or ceiling brackets, carriers, and masters plus EasyTouch remote, Diamond remote or Forest wall switch. Double sets are available. Freight is additional.

| DEVENTER MRS MOTORIZED | first 4 feet | ea. add'l foot |
|------------------------|--------------|----------------|
| Shuttle HD (M) white   | \$3,277.25   | \$100.41       |
| Shuttle HD (M) black   | \$3,604.98   | \$110.45       |
| Shuttle Eco (S)        | \$3,210.77   | \$100.41       |
| Shuttle iOn            | \$3,364.43   | \$100.41       |

See all motor specifications on pages 93-94.

| DEV MRS |     | COMPONENT   | PRICE   |
|---------|-----|---|---|
| •       |     | 52925-25 Shuttle HD (M)<br>52925-59 Shuttle HD (M) black<br>52939-25 Shuttle Eco (S)<br>See motor specs on pages 93-94                  | \$1,338.39 ea.<br>\$1,472.24 ea.<br>\$1,062.81 ea.<br>1/box |
| •       |     | <b>52928-25</b> Power Cord, 7' 6" <b>52934-25</b> Power Cord, 16' includes 24 volt power supply   | \$170.18 ea.<br>1/box                                       |
| •       |     | 52926-25 Shuttle iOn<br>Includes battery pack.<br>Order charging cable below<br>separately, 52924-59.<br>See motor specs on pages 93-94 | \$1,331.03 ea.<br>1/box                                     |
| •       |     | <b>52924-59</b> Battery Charger<br>Charges battery included with<br>Shuttle iOn motor above,<br>52926-25.                               | \$81.93 ea.<br>1/box  |
| •       |     | <b>52949-25</b> Battery Pack<br>Additional battery pack<br>for Shuttle iOn motor  | \$506.17 ea.<br>1/box                                       |
| •       | 000 | 52933-25 white<br>59 black +10%<br>Forest Wall Switch<br>2 channel  | \$213.73 ea.<br>1/box                                       |

| DEV MRS |              | COMPONENT  | PRICE  |
|---------|--------------|--|--|
| •       |              | 52931-25D white<br>59D black +10%<br>Diamond Sense Remote RF,<br>15 channel w/ holder, range 98'   | \$434.19 ea.<br>1/box  |
| •       | COMING SOON! | <b>52960-25</b> white<br><b>59</b> black +10%<br>EasyTouch Remote RF,<br>6 channel   | \$303.93 ea.<br>1/box  |
| •       |              | 52948-25<br>59 black +10%<br>Wi-Fi Dongle<br>For voice and app control over<br>wi-fi. Provides feedback (bi-<br>directional). Use with Shuttles<br>HD and Eco. | \$265.36 ea.<br>1/box  |
| •       | & bond       | 52955-25 Bond Bridge Pro For voice and app control over RF. Easily pair using the Forest remote. Controls all of your devices in one hub.                      | \$379.00 ea.<br>1/box<br>no discounts<br>taken on this<br>item |
| •       |              | 52945-25 white<br>Sidekick Gen 3 Remote<br>Works with or without Bond<br>Bridge Pro. 1-5 channels.   | \$99.00 ea.<br>1/box   |

FORES T

SHUTTLE MOTORS | CONTROLS ROADMAP | FMS | RMS | DSXL LED | HANOVER | DRESDEN | **DEVENTER MRS** | CORDOBA | LONDON

| ss      |                   |   |   | ss      |   |  |   |
|---------|-------------------|---|---|---------|---|--|---|
| DEV MRS |                   | COMPONENT   | PRICE   | DEV MRS |   | COMPONENT  | PRICE   |
| •       | 11/2"             | <b>51919-XX</b> 1 1/8" Aluminum Rail 19' 7"                               | \$56.21/ft.                                     | •       | T<br>1 1/8"   | <b>52430-XX</b><br>End Cap Finial  | \$48.47 ea.<br>10/box                         |
| •       | 3"                | <b>53413-90</b> Rail Connector aluminum, 3"                               | \$23.76 ea.<br>25/box                           | •       | 2 1/8"  | <b>52431-XX</b><br>Ball Finial   | \$101.60 ea.<br>10/box                        |
| •       | 43/4"             | <b>51901-XX</b> Left Motor Pulley <b>51902-XX</b> Right Motor Pulley      | \$463.60 ea.                                    | •       | 1 1/8" L L L L L L L L L L L L L L L L L L L                      | → <b>52432-XX</b><br>Notched Finial  | \$55.97 ea.<br>10/box                         |
| •       | 43/4"             | 51903-XX<br>Left Return Pulley<br>51904-XX<br>Right Return Pulley         | \$200.12 ea.                                    | •       | T<br>3/ <sub>4</sub> "<br>⊥<br>⊢1 <sup>3</sup> / <sub>4</sub> " ⊢ | 53408-25, 29, 59, 81<br>Flush Ceiling Bracket<br>Cannot use finials  | \$25.56 ea.                                   |
| •       |                   | <b>51905-XX</b><br>Motor Pulley Universal                                 | \$427.89 ea.                                    | •       |   | Two Piece Connected Snap Carrier w/ Square Base, in plastic sleeve. Use 1 1/4" snap tape 2114-25, 59 black   | \$1.47 ea. 1997<br>\$1.23 ea.<br>/roll of 500 |
| •       |                   | <b>51906-25, 59</b><br>Motor Pulley Universal<br>Cap Set                  | \$4.10 ea.                                      |         |   | 60% fullness, 2 5/8" OC<br>2111-25, 65 brown, 90 grey<br>80% fullness, 2 3/8" OC<br>2112-25, 59 black<br>100% fullness, 2 1/8" OC<br>2115-25, 59 black | Colors other<br>than white<br>+10%            |
| •       |                   | <b>51907-XX</b> Motor Pulley Universal End Cap Finial                     | \$81.04 ea.                                     | •       |   | 120% fullness, 1 7/8" OC<br>52008-25<br>59 black, 65 brown +10%  | \$1.31 ea. 🕆                                  |
|         |                   | <b>51908-XX</b><br>Reutrn Pulley Universal                                | \$219.92 ea.                                    |         |   | Slim Line Klick Carrier Draperies hang to conceal track  | \$1.08 ea.<br>/box of 250                     |
| •       | lannannannan (il) | 9012-25<br>Transport Belt<br>Kevlar reinforced                            | \$14.02/ft. 1997 \$11.66/ft. 1997 /roll 328 ft. | •       |   | <b>52009-25</b> Ball Bearing Carrier for motorization  | \$1.84 ea. 16 \$1.51 ea. /box of 250          |
| •       |                   | <b>52512-25</b> white<br><b>59</b> black +10%<br>Transport Belt Connector | \$14.51 ea. 1997 \$12.12 ea. 1997   10          | •       | 0 0 0 0 0 0 0 0 0 0 0 0 0 0 0 0 0 0 0                             | <b>52508-25</b> Overlap R<br><b>52509-25</b> Underlap L<br>Belt Master Carrier   | \$15.51 ea. 16 \$12.95 ea. /box of 100        |
| •       | 21/2"             | 53402-XX Extended Single Bracket  | \$92.22 ea.<br>2/box                            | •       | 00 00 00 00 00 00 00 00 00 00 00 00 00                            | <b>52508-25A</b> Overlap R <b>52509-25A</b> Underlap L Belt Master Carrier with snaps  | \$18.39 ea. 19 \$15.33 ea. /box of 100        |
| •       | 1 1/g"            | <b>53412-XX</b><br>Inside Mount Bracket                                   | \$110.78 ea.                                    | •       |   | 52410-25 Butt Right 52409-25 Butt Left 59 black +10% Butt Master Carrier with snaps  | \$21.38 ea. 16 \$17.80 ea. /box of 50         |

📸 BREAK PACK PRICING 🗃 - Prices with this designation indicate a 20% up charge for broken pack quantities.





Scan for more information on FOREST MOTORIZED CORDOBA



# **CORDOBA** MOTORIZED

- Forest FMS Track with 2" Cordoba Collection wood pole fascia
- Motorize with any Forest Shuttle. See all motor specifications on pages 93-94.
   All Forest Shuttle motors include a 10 year warranty.
- Control drapes with a gentle tug, wall switch, remote, any home automation system or by smart phone app. See control options pages 95-96.

### ASSEMBLED PRICING

Includes assembled track, wood fascia, motor, power supply, and brackets plus EasyTouch remote, Diamond remote or Forest wall switch. Add 10% for black motor and track. Freight is additional.

| CORDOBA MOTORIZED    | HD (M) white | Eco (S)      | iOn          | All           |
|----------------------|--------------|--------------|--------------|---------------|
|                      | first 4 feet | first 4 feet | first 4 feet | ea. add'l ft. |
| 2" Single Unfinished | \$2,459.04   | \$2,251.62   | \$2,245.58   | \$68.16       |
| 2" Single Finished   | \$2,529.59   | \$2,322.20   | \$2,316.14   | \$82.96       |
| 2" Double Unfinished | \$4,661.66   | \$4,454.25   | \$4,448.20   | \$121.48      |
| 2" Double Finished   | \$4,742.70   | \$4,535.29   | \$4,529.24   | \$128.89      |
|                      |              |              |              |               |

See all motor specifications on pages 93-94.

### CORDOBA COLLECTION FINISHES XX = finish color



Unfinished

00



White



Leather\*













|        |       | 2200  |       |        |         |
|--------|-------|-------|-------|--------|---------|
| 58     | 59    | 70    | 71    | 72     | 73      |
| Stone* | Black | Hazel | Honey | Walnut | Natural |

| CORDOBA | COMPONENT   | PRICE   |
|---------|---|---|
|         | 52925-25 Shuttle HD (M)<br>52925-59 Shuttle HD (M) black<br>52939-25 Shuttle Eco (S)<br>See motor specs on pages 93-94      | \$1,338.39 ea.<br>\$1,472.24 ea.<br>\$1,062.81 ea.<br>1/box |
| •       | 52928-25 Power Cord, 7' 6"<br>52934-25 Power Cord, 16'<br>includes 24 volt power supply                                     | \$170.18 ea.<br>1/box                                       |
|         | 52926-25 Shuttle iOn Includes battery pack. Order charging cable below separately, 52924-59. See motor specs on pages 93-94 | \$1,331.03 ea.<br>1/box                                     |
|         | <b>52924-59</b> Battery Charger<br>Charges battery included with<br>Shuttle iOn motor above,<br>52926-25.                   | \$81.93 ea.<br>1/box  |
| •       | <b>52949-25</b> Battery Pack<br>Additional battery pack<br>for Shuttle iOn motor  | \$506.17 ea.<br>1/box                                       |
|         | <b>52933-25</b> white<br><b>59</b> black +10%<br>Forest Wall Switch<br>2 channel  | \$213.73 ea.<br>1/box                                       |

| CORDOBA |  | COMPONENT  | PRICE  |
|---------|--|--|--|
| •       | The state of the s | <b>52931-25D</b> white<br><b>59D</b> black +10%<br>Diamond Sense Remote RF,<br>15 channel w/ holder, range 98'   | \$434.19 ea.<br>1/box  |
| •       | COMING SOON!   | 52960-25 white<br>59 black +10%<br>EasyTouch Remote RF,<br>6 channel   | \$303.93 ea.<br>1/box  |
| •       |  | 52948-25<br>59 black +10%<br>Wi-Fi Dongle<br>For voice and app control over<br>wi-fi. Provides feedback (bi-<br>directional). Use with Shuttles<br>HD and Eco. | \$265.36 ea.<br>1/box  |
| •       | à bond   | 52955-25 Bond Bridge Pro For voice and app control over RF. Easily pair using the Forest remote. Controls all of your devices in one hub.                      | \$379.00 ea.<br>1/box<br>no discounts<br>taken on this<br>item |
| •       | 1  | 52945-25 white<br>Sidekick Gen 3 Remote<br>Works with or without Bond<br>Bridge Pro. 1-5 channels.   | \$99.00 ea.<br>1/box   |

FOREST\*

SHUTTLE MOTORS | CONTROLS ROADMAP | FMS | RMS | DSXL LED | HANOVER | DRESDEN | DEVENTER MRS | CORDOBA | LONDON

| 3/4" <b>→</b> 5  | COMPONENT   | PRICE   | OOB/  |   |   |  |
|--|---|---|---|---|---|--|
| 5  |   |   | CORDOBA   |   | COMPONENT   | PRICE  |
| 3/4" F   | 23' x 10 tracks per bundle                                | \$7.00/ft.  | •   |   | <b>52009-25</b> Ball Bearing Carrier for motorization   | \$1.84 ea. 19 \$1.51 ea. /box of 250   |
|  |   | See pricing pages 63 & 65   | •   | 00 00 00 00 00 00 00 00 00 00 00 00 00  | 52508-25 Overlap Right<br>52509-25 Underlap Left<br>59 black +10%<br>Belt Master Carrier  | \$15.51 ea. 🖰<br>\$12.95 ea.<br>/box of 100  |
| The state of the s |   | See pricing pages 63 & 65   | •   |   | 52508-25A Overlap Right<br>52509-25A Underlap Left<br>59A black +10%<br>Belt Master Carrier with snaps  | \$18.39 ea. 16<br>\$15.33 ea.<br>/box of 100   |
| 2  | 2" Cordoba End Cap  | See pricing pages 63 & 65   | •   | F-11/2"4  | <b>52410-25</b> Butt Right <b>52409-25</b> Butt Left  | \$21.38 ea. 🎬<br>\$17.80 ea.   |
| 5  | <b>59</b> black +10%                                      | \$20.37 ea.   |   | F   | <b>59</b> black +10%<br>Butt Master Carrier with<br>snaps   | /box of 50   |
| 5<br>3<br>h  | 59 black +10%<br>8" Single Wall Bracket<br>neavy duty     | \$14.58 ea. *** \$12.15 ea. /box of 20  | •   | 60 · 0 · 0  | 2552-25<br>6" Extension Arm for master<br>Use w/ two one-way draw   | \$14.42 ea. \$12.03 ea. /box of 50   |
| 5<br>6<br>h  | 59 black +10%<br>5" Double Wall Bracket<br>neavy duty     | \$20.90 ea. 19 \$17.41 ea. /box of 15   | •   |   | <b>52903-25 59</b> black +10% Forest Shuttle Motor Pulley Connects motor to track   | \$74.45 ea.<br>1/box   |
| 5<br>V   | 5 <b>9</b> black +10%<br>Vall Bracket Cover               | \$3.76 ea. 🈭<br>\$3.13 ea.<br>/box of 50  | •   | 5   | MTDR-EP-DR-AC<br>Rollease Motor Pulley<br>Connects motor to track   | \$74.45 ea.<br>1/box   |
| 2111<br>2112   | -25 80% fullness 2 3/8" OC<br>-25 100% fullness 2 1/8" OC | \$1.47 ea. \$1.23 ea. /roll of 500  | •   |   | <b>52910-25 59</b> black +10% Return Pulley   | \$42.80 ea.<br>1/box   |
| <b>59</b> bl   | <b>59</b> black +10%<br>Two-Piece Connected Snap Carrier  |   | •   | taaaaaaaaaaaa   | 9012-25<br>Transport Belt<br>Kevlar reinforced  | \$14.02/ft. 10 \$11.66/ft. /roll 328 ft.   |
| <b>5</b><br>S  | 5 <b>9</b> black +10%<br>Blim Line Klick Carrier          | \$1.31 ea. 😭<br>\$1.08 ea.<br>/box of 250   | •   |   | <b>52512-25</b> white<br><b>59</b> black +10%<br>Transport Belt Connector   | \$14.51 ea. \$12.12 ea. /box of 50   |
|  | 2114<br>2111<br>2112<br>2115<br>59 b<br>Two-w/ S          | 23' x 10 tracks per bundle bundle = 230'  1051RSW-XX 2" Cordoba Smooth, 14'  1051RRW-XX 2" Cordoba Reeded, 14'  1151WEN-XX 2" Cordoba End Cap See all finials page 80  3906-25 59 black +10% Track Connector & key 3904-00  3280-25 59 black +10% 3" Single Wall Bracket heavy duty projection 2 1/2"  3281-25 59 black +10% 6" Double Wall Bracket heavy duty projection 1 1/2", 5 1/2"  32801-25 59 black +10% Wall Bracket Cover use with 3280 & 3281  2114-25 60% fullness 2 5/8" OC 2111-25 80% fullness 2 1/8" OC 2115-25 120% fullness 1 7/8" OC 59 black +10% | 23' x 10 tracks per bundle bundle = 230'  1051RSW-XX 2" Cordoba Smooth, 14'  1051RRW-XX 2" Cordoba Reeded, 14'  2" Cordoba End Cap pages 63 & 65  2" Cordoba End Cap pages 63 & 65  3906-25 59 black +10% Track Connector & key 3904-00  3280-25 59 black +10% 3" Single Wall Bracket heavy duty projection 2 1/2"  3281-25 59 black +10% 6" Double Wall Bracket heavy duty projection 1 1/2", 5 1/2"  32801-25 59 black +10% Wall Bracket Cover use with 3280 & 3281  2114-25 60% fullness 2 5/8" OC 2112-25 100% fullness 2 1/8" OC 2112-25 120% fullness 2 | 23' x 10 tracks per bundle bundle = 230'  1051RSW-XX 2" Cordoba Smooth, 14'  1051RRW-XX 2" Cordoba Reeded, 14'  See pricing pages 63 & 65  1151WEN-XX 2" Cordoba End Cap pages 63 & 65  2" Cordoba End Cap pages 63 & 65  3906-25 59 black +10% Track Connector & key 3904-00  3280-25 59 black +10% 3" Single Wall Bracket heavy duty projection 2 1/2"  3281-25 59 black +10% 6" Double Wall Bracket heavy duty projection 1 1/2", 5 1/2"  32801-25 59 black +10% Wall Bracket Cover use with 3280 & 3281  2114-25 60% fullness 2 5/8" OC 2111-25 80% fullness 2 1/8" OC 2112-25 100% fullness 2 1/8" OC 2115-25 120% fullness 2 1/8" OC 2115-25 120% fullness 1 7/8" OC 59 black +10% Two-Piece Connected Snap Carrier w/ Square Base, use 4 1/4" snap tape. | 23'x 10 tracks per bundle bundle = 230'  1051RSW-XX 2" Cordoba Smooth, 14'  See pricing pages 63 & 65  1051RRW-XX 2" Cordoba End Cap pages 63 & 65  2" Cordoba End Cap pages 63 & 65  See all finials page 80  3906-25 59 black +10% Track Connector & key 3904-00  3280-25 59 black +10% 3" Single Wall Bracket heavy duty projection 2 1/2"  3281-25 59 black +10% 6" Double Wall Bracket heavy duty projection 1 1/2", 5 1/2"  3280-25 59 black +10% 31-25 59 black +10% 512.15 ea.  //box of 20  211-25 80% fullness 2 3/8" OC 2111-25 80% fullness 2 3/8" OC 2112-25 100% fullness 2 3/8" OC 2115-25 120% fullness 1 7/8" OC 212-25 100% fullness 1 7/8" OC 2115-25 120% fullness 1 7/8" | ### FMS Track 23' x 10 tracks per bundle bundle = 230'  1051RSW-XX 2" Cordoba Smooth, 14'  1051RRW-XX 2" Cordoba Reeded, 14' 2" Cordoba Reeded, 14'  1051RRW-XX 2" Cordoba End Cap See pricing pages 63 & 65  1151WEN-XX 2" Cordoba End Cap See all finials page 80  25208-25 A Underlap Left 59 black +10% Belt Master Carrier with snaps  1240-25 Butt Right 5209-25 Butt Right 5240-25 Butt Right 59 black +10% 812.15 ea. 15 Single Wall Bracket heavy duty projection 2 1/2"  3280-25 59 black +10% 517.41 ea. /box of 20 2112-25 100% fullness 2 5/8" OC 2112-25 100% fullness 2 1/8" OC 2112-25 100% fullness 1 1/8" OC 59 black +10% Forest Shuttle Motor Pulley Connects motor to track  MTDR-EP.DR-AC Rollease Motor Pulley Connects motor to track  ### MTDR-EP.DR-AC Rollease Motor Pulley Connects motor to track  ### MTDR-EP.DR-AC Rollease Motor Pulley Connects motor to track  ### MTDR-EP.DR-AC Rollease Motor Pulley Connects motor to track  ### MTDR-EP.DR-AC Simultines Kick Carrier w/ Square Base, use 4 1/4" snap tape.  ### MTDR-EP.DR-AC Simultines Kick Carrier w/ Square Base, use 4 1/4" snap tape.  ### MTDR-EP.DR-AC Simultines Kick Carrier ## |

BREAK PACK PRICING 🕆 - Prices with this designation indicate a 20% up charge for broken pack quantities.





Scan for more information on FOREST MOTORIZED LONDON



# **LONDON MOTORIZED**

- Forest FMS Track with 1 3/4" London Collection wood pole fascia.
- Motorize with any Forest Shuttle. See all motor specifications on pages 93-94. All Forest Shuttle motors include a 10 year warranty.
- Control drapes with a gentle tug, wall switch, remote, any home automation system or by smart phone app. See control options pages 95-96.

### ASSEMBLED PRICING

Includes assembled track, wood fascia, motor, power supply, and brackets plus EasyTouch remote, Diamond remote or Forest wall switch. Finials are additional and can be found on page 88. Add 10% for black motor and track. Freight is additional.

| HD (M) white | Eco (S)                    | iOn                   | All   |
|--------------|----------------------------|-----------------------|---|
| first 4 feet | first 4 feet               | first 4 feet          | ea. add'l ft.   |
| \$2,664.97   | \$2,410.64                 | \$2,569.36            | \$128.96  |
| \$5,213.71   | \$4,830.00                 | \$4,993.78            | \$205.68  |
|              | first 4 feet<br>\$2,664.97 | \$2,664.97 \$2,410.64 | first 4 feet         first 4 feet         first 4 feet           \$2,664.97         \$2,410.64         \$2,569.36 |

### LONDON COLLECTION FINISHES XX = finish color









Antique Gold



Burnished Gold



Dark Pewter



Distressed Ivory

\$213.73 ea.

1/box



Polished Chrome



Polished Brass



Satin Nickel



| LONDO | COMPONENT   | PRICE   |
|-------|---|---|
| •     | 52925-25 Shuttle HD (M)<br>52925-59 Shuttle HD (M) black<br>52939-25 Shuttle Eco (S)<br>See motor specs on pages 93-94                  | \$1,338.39 ea.<br>\$1,472.24 ea.<br>\$1,062.81 ea.<br>1/box |
| •     | <b>52928-25</b> Power Cord, 7' 6" <b>52934-25</b> Power Cord, 16' includes 24 volt power supply   | \$170.18 ea.<br>1/box                                       |
| •     | 52926-25 Shuttle iOn<br>Includes battery pack.<br>Order charging cable below<br>separately, 52924-59.<br>See motor specs on pages 93-94 | \$1,331.03 ea.<br>1/box                                     |
| •     | <b>52924-59</b> Battery Charger<br>Charges battery included with<br>Shuttle iOn motor above,<br>52926-25.                               | \$81.93 ea.<br>1/box  |
| •     | <b>52949-25</b> Battery Pack<br>Additional battery pack<br>for Shuttle iOn motor  | \$506.17 ea.<br>1/box                                       |

52933-25 white

Forest Wall Switch 2 channel

59 black +10%

| LONDON |              | COMPONENT  | PRICE  |
|--------|--------------|--|--|
| •      |              | <b>52931-25D</b> white<br><b>59D</b> black +10%<br>Diamond Sense Remote RF,<br>15 channel w/ holder, range 98'   | \$434.19 ea.<br>1/box  |
| •      | COMING SOON! | 52960-25 white<br>59 black +10%<br>EasyTouch Remote RF,<br>6 channel   | \$303.93 ea.<br>1/box  |
| -      |              | 52948-25<br>59 black +10%<br>Wi-Fi Dongle<br>For voice and app control over<br>wi-fi. Provides feedback (bi-<br>directional). Use with Shuttles<br>HD and Eco. | \$265.36 ea.<br>1/box  |
| -      | to bond      | 52955-25 Bond Bridge Pro For voice and app control over RF. Easily pair using the Forest remote. Controls all of your devices in one hub.                      | \$379.00 ea.<br>1/box<br>no discounts<br>taken on this<br>item |
| •      |              | 52945-25 white<br>Sidekick Gen 3 Remote<br>Works with or without Bond<br>Bridge Pro. 1-5 channels.   | \$99.00 ea.<br>1/box   |



SHUTTLE MOTORS | CONTROLS ROADMAP | FMS | RMS | DSXL LED | HANOVER | DRESDEN | DEVENTER MRS | CORDOBA | LONDON

| LONDON |          | COMPONENT  | PRICE  | LONDON |  | COMPONENT   | PRICE   |
|--------|----------|--|--|--------|--|---|---|
| •      | 3/4"     | 51323-25 white<br>59 black +10%<br>FMS Track<br>23' x 10 tracks per bundle<br>bundle = 230'  | \$7.00/ft.   | •      |  | <b>52009-25</b> Ball Bearing Carrier for motorization   | \$1.84 ea. 16<br>\$1.51 ea.<br>/box of 250    |
| •      |          | <b>1045RSW-5X</b><br>1 3/4" Routed Wood Pole, 10'  | \$61.63/ft.  | •      | 5 00 00 00 00 00 00 00 00 00 00 00 00 00 | <b>52508-25</b> Overlap Right<br><b>52509-25</b> Underlap Left<br><b>59</b> black +10%<br>Belt Master Carrier | \$15.51 ea. 5<br>\$12.95 ea.<br>/box of 100   |
| •      | H"       | <b>1145MOD-5X</b><br>1 3/4" London Modern End Cap<br>H: 2" P: 1"   | See all London<br>finial options<br>and pricing on<br>page 88. | •      | 11/2"4                                   | 52508-25A Overlap Right<br>52509-25A Underlap Left<br>59A black +10%<br>Belt Master Carrier with snaps        | \$18.39 ea. 16 \$15.33 ea. /box of 100        |
| •      | H" P"    | <b>3045END-XX</b><br>1 3/4" Glasgow End Cap Finial<br>H: 2" P: 1 1/8"  | See all London<br>finial options<br>and pricing on<br>page 88. | •      |  | 52410-25 Butt Right<br>52409-25 Butt Left<br>59 black +10%<br>Butt Master Carrier with                        | \$21.38 ea. 16 \$17.80 ea. /box of 50         |
| •      |          | <b>3906-25 59</b> black +10% Track Connector & key 3904-00   | \$20.37 ea.  |        | E  | snaps<br>2552-25  |   |
| •      | T 2 1/2" | 3280-25<br>59 black +10%<br>3" Single Wall Bracket<br>heavy duty   | \$14.58 ea. 16 \$12.15 ea. /box of 20                          |        | 50 . 0 0 . 0                             | 6" Extension Arm for master<br>Use w/ two one-way draw  | \$14.42 ea. 16<br>\$12.03 ea.<br>/box of 50   |
| •      | T 2 1/2" | projection 2 1/2"  3281-25 59 black +10% 6" Double Wall Bracket  | \$20.90 ea. 🎬<br>\$17.41 ea.<br>/box of 15                     | •      | 8  | 52903-25<br>59 black +10%<br>Forest Shuttle Motor Pulley<br>Connects motor to track                           | \$74.45 ea.<br>1/box                          |
|        | 2 1 a    | heavy duty<br>projection 1 1/2", 5 1/2"  | 75000 01 13  | •      |  | MTDR-EP-DR-AC Rollease Motor Pulley Connects motor to track   | \$74.45 ea.<br>1/box                          |
| •      |          | <b>32801-25 59</b> black +10%  Wall Bracket Cover  use with 3280 & 3281  | \$3.76 ea. 1997 \$3.13 ea. 1997 /box of 50                     | •      |  | <b>52910-25</b><br><b>59</b> black +10%   | \$42.80 ea.<br>1/box                          |
| •      | 85.      | 2114-25 60% fullness 2 5/8" OC 2111-25 80% fullness 2 3/8" OC  | \$1.47 ea. 🎬<br>\$1.23 ea.                                     |        |  | Return Pulley   |   |
|        |          | 2112-25 100% fullness 2 1/8" OC<br>2115-25 120% fullness 1 7/8" OC<br>59 black +10%<br>Two-Piece Connected Snap Carrier<br>w/ Square Base, use 4 1/4" snap tape. | /roll of 500   |        | taanaanaanaanaan                         | <b>9012-25</b><br>Transport Belt<br>Kevlar reinforced   | \$14.02/ft. 🈭<br>\$11.66/ft.<br>/roll 328 ft. |
| •      |          | 52008-25<br>59 black +10%<br>Slim Line Klick Carrier<br>Draperies hang to conceal track  | \$1.31 ea. \$1.08 ea. /box of 250                              | •      |  | <b>52512-25</b> white<br><b>59</b> black +10%<br>Transport Belt Connector                                     | \$14.51 ea. 169<br>\$12.12 ea.<br>/box of 50  |

BREAK PACK PRICING 🕆 - Prices with this designation indicate a 20% up charge for broken pack quantities.







# **APPENDIX**

In this section you will find Forest terms & conditions, ordering instructions, warranty information, return instructions, care instructions, ripplefold carrier counts, and many marketing and technical support options.

THE
WORLD
BEHIND
YOUR
DRAPERIES

# PPENDIX

# **TERMS** & CONDITIONS

Applicant, to induce Forest Drapery Hardware (FDH) to consider providing goods on credit to Applicant, hereby agrees for itself, its successors, and permitted assigns, that the following terms and conditions shall apply to all sales of goods (the "Goods") by FDH to applicant.

- 1. Applicant is applying for credit for business purposes. Applicant authorizes all financial institutions and business entities of which FDH may from time to time make inquiry to provide FDH such financial information, as FDH deems necessary to make credit decisions. FDH has no obligation to extend credit to Applicant and may in its sole discretion suspend, terminate or reduce the limits of any extensions of credit at any time and withhold shipments of Goods ordered, or require cash in advance, in the event FDH, in its sole discretion, finds Applicant's financial condition to be unsatisfactory.
- 2. FDH will provide to Applicant an itemized invoice for each sale. If Applicant does not give written notice to FDH within fifteen (15) calendar days from the date of such invoice of any objection to the Goods listed, the receipt thereof, that such purchase was unauthorized or any other objection, all such objections shall be deemed waived. Applicant waives any and all right to set off claims, which it may assert against FDH, and/or to withhold payment to FDH based on a claim that FDH is indebted to Applicant. No claim asserted by Applicant against FDH shall relieve Applicant of its obligation to make timely payments to FDH.
- 3. Except as otherwise set forth in a FDH Invoice, payment is due by the 30th day following the date of the invoice. Payments become past due after the 30th day. Applicant agrees that all amounts in past due shall bear interest at 1.5% per month pre- and post-judgement until paid and agrees to pay FDH, in addition to the amount due, attorneys' fees of fifteen percent (15%) of the amount due, or the maximum amount allowed by law, whichever is greater, in the event the account is placed in collections with an attorney, or any other means of collection, and also to pay any and all attorneys' fees and costs associated with post-judgement collection preparation and recording fees. Applicant agrees that all payments shall be applied to Applicant's account as designated in writing and if not designated in writing then FDH shall apply said payments to the most outstanding invoices. This Agreement shall be deemed fully executed and performed in Bartow County, Georgia, and will be governed and construed in accordance with the laws of Georgia. Applicant agrees to examine all invoices and statements promptly upon receipt and to notify FDH immediately at any failure of delivery, shortage, discrepancy or error and further agrees that such invoice or statement shall be presumed correct unless Applicant shall notify FDH in writing of such failure of delivery, shortage, discrepancy or error within thirty (30) calendar days of Applicant's receipt of such invoice or statement. Use of materials by Applicant shall constitute a waiver of any error in shipment or defect in materials, which might have been determined by a prompt and diligent inspection thereof.
- 4. Any waiver or non-enforcement by FDH of a breach, default or term under this Agreement shall not be deemed a waiver of any subsequent breach or default of enforcement of such term and FDH shall only be deemed to have given as much in writing executed by FDH providing for such waiver. If any provision of this Agreement is waived by FDH or is held to be invalid or unenforceable, all other provisions shall nevertheless continue in full force and effect as if such provision were not contained herein.
- 5. This Agreement contains the entire agreement and understanding between FDH and Applicant with respect to the sale of Goods by FDH to Applicant (other than payment terms and delivery dates to be set forth in FDH invoices), supersedes all prior agreements, commitments, representations and discussions between FDH and Applicant and is not assignable by Applicant without the prior written consent of FDH. No modifications, amendments of or additions to this agreement will be binding on FDH unless such modification, amendment or addition is in writing executed by FDH. Without limitation of the forgoing, the terms hereof shall not be modified, amended or added to by the terms of any purchase order or similar document submitted by Applicant to FDH. The terms here of shall be altered or interpreted by reference to any course of dealing between FDH and Applicant of industry practice. Any action by Applicant instituted against FDH arising from Goods sold must be commenced within one (1) year from date of delivery of the subject of Goods.
- 6. Applicant shall have seven (7) calendar days from the date of delivery to reject Goods as nonconforming. Such rejection must be in writing received by FDH within such seven (7) calendar days, and specify the Goods rejected and the specific nonconformity asserted and the subject Goods must be received by FDH within tem (10) calendar days from the delivery date of Goods. All Goods not so rejected shall conclusively be deemed to have been accepted. In order to effect such rejection, the Goods returned must be accompanied by a copy of the original invoice or other proof of purchase by Applicant. No charges or expenses incident to any claims will be allowed unless approved by an authorized representative of FDH. Goods shall not be returned to FDH without FDH permission and such returns will only be accepted when return authorization numbers, given by FDH, is mentioned on the Goods and bill of lading. Physical acceptance by FDH of Goods returned may in no way be deemed agreement by FDH of any claim by Applicant of nonconformity.
- 7. FDH shall have a reasonable time after receipt of proper notice of rejection of nonconformity Goods of revocation of acceptance of nonconformity Goods to repair or replace the Goods or refund the purchase price, with the remedy to be selected by FDH in its sole discretion. If Applicant otherwise has an outstanding balance, the refund shall be in the form of a credit to Applicant's account.
- 8. Applicant is responsible for determining the Goods it chooses to purchase and for what purposes those Goods will be used and Applicant will not be relying on the skill or judgment of FDH to select or furnish Goods suitable for any particular purpose. FDH MAKES NO REPRESENTATIONS OR WARRANTIES, EXPRESS OR IMPLIED, INCLUDING BUT NOT LIMITED TO WARRANTIES OF FITNESS OR SUITABILITY FOR ANY PURPOSE, AND/OR THE MERCHANTABILITY OF ANY GOODS. Applicant agrees that its sole and exclusive remedy against FDH for defective or nonconforming Goods shall be repair or replacement of such Goods, or refund of purchase price, with the remedy to be selected by FDH at its sole discretion. Applicant hereby waives all other remedies, and in no event shall FDH be liable for any negligence or general, incidental, special, consequent or other damages suffered by Applicant or any other party for lost profit, sales, labor, injury to person or property or any other loss. FDH may deliver certain third-party manufacturer warranties to Applicant, but FDH shall have no liability under such warranties.
- 9. The undersigned unconditionally personally guarantees the timely payment of all amounts due from Applicant to FDH and agrees to be jointly and severally liable with the Applicant to FDH for any debt owed by the Applicant, The undersigned agrees to pay reasonable attorneys' fees equal to 15% of the outstanding principal and interest owed by the Applicant in the event that the Applicant's account is placed in collections with an attorney or any other means of collection. This personal guarantee may only be revoked in writing sent by certified mail to FDH. Said revocation shall not be effective as to any balance owed prior to receipt of said revocation. The undersigned hereby expressly waives notice of acceptance of this instrument, notice of any default, non-payment, partial payment, presentment, protest, demand and any and all other notices whatsoever.

**FOREST** 

# **APPENDIX**

T&C | **ordering information** | **returns, warranty & care** | carrier counts | product support | sales aids

## **ORDERING INFORMATION**



### **OPEN AN ACCOUNT**

Forest sells to the trade only. If you are a member of the trade and want to open an account, consider that volume of purchases from Forest will determine your discount structure. Using a local distributor may save you shipping time and provide better pricing. See below to find a distributor in your area. If you would like to open an account with Forest, scan this code to go to the new customer forms on the Forest website. forestdh.com/new-customer-forms.



### FIND A DISTRIBUTOR

Buying from a local distributor may save you shipping time and provide better pricing. Need to find a distributor of Forest products? If so, scan this code to find a distributor in your area. forestdh.com/find-a-distributor

### TO GET A QUOTE OR TO PLACE AN ORDER

We only accept orders in writing, not by phone. Please e-mail your customer service representative or customerservice@forestdh.com with your order information.

### **OUESTIONS ON AN ORDER**

E-mail or call with your sales order number and we will be happy to help! Our office is open M-F, 8:30 am - 5:30 pm Eastern Time. P: 678-721-0004

E: sales@forestdh.com

# **RETURNS, WARRANTY & CARE**

### FREIGHT/SHIPPING

Orders will be shipped via the most economical way. Freight charges will be added to invoice. The Forest Drapery Hardware Freight Policy is available online at forestdh.com/new-customer-forms.

### **RETURNS**

All returns must be approved prior to returning by requesting an RGA authorization number. A 25% restocking fee will be applied. No returns accepted after 30 days of receipt of order or on custom orders.

### **PAYMENT**

We accept Visa, Mastercard, American Express & Discover Card. Our invoice price is for check payment. We reserve the right to add a convenience fee for credit card payments. Credit is available upon submittal and approval of a credit application.

### SHORTAGES/DAMAGES

Immediately upon receipt, your order should be inspected for shortages, damages, and to insure that there is no concealed damage from shipping. Claims on damages or shortages must be made within 3 days. Please note on the Bill of Lading if there is any possibility of damage. If your driver requires a digital signature, please request an EXCEPTION NUMBER from the driver before signing. Black marks, holes, open ends, over-boxing, re-taping, torn boxes etc., constitutes damage or possible shortage. No concealed damage claims will be filed as they are automatically denied by all carriers. You will be responsible for damaged freight not properly noted on delivery receipt. Our policy is that we replace damaged products per the original order and ship via the original carrier. If your order is damaged in shipping, carriers require that ALL packing materials be kept in order for a representative to inspect the goods. You will be billed for any replacement cost if a freight claim is denied. Replacements for undelivered goods will be sent after freight company has had a reasonable time to deliver order.

### WARRANTY

Forest Drapery Tracks are warranted for 10 years. Forest Motors are warranted for 10 years with the exception of the Forest Lithium Battery Tubular Motor for RBS which is warranted for 1 year. Forest Roller Shades are warranted for 1 year. Warranties do not apply to wear resulting from normal usage, damage from mishandling, alterations from original state, abuse, or exposure due to climate conditions over which we have no control. The Tavira collection is the only category warranted for outdoor use, 1 year. Forest Drapery Hardware does not cover the shipping costs for the return or replacement of warranty items.

### CARE

Products can be cleaned with a damp cloth. Do not use any type of cleaner or solvent.



# **RIPPLEFOLD** CARRIER COUNTS

### FOR OVERLAP MASTERS

| No.<br>of Full<br>Spaces<br>Required | Fabric<br>Width<br>Hemmed | Panel<br>Coverage<br>120%<br>Fullness | Panel<br>Coverage<br>100%<br>Fullness | Panel<br>Coverage<br>80%<br>Fullness | Panel<br>Coverage<br>60%<br>Fullness | * No. of Carriers |
|--------------------------------------|---------------------------|---------------------------------------|---------------------------------------|--------------------------------------|--------------------------------------|-------------------|
|                                      | 0.5 4 /0                  |                                       | 10.15                                 |                                      |                                      |                   |
| 7                                    | 35 1/2                    | 11-14                                 | 12-16                                 | 14-17                                | 14-19                                | 8                 |
| 9                                    | 44                        | 15-18                                 | 17-20                                 | 18-22                                | 20-24                                | 10                |
| 11                                   | 52 1/2                    | 19-21                                 | 21-24                                 | 23-27                                | 25-30                                | 12                |
| 13                                   | 61                        | 22-25                                 | 25-28                                 | 28-32                                | 31-35                                | 14                |
| 15                                   | 69 1/2                    | 26-29                                 | 29-32                                 | 33-36                                | 36-40                                | 16                |
| 17                                   | 78                        | 30-33                                 | 33-37                                 | 37-41                                | 41-45                                | 18                |
| 19                                   | 86 1/2                    | 34-36                                 | 38-41                                 | 42-46                                | 46-51                                | 20                |
| 21                                   | 95                        | 37-40                                 | 42-45                                 | 47-51                                | 52-56                                | 22                |
| 23                                   | 103 1/2                   | 41-44                                 | 46-50                                 | 52-55                                | 57-61                                | 24                |
| 25                                   | 112                       | 45-48                                 | 51-54                                 | 56-60                                | 62-66                                | 26                |
| 27                                   | 120 1/2                   | 49-51                                 | 55-58                                 | 61-65                                | 67-72                                | 28                |
| 29                                   | 129                       | 52-55                                 | 59-62                                 | 66-70                                | 73-77                                | 30                |
| 31                                   | 137 1/2                   | 56-59                                 | 63-66                                 | 71-74                                | 78-82                                | 32                |
| 33                                   | 146                       | 60-63                                 | 67-71                                 | 75-79                                | 83-87                                | 34                |
| 35                                   | 154 1/2                   | 64-66                                 | 72-75                                 | 80-84                                | 88-93                                | 36                |
| 37                                   | 163                       | 67-70                                 | 76-79                                 | 85-89                                | 94-98                                | 38                |
| 39                                   | 171 1/2                   | 71-74                                 | 80-84                                 | 90-93                                | 99-103                               | 40                |
| 41                                   | 180                       | 75-78                                 | 85-88                                 | 94-98                                | 104-108                              | 42                |
| 43                                   | 188 1/2                   | 79-81                                 | 89-92                                 | 99-103                               | 109-114                              | 44                |
| 45                                   | 197                       | 82-85                                 | 93-96                                 | 104-108                              | 115-119                              | 46                |
| 47                                   | 205 1/2                   | 86-89                                 | 97-101                                | 109-112                              | 120-124                              | 48                |
| 49                                   | 214                       | 90-93                                 | 102-105                               | 113-117                              | 125-129                              | 50                |
| 51                                   | 222 1/2                   | 94-96                                 | 106-109                               | 118-122                              | 130-135                              | 52                |
| 53                                   | 231                       | 97-100                                | 110-113                               | 123-127                              | 136-140                              | 54                |
| 55                                   | 239 1/2                   | 101-104                               | 114-118                               | 128-131                              | 141-145                              | 56                |

| No.<br>of Full<br>Spaces<br>Required | Fabric<br>Width<br>Hemmed | Panel<br>Coverage<br>120%<br>Fullness | Panel<br>Coverage<br>100%<br>Fullness | Panel<br>Coverage<br>80%<br>Fullness | Panel<br>Coverage<br>60%<br>Fullness | *<br>No.<br>of<br>Carriers |
|--------------------------------------|---------------------------|---------------------------------------|---------------------------------------|--------------------------------------|--------------------------------------|----------------------------|
| 57                                   | 248                       | 105-108                               | 119-122                               | 132-136                              | 146-150                              | 58                         |
| 59                                   | 256 1/2                   | 109-111                               | 123-126                               | 137-141                              | 151-156                              | 60                         |
| 61                                   | 265                       | 112-115                               | 127-130                               | 142-146                              | 157-161                              | 62                         |
| 63                                   | 273 1/2                   | 116-119                               | 131-136                               | 147-150                              | 162-166                              | 64                         |
| 65                                   | 282                       | 120-123                               | 137-139                               | 151-155                              | 167-171                              | 66                         |
| 67                                   | 290 1/2                   | 124-126                               | 140-143                               | 156-160                              | 172-176                              | 68                         |
| 69                                   | 299                       | 127-130                               | 144-147                               | 161-165                              | 177-182                              | 70                         |
| 71                                   | 307 1/2                   | 131-134                               | 148-152                               | 166-169                              | 183-187                              | 72                         |
| 73                                   | 316                       | 135-138                               | 153-156                               | 170-174                              | 188-192                              | 74                         |
| 75                                   | 324 1/2                   | 139-141                               | 157-160                               | 175-179                              |                                      | 76                         |
| 77                                   | 333                       | 142-145                               | 161-164                               | 180-184                              |                                      | 78                         |
| 79                                   | 341 1/2                   | 146-149                               | 165-168                               | 185-188                              |                                      | 80                         |
| 81                                   | 350                       | 150-153                               | 169-173                               | 189-193                              |                                      | 82                         |
| 83                                   | 358 1/2                   | 154-156                               | 174-177                               |                                      |                                      | 84                         |
| 85                                   | 367                       | 157-160                               | 178-181                               |                                      |                                      | 86                         |
| 87                                   | 375 1/2                   | 161-164                               | 182-186                               |                                      |                                      | 88                         |
| 89                                   | 384                       | 165-168                               | 187-190                               |                                      |                                      | 90                         |
| 91                                   | 392 1/2                   | 169-171                               |                                       |                                      |                                      | 92                         |
| 93                                   | 401                       | 172-175                               |                                       |                                      |                                      | 94                         |
| 95                                   | 409 1/2                   | 176-179                               |                                       |                                      |                                      | 96                         |
| 97                                   | 418                       | 180-183                               |                                       |                                      |                                      | 98                         |
| 99                                   | 426 1/2                   | 184-186                               |                                       |                                      |                                      | 100                        |
| 101                                  | 435                       | 187-190                               |                                       |                                      |                                      | 102                        |

 $<sup>\</sup>ensuremath{^{*}}$  Includes one carrier (button position only) for attachment to master.

# RIPPLEFOLD CARRIER COUNTS

FOR BUTT MASTERS


| No.<br>of Full<br>Spaces<br>Required | Fabric<br>Width<br>Hemmed | Panel<br>Coverage<br>120%<br>Fullness | Panel<br>Coverage<br>100%<br>Fullness | Panel<br>Coverage<br>80%<br>Fullness | Panel<br>Coverage<br>60%<br>Fullness | *<br>No.<br>of<br>Carriers |
|--------------------------------------|---------------------------|---------------------------------------|---------------------------------------|--------------------------------------|--------------------------------------|----------------------------|
| 7                                    | 34                        | 13-13                                 | 13-14                                 | 13-16                                | 16-18                                | 8                          |
| 9                                    | 42 1/2                    | 14-16                                 | 15-19                                 | 17-21                                | 19-23                                | 10                         |
| 11                                   | 51                        |                                       |                                       | 22-26                                | 24-28                                | 12                         |
|                                      |                           | 17-20                                 | 20-23                                 |                                      |                                      |                            |
| 13                                   | 59 1/2                    | 21-24                                 | 24-27                                 | 27-30                                | 29-34                                | 14                         |
| 15                                   | 68                        | 25-28                                 | 28-31                                 | 31-35                                | 35-39                                | 16                         |
| 17                                   | 76 1/2                    | 29-31                                 | 32-36                                 | 36-40                                | 40-44                                | 18                         |
| 19                                   | 85                        | 32-35                                 | 37-40                                 | 41-45                                | 45-49                                | 20                         |
| 21                                   | 93 1/2                    | 36-39                                 | 41-44                                 | 46-49                                | 50-55                                | 22                         |
| 23                                   | 102                       | 40-43                                 | 45-48                                 | 50-54                                | 56-60                                | 24                         |
| 25                                   | 110 1/2                   | 44-46                                 | 49-53                                 | 55-59                                | 61-65                                | 26                         |
| 27                                   | 119                       | 47-50                                 | 54-57                                 | 60-64                                | 66-70                                | 28                         |
| 29                                   | 127 1/2                   | 51-54                                 | 58-61                                 | 65-68                                | 71-76                                | 30                         |
| 31                                   | 136                       | 55-58                                 | 62-65                                 | 69-73                                | 77-81                                | 32                         |
| 33                                   | 144 1/2                   | 59-61                                 | 66-70                                 | 74-78                                | 82-86                                | 34                         |
| 35                                   | 153                       | 62-65                                 | 71-74                                 | 79-83                                | 87-91                                | 36                         |
| 37                                   | 161 1/2                   | 66-69                                 | 75-78                                 | 84-87                                | 92-97                                | 38                         |
| 39                                   | 170                       | 70-73                                 | 79-82                                 | 88-92                                | 98-102                               | 40                         |
| 41                                   | 178 1/2                   | 74-76                                 | 83-87                                 | 93-97                                | 103-107                              | 42                         |
| 43                                   | 187                       | 77-80                                 | 88-91                                 | 98-102                               | 108-112                              | 44                         |
| 45                                   | 195                       | 81-84                                 | 92-95                                 | 103-106                              | 113-118                              | 46                         |
| 47                                   | 204                       | 85-88                                 | 96-99                                 | 107-111                              | 119-123                              | 48                         |
| 49                                   | 212 1/2                   | 89-91                                 | 100-104                               | 112-116                              | 124-128                              | 50                         |
| 51                                   | 221                       | 92-95                                 | 105-108                               | 117-121                              | 129-133                              | 52                         |
| 53                                   | 229 1/2                   | 96-99                                 | 109-112                               | 122-125                              | 134-139                              | 54                         |
| 55                                   | 238                       | 100-103                               | 113-116                               | 126-130                              | 140-144                              | 56                         |

| No.               | Fabric          | Panel            | Panel            | Panel           | Panel           | *         |
|-------------------|-----------------|------------------|------------------|-----------------|-----------------|-----------|
| of Full<br>Spaces | Width<br>Hemmed | Coverage<br>120% | Coverage<br>100% | Coverage<br>80% | Coverage<br>60% | No.<br>of |
| Required          | Hemmed          | Fullness         | Fullness         | Fullness        | Fullness        | Carriers  |
|                   |                 |                  |                  |                 |                 |           |
| 57                | 246 1/2         | 104-106          | 117-121          | 131-135         | 145-149         | 58        |
| 59                | 255             | 107-110          | 122-125          | 136-140         | 150-154         | 60        |
| 61                | 263 1/2         | 111-114          | 126-129          | 141-144         | 155-160         | 62        |
| 63                | 272             | 115-118          | 130-133          | 145-149         | 161-165         | 64        |
| 65                | 280 1/2         | 119-121          | 134-138          | 150-154         | 166-170         | 66        |
| 67                | 289             | 122-125          | 139-142          | 155-159         | 171-175         | 68        |
| 69                | 297 1/2         | 126-129          | 143-146          | 160-163         | 176-181         | 70        |
| 71                | 306             | 130-133          | 147-150          | 164-168         | 182-186         | 72        |
| 73                | 314 1/2         | 134-136          | 151-155          | 169-173         | 187-191         | 74        |
| 75                | 323             | 137-140          | 156-159          | 174-178         | 192-196         | 76        |
| 77                | 331 1/2         | 141-144          | 160-163          | 179-182         |                 | 78        |
| 79                | 340             | 145-148          | 164-167          | 183-187         |                 | 80        |
| 81                | 348 1/2         | 149-151          | 168-172          | 188-192         |                 | 82        |
| 83                | 357             | 152-155          | 173-176          | 193-197         |                 | 84        |
| 85                | 365 1/2         | 156-159          | 177-180          |                 |                 | 86        |
| 87                | 374             | 160-163          | 181-184          |                 |                 | 88        |
| 89                | 382 1/2         | 164-166          | 185-189          |                 |                 | 90        |
| 91                | 391             | 167-170          | 190-193          |                 |                 | 92        |
| 93                | 399 1/2         | 171-174          |                  |                 |                 | 94        |
| 95                | 408             | 175-178          |                  |                 |                 | 96        |
| 97                | 416 1/2         | 179-181          |                  |                 |                 | 98        |
| 99                | 425             | 182-185          |                  |                 |                 | 100       |
| 101               | 433 1/2         | 186-189          |                  |                 |                 | 102       |
| 103               | 442             | 190-193          |                  |                 |                 | 104       |

 $<sup>\</sup>ensuremath{^{*}}$  Includes one carrier (button position only) for attachment to master.

# **APPENDIX**

# **PRODUCT SUPPORT**



### **PRODUCT CATALOGS**





### FOREST WEBSITE - FORESTDH.COM





# FOREST You TO CHANNEL





### PRODUCT TRAINING

Forest sales managers will train you and your customers at your facility or ours. Call today to schedule a group presentation, lunch & learn, or an open house – 678-721-0004.



### **CHILD SAFETY**

All Forest custom assembled products containing cords meet ANSI/WCMA A100.1-2018 child safety standards and include a tension device and a warning label like the one to the left.

# **APPENDIX**

T&C | ORDERING INFORMATION | RETURNS, WARRANTY & CARE | CARRIER COUNTS | PRODUCT SUPPORT | SALES TOOLS

# **SALES** TOOLS



### WALL DISPLAY



### TABLE TOP DISPLAY

Show off the brilliant finishes and quality craftsmanship of Forest hardware in your showroom......\$250.00 ea.



### FINISH SELECTOR CLUTCH CASE



### SAMPLES CARRY BAG



### ROLLER SHADE FABRIC SWATCH CARD



### **FOREST DRAPERY HARDWARE**

2500 Donn Drive Cartersville, GA 30120 United States T 678-721-0004 E sales@forestdh.com W www.forestdh.com

For a distributor in your area go to www.forestdh.com or call 678-721-0004.

